MainPower NZ

drop-down to change

Explanatory documentation: Link

Summary database: Link

Performance Accessibility Tool: Link drop-down to change

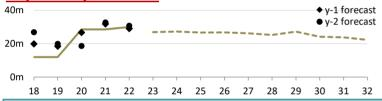
Summary statistics 2022 5 year 3 year Rank CAGR value trend Regulatory asset base \$282m +2.1% 13 Regulatory profit \$17.1m -0.9% 19 6.63% Return on investment -0.9% 29 \$51.6m Line charge revenue -6.3% 12 \$0.3m Other income +41.3% 16 43,131 +2.9% 11 **Customer connections** Energy delivered 624 GWh +1.5% 13 Peak demand 124 MW +1.8% 14 588 MVA 12 Network capacity +1.7% Capital expenditure \$30.0m +35.9% 9 Operating expenditure \$21.4m +4.9% 10 Capital contributions \$5.5m +6.5% 9 Related party transactions \$0.0m -100.0% 28 Line length 5,170km +1.0% 9 Outages - SAIDI +17.9% 7 382 minutes Outages - SAIFI 2.48 faults 11 +15.3%

Capital expenditure

3 year ratios

Total capex /

asset base



Total capex /

connections

					•	
	10.5%	Rank: 7	\$692	Rank: 11	1.86	Rank: 19
Capex by expenditure category			Average (2020–2022)	5 year trend	% of capex	
Asset replacement & renewal				\$10.5m		36.0%
Consumer connection				\$7.1m		24.6%
System growth				\$4.6m		15.7%
Non-network assets				\$4.3m		14.9%
Reliability, safety & environment			\$2.5m		8.7%	
Asset relocations			\$0.0m	\	0.1%	
Total capital expenditure				\$29.0m		100.0%

\$0.0m

Line charge revenues

Prop	oortion o		Charges per unit	Rank
Average daily charge	51.39	6 168	.3¢/ICP	4
Delivery (kWh)	48.79	6 4.0)¢/kWh	21
Peak based	0.09	6	N/A	24
2019				
2022				
■ Fixed ■ □)eliverv	■ Peak	Ot	her

Network ratios

Load factor: 61%
Loss ratio: 5.8%
Interruption rate: 28.1/100

Company details

PQ Regulated?

CEO: Ownership:

Head Office:

Andy Lester

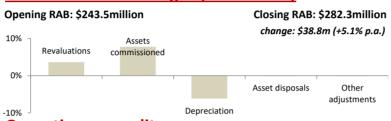
MainPower Trust

172 Fernside Road; Rangiora

03 311 8300 Phone number:

www.mainpower.co.nz Website:

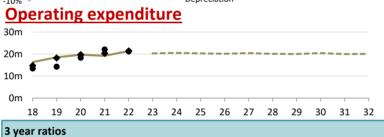
Annualised RAB changes (2020-2022)



Network opex /

metre of line

Related party transactions



Non-network opex /

connections

	\$1.15	Rank: 28	\$339	Rank: 9	\$165	Rank: 9
	Opex by excategory	penditure		Average (2020–2022)	5 year trend	% of opex
System operations & network support			\$8.9m		44.3%	
	Business su	pport		\$5.3m		26.3%
	Routine & c	orrective main	tenance	\$3.7m		18.4%
	Service interruptions & emergencies			\$1.3m		6.7%
	Vegetation management			\$0.6m		3.2%
	Asset replacement & renewal			\$0.2m		1.0%
Total operating expenditure				\$20.1m		100.0%

Lines and cables

Estimated state					
of the assets	Oistribution & LV O/H lines	Distribution & LV U/G cables	Subtransmission lines and cables	Poles	
Quantity	3,711km	1,106km	391km	57,316	
RAB Value	\$70.1m	\$57.6m	\$20.6m	*	
Average grade	4.39	4.68	4.47	3.32	
Grade 1 / 2	0.0% / 0.5%	0.0% / 0.0%	0.0% / 0.4%	1.1% / 23.2%	
Unknown grade	0.0%	0.5%	0.0%	0.0%	
Average age	33 years	19 years	30 years	30 years	
Over generic age	75km (2.0%)	36km (3.3%)	7km (1.9%)	10,391 (18.1%)	
Unknown age	0.1%	0.5%	0.0%	0.0%	
5yr replacement req (e	st) 0.2%	0.0%	0.2%	12.7%	
5yr planned replaceme	nt 0.2%	0.0%	0.4%	5.0%	
Forecast repex (ave)	\$7.3m +14%	\$0.7m +184%	\$0.2m +21%	*	
Repex series		~·········		*	

^{*} RAB and expenditure on poles is included within Distribution and LV lines

Switchgear and transformers

	Distribution ransformers	Distribution switchgear	Zone-substation transformers	Zone-substation switchgear
Quantity	8,429	10,395	28	173
RAB Value	\$41.9m	\$13.7m	<\$	33.2m>
Average grade	3.62	4.18	3.78	3.36
Grade 1 / 2	0.0% / 19.9%	0.6% / 3.1%	0.0% / 15.0%	1.2% / 16.5%
Unknown grade	0.0%	19.2%	0.0%	0.0%
Average age	25 years	26 years	26 years	22 years
Over generic age	1,481 (17.6%)	3,087 (29.7%)	10 (34.3%)	42 (24.0%)
Unknown age	0.0%	0.0%	0.0%	0.0%
5yr replacement req (est)	10.0%	2.2%	7.5%	9.5%
5yr planned replacement	5.0%	3.7%	0.0%	2.2%
Forecast repex (ave)	\$1.5m +20%	\$0.3m -81%	\$0.2	2m -51%
Ang Repex series	········	<u></u>	_/.	*



Related party transactions

Reliability

Total capex /

depreciation

iteliability					
	Unplanned	Planned	Trend		
nterruptions	871	582	1		
SAIDI	255.4	126.4	1		
SAIFI	1.93	0.55	1		
CAIDI	132.2	230.2	1		

0.0%

SAIFI causes		
Obstruction		
Planned		
Weather & external		
Equipment & human		
Unknown		

\$0.0m

0.0%

Total opex /