

ISSN 1178–2560 Decision Series Project no. 11.04/14924

Public version

Second Draft Determination

Note: This is a Draft Determination issued for the purpose of advancing the Commerce Commission's decision on this matter. The conclusions reached in this Draft Determination are preliminary and take into account only the information provided to the Commission to date.

Cavalier Wool Holdings Limited and New Zealand Wool Services International Limited

The Commission: Dr Mark Berry

Sue Begg

Dr Stephen Gale

Anna Rawlings

Summary of application: Cavalier Wool Holdings Limited (Cavalier) seeks authorisation for

Cavalier (or an interconnected body corporate) to acquire control over New Zealand Wool Services International Limited's (NZWSI) wool scouring business and assets (whether by way of acquiring shares in the wool scouring subsidiaries, or assets, or

both).

Draft Determination: The Commerce Commission's preliminary view is that, on the

basis of the information provided to date, it is not satisfied that the Acquisition will not have, or would not be likely to have, the

effect of substantially lessening competition in a market. However, the Commission is satisfied that the Acquisition will result, or will be likely to result in such a benefit to the public that it should be permitted. Therefore, the Commerce

Commission's preliminary view is that it would be likely to grant authorisation for the Acquisition pursuant to section 67(3)(b) of

the Commerce Act 1986.

Date of Draft Determination:

1 October 2015

Confidential material in this report has been removed. Its location in the document is denoted by [].

CONTENTS

THE APPLICATION PRELIMINARY DETERMINATION IN THIS SECOND DRAFT DETERMINATION	6
PRELIMINARY DETERMINATION IN THIS SECOND DRAFT DETERMINATION	
NOMENCLATURE	
CONSIDERATION FOR THE ACQUISITION	
WHAT WE HAVE BEEN ASKED TO AUTHORISE	
RATIONALISATION OF WOOL SCOURING PLANTS	
HOW THE ACQUISITION MIGHT AFFECT COMPETITION	
ANALYSING THE COMPETITION EFFECTS OF A MERGER	
When a lessening of competition is substantial	
When a SLC is likely	
ANALYSING THE BENEFITS AND DETRIMENTS OF A MERGER	
COMMISSION PROCEDURES	
CONFIDENTIALITY	
PARTIES	
THE ACQUIRER – CAVALIER	
THE TARGET – NZWSI (WOOL SCOURING BUSINESSES)	13
OTHER RELEVANT PARTIES	
GODFREY HIRST	13
WOOL MERCHANTS	13
BEEF + LAMB NEW ZEALAND	14
INDUSTRY BACKGROUND	14
REDUCTION IN THE TOTAL WOOL CLIP AND VOLUMES OF SCOURED WOOL	
Decrease in the total wool clip since Decision 725	
Decrease in the volumes of wool scoured since Decision 725	
PREVIOUS DECISIONS, THE HIGH COURT JUDGMENT, AND NZWSI'S SUBSEQUENT SALE	
DOES CAVALIER BREMWORTH HAVE A SUBSTANTIAL DEGREE OF INFLUENCE OVER CAVALI	ER?17
MARKET DEFINITION	
WOOL SCOURING	19
WOOL SCOURING	19 20
WOOL SCOURING	19 20 22
WOOL SCOURING	19 20 22
WOOL SCOURING	19 20 22 23
MARKET DEFINITION	19202323
MARKET DEFINITION	19202323
MARKET DEFINITION WOOL SCOURING WOOL GREASE WOOL AND SYNTHETIC CARPETS THE RELEVANT MARKETS WITH THE ACQUISITION WITHOUT THE ACQUISITION POTENTIAL SCOURING PLANT CLOSURES The Commission's view	1920232324
MARKET DEFINITION WOOL SCOURING. WOOL GREASE WOOL AND SYNTHETIC CARPETS. THE RELEVANT MARKETS. WITH THE ACQUISITION WITHOUT THE ACQUISITION POTENTIAL SCOURING PLANT CLOSURES. The Commission's view COMPETITION ANALYSIS	1920232424
MARKET DEFINITION WOOL SCOURING WOOL GREASE WOOL AND SYNTHETIC CARPETS THE RELEVANT MARKETS WITH THE ACQUISITION WITHOUT THE ACQUISITION POTENTIAL SCOURING PLANT CLOSURES The Commission's view COMPETITION ANALYSIS WOOL SCOURING MARKETS	1920232324242525
MARKET DEFINITION	19232425252626
MARKET DEFINITION WOOL SCOURING WOOL GREASE WOOL AND SYNTHETIC CARPETS THE RELEVANT MARKETS WITH THE ACQUISITION WITHOUT THE ACQUISITION POTENTIAL SCOURING PLANT CLOSURES The Commission's view COMPETITION ANALYSIS WOOL SCOURING MARKETS	1923242526 .INT? 26
MARKET DEFINITION WOOL SCOURING WOOL GREASE WOOL AND SYNTHETIC CARPETS THE RELEVANT MARKETS WITH THE ACQUISITION WITHOUT THE ACQUISITION POTENTIAL SCOURING PLANT CLOSURES The Commission's view COMPETITION ANALYSIS WOOL SCOURING MARKETS EXISTING COMPETITION – DOES NZWSI CURRENTLY PROVIDE A COMPETITIVE CONSTRA The parties' views	1923242526262626
MARKET DEFINITION WOOL SCOURING. WOOL GREASE WOOL AND SYNTHETIC CARPETS. THE RELEVANT MARKETS. WITH THE ACQUISITION WITHOUT THE ACQUISITION POTENTIAL SCOURING PLANT CLOSURES. The Commission's view COMPETITION ANALYSIS WOOL SCOURING MARKETS EXISTING COMPETITION – DOES NZWSI CURRENTLY PROVIDE A COMPETITIVE CONSTRA The parties' views. Others' views.	192023242526262626
MARKET DEFINITION WOOL SCOURING WOOL GREASE WOOL AND SYNTHETIC CARPETS THE RELEVANT MARKETS WITH THE ACQUISITION WITHOUT THE ACQUISITION POTENTIAL SCOURING PLANT CLOSURES The Commission's view COMPETITION ANALYSIS WOOL SCOURING MARKETS EXISTING COMPETITION – DOES NZWSI CURRENTLY PROVIDE A COMPETITIVE CONSTRA The parties' views Others' views Others' views The Commissions' view	19202324252626262626
MARKET DEFINITION WOOL SCOURING WOOL GREASE WOOL AND SYNTHETIC CARPETS THE RELEVANT MARKETS WITH THE ACQUISITION POTENTIAL SCOURING PLANT CLOSURES The Commission's view COMPETITION ANALYSIS WOOL SCOURING MARKETS EXISTING COMPETITION – DOES NZWSI CURRENTLY PROVIDE A COMPETITIVE CONSTRA The parties' views Others' views Others' views The Commissions' view POTENTIAL POST-MERGER COMPETITIVE CONSTRAINTS ON CWH WOULD POTENTIAL ENTRY CONSTRAIN CWH? Production site with necessary consents	19202324252626262626272828
MARKET DEFINITION WOOL SCOURING WOOL GREASE WOOL AND SYNTHETIC CARPETS THE RELEVANT MARKETS WITH THE ACQUISITION WITHOUT THE ACQUISITION POTENTIAL SCOURING PLANT CLOSURES The Commission's view COMPETITION ANALYSIS WOOL SCOURING MARKETS EXISTING COMPETITION – DOES NZWSI CURRENTLY PROVIDE A COMPETITIVE CONSTRA The parties' views Others' views Others' views The Commissions' view POTENTIAL POST-MERGER COMPETITIVE CONSTRAINTS ON CWH WOULD POTENTIAL ENTRY CONSTRAIN CWH? Production site with necessary consents Scouring equipment	192023242526262628282828
MARKET DEFINITION WOOL SCOURING WOOL GREASE WOOL AND SYNTHETIC CARPETS THE RELEVANT MARKETS WITH THE ACQUISITION POTENTIAL SCOURING PLANT CLOSURES The Commission's view COMPETITION ANALYSIS WOOL SCOURING MARKETS EXISTING COMPETITION – DOES NZWSI CURRENTLY PROVIDE A COMPETITIVE CONSTRA The parties' views Others' views The Commissions' view POTENTIAL POST-MERGER COMPETITIVE CONSTRAINTS ON CWH WOULD POTENTIAL ENTRY CONSTRAIN CWH? Production site with necessary consents Scouring equipment Access to sufficient quantities of wool	19202324252626262828282828
MARKET DEFINITION WOOL SCOURING	1920232425262626262828282828
MARKET DEFINITION WOOL SCOURING WOOL GREASE WOOL AND SYNTHETIC CARPETS THE RELEVANT MARKETS WITH THE ACQUISITION POTENTIAL SCOURING PLANT CLOSURES The Commission's view COMPETITION ANALYSIS WOOL SCOURING MARKETS EXISTING COMPETITION — DOES NZWSI CURRENTLY PROVIDE A COMPETITIVE CONSTRATIVE of the parties' views Others' views Others' views The Commissions' view POTENTIAL POST-MERGER COMPETITIVE CONSTRAINTS ON CWH WOULD POTENTIAL ENTRY CONSTRAIN CWH? Production site with necessary consents Scouring equipment Access to sufficient quantities of wool Required rate of return and the profitability of entry The Commission's view on entry requirements	192023242526262628282828283131
MARKET DEFINITION WOOL SCOURING	192023242526262626262728282828283133

	Extent	. 35
	Timely	. 36
	Conclusion on the LET Test	. 36
	WOULD THE THREAT OF INCREASED EXPORTS OF GREASY WOOL CONSTRAIN CWH?	.36
	Industry trends	. 37
	The Australian experience	. 38
	Is there sufficient capacity overseas to scour more New Zealand wool?	
	What price increase would cause merchants to switch to more greasy exports?	
	Would CWH be able to price discriminate between merchants and/or downstream wool users?	
	To what extent would merchants be able to pass-through scouring price increases?	
	Impact of exchange rate fluctuations	
	The Commission's overall assessment on the constraint provided by greasy exports	
	CONCLUSION ON WOOL SCOURING MARKETS	
	EFFECTS OF THE ACQUISITION IN THE WOOL GREASE MARKETS	
	Large wool grease customers	
	Conclusion on large customer wool grease market	
	Small customer wool grease market	
	Conclusion on small customer wool grease market	
	EFFECTS OF THE ACQUISITION ON THE CARPET MARKET	
PUE	BLIC BENEFITS AND DETRIMENTS	.59
	THE COMMISSION'S ANALYTICAL METHOD	
	INITIAL CONSIDERATIONS	.60
	Lempriere's acquisition of NZWSI and its effect on our analysis	. 61
	Estimating the net present value of detriments and benefits	. 61
BEN	IEFITS	.63
	PRODUCTION EFFICIENCIES	.63
	Submissions from interested parties	
	The Commission's view of these approaches	
	What is the case law on the treatment of foreign wealth transfers?	
	The Commission's approach to treating productivity gains to foreign shareholders	
	NON-CAPITAL COSTS SAVINGS	.67
	Rationalisation of plant	
	Total non-capital savings attributable to the transaction	
	Reduction in salaried and wage staff costs	
	Reduction in administration expenses	
	Reduction in repairs and maintenance costs	
	Reduction in variable electricity costs and electricity lines charges	
	Reduction in coal and gas costs	
	Reduction in effluent system costs	
	Total non-capital cost savings SALE OF SURPLUS LAND	
	The Commission's view on the benefits to be attributed to each site taking	
	Clive	
	Whakatu	
	Kaputone	
	SALE OF SURPLUS PLANT	
	CAPITAL COSTS OF RATIONALISATION AND ONGOING CAPEX SAVINGS	
	Capital expenditure on buildings	
	CAPITAL EXPENDITURE ON PLANT	
	One-off rationalisation costs	
חבי	RIMENTS	
JEI	LOSS OF PRODUCTIVE EFFICIENCIES	
	The parties' views	
	Others' views	
	The Commission's view	
	THE COMMISSION O VIEW	. 54

Quantification of loss of productive efficiency	85
INCREASED SUPPLY RISK	85
The Commission's view	86
LOSS OF DYNAMIC EFFICIENCY	86
Others' views	87
The Commission's view	88
Quantification of loss of dynamic efficiency	
LOSS OF ALLOCATIVE EFFICIENCY	
The parties' views	
Other's views	
The Commission's view	
Estimating allocative efficiency loss	
WEALTH TRANSFERS TO AND FROM NON-NEW ZEALANDERS FROM PRICE INCREASES	
Residency status of relevant groups	
Economic incidence of price increases	
Magnitude of wealth transfers	
Components of transfers	
BALANCING OF BENEFITS AND DETRIMENTS	
QUALITATIVE ASSESSMENT	
THE COMMISSION MUST BE SATISFIED	
SECOND DRAFT DETERMINATION	
ATTACHMENT 1 – POST TRANSACTION STRUCTURE	
ATTACHMENT 2 – OWNERSHIP AND SUBSIDIARIES OF CAVALIER	106
ATTACHMENT 3 – OWNERSHIP AND SUBSIDIARIES OF NZWSI	107
ATTACHMENT 4 – FUNCTIONAL LEVELS IN THE MOVEMENT OF WOOL	108
ATTACHMENT 5 – ESTIMATED WOOL FLOWS 2014	109
ATTACHMENT 6 – SUPPLY OF GREASY WOOL BY GROWERS	110

The application

- 1. On 23 October 2014, the Commission registered an application from Cavalier Wool Holdings Limited (Cavalier) seeking authorisation for Cavalier (or an interconnected body corporate) to acquire control over New Zealand Wool Services International Limited's (NZWSI) wool scouring and wool grease by-product business and assets (whether by way of acquiring shares in the wool scouring subsidiaries, or assets, or both) (the Acquisition).
- 2. The application relates to the same wool scouring assets that were the subject of an authorisation the Commission granted to Cavalier in 2011. The acquisition that was authorised did not proceed.

Preliminary Determination in this Second Draft Determination

- On 26 March 2015 the Commission published a Draft Determination² stating that the 3. Commission's preliminary view is that it would be likely to grant authorisation for the Acquisition pursuant to section 67(3)(b) of the Commerce Act 1986 (the Act).
- 4. Since issuing the Draft Determination in March 2015, the Commission has held two conferences. The first on 10 June 2015 and a second confidential conference for land and building valuations only on 1 September 2015. Since March 2015 the Commission has also received further submissions and updating evidence from the applicant and interested parties and tested its own preliminary thinking.
- 5. The Commission has decided to issue this Second Draft Determination to set out its revised preliminary view on the application after considering the additional material and to give the applicant and interested parties an opportunity to comment on that before the Commission makes its final Determination.
- 6. The Commission's preliminary view in this Second Draft Determination is that, on the basis of the information provided to date, it is not satisfied that the Acquisition will not have, or would not be likely to have, the effect of substantially lessening competition in a market. However, the Commission is satisfied that the Acquisition will result, or will be likely to result in such a benefit to the public that it should be permitted. Therefore, the Commission's preliminary view in this Second Draft Determination is that it would be likely to grant authorisation for the Acquisition pursuant to section 67(3)(b) of the Commerce Act 1986.

Nomenclature

7. Throughout this document we refer to Cavalier Wool Holdings Limited as Cavalier and the merged wool scouring and wool grease entity as CWH.

8. In the wool industry various terms are used to describe wool merchants including wool brokers, wool traders and wool exporters. In this document we refer to them as wool merchants.

2227082.1

Cavalier Wool Holdings Ltd and New Zealand Wool Services International Ltd (Commerce Commission Decision 725, 9 June 2011) (Decision 725).

² http://www.comcom.govt.nz/business-competition/mergers-and-acquisitions/authorisations/mergerauthorisation-register/detail/848

Consideration for the Acquisition

- 9. Under the Acquisition, in consideration for Cavalier's acquisition of the shares in NZWSI's Kaputone Wool Scour (1994) Limited and Whakatu Wool Scour Limited, the merged entity will issue 45% of its shares to NZWSI. The shares in NZWSI will then immediately transfer to a wholly-owned subsidiary of Lempriere (Australia) Pty Limited (Lempriere) (the Lempriere Acquisition). As a result, after the completion of both the Acquisition and the Lempriere Acquisition, CWH will be held:
 - 9.1 45% by Lempriere;
 - 9.2 27.5% by Cavalier Bremworth Limited (Cavalier Bremworth);
 - 9.3 13.75% by the Accident Compensation Corporation (ACC); and
 - 13.75% by Direct Capital Limited (Direct Capital). 9.4
- 10. See **Attachment 1** for a diagram of the post-transaction structure.

What we have been asked to authorise

- In this determination, we consider Cavalier's acquisition of the wool scouring business of 11. NZWSI. As set out in the application³ and noted above, in consequence of that acquisition, and in consideration for the sale of the shares in the wool scouring business, NZWSI (ultimately Lempriere) will acquire 45% of the shares in CWH.
- 12. While the acquisitions are interdependent and are contained in the same transaction document, the acquisition by Cavalier of the shares in NZWSI's wool scouring business is the only acquisition for which authorisation has been applied for under section 67 of the Act. No application for clearance or authorisation has been received in respect of NZWSI's acquisition of a 45% shareholding in CWH and so the section 47 competition effects of the Lempriere Acquisition are not considered in this Determination. The Commission is separately considering whether that acquisition is likely to result in a substantial lessening of competition under section 47 of the Act.
- 13. Nonetheless, the Lempriere Acquisition appears to be an indivisible part of the Acquisition which is the subject of the application for authorisation. Accordingly, as we do when considering the effects of any potential merger, the Commission has had regard to any relevant implications from the Lempriere Acquisition, as part of the facts and circumstances it is considering in this Draft Determination relating to authorisation of the Acquisition.

Rationalisation of wool scouring plants

14. Following the Acquisition, CWH intends to rationalise NZWSI's scouring assets. Cavalier currently has three scour lines in the North Island (two 2.4 metre scour lines at Awatoto and one 2.0 metre line at Clive (in Hawke's Bay)) and two scour lines at Timaru in the South Island (one 3.0 metre scour line and one 2.4 metre scour line). NZWSI has a 3.0 metre scour located

At [4.3] and Executive Summary of the Application.

at each of Whakatu in Hawke's Bay in the North Island and Kaputone near Christchurch in the South Island.

- 15. The rationalisation will see CWH:
 - 15.1 closing NZWSI's scours at Kaputone and Whakatu;
 - 15.2 relocating NZWSI's scour lines at Kaputone and Whakatu to Cavalier's existing scouring plants at Timaru and Awatoto; and
 - 15.3 decommissioning the scour line at Clive and the 2.4 metre line at Timaru.
- 16. As part of the transaction, Lempriere will be obliged to impose covenants on the Whakatu site in the hands of a new owner, to exclude future wool scouring or related activities at the site for a period of 50 years.
- 17. The Clive site will be closed and the plant, land and buildings will be sold. CWH will similarly be required to impose covenants⁴ on the Clive site to exclude future wool scouring activity there.
- 18. CWH will also sell Lempriere's Kaputone site with the same 50 year covenant ensuring the use of the site excludes wool scouring or related activities.

How the Acquisition might affect competition

- 19. By reducing the number of scouring firms from two to one, the Acquisition would create a single provider of scouring services in both the North Island and South Island markets. Contingent on the level of competitive constraint provided by the threat of entry, offshore scourers, and/or the ability of wool merchants to export greasy wool, the merged entity could use any market power that it had to raise scouring prices and/or lower its service quality including scouring standards or timeliness.
- 20. The Acquisition would also bring together the only two producers of wool grease in New Zealand. Although most wool grease is exported, there is a small amount that is sold domestically, chiefly to one New Zealand buyer. Post-acquisition this buyer would have no ability to source wool grease from competing domestic suppliers. The ability of the merged firm to increase the price of wool grease to domestic customers would depend on the degree of constraint provided by wool grease imports.
- 21. The proposed Acquisition could also give rise to foreclosure in the downstream carpet manufacturing market. Cavalier is 50% owned by carpet manufacturing firm, Cavalier Bremworth. Therefore, Cavalier's stake in the proposed monopoly scouring company may provide it with both the incentive and ability to raise the costs of its primary rival in the downstream domestic carpet market, Godfrey Hirst.
- 22. Such a cost disadvantage for Godfrey Hirst could render it a less effective competitor and either reduce its market share or drive it from the market completely. Whether such a result

-

⁴ For a period of 50 years.

would allow Cavalier Bremworth to gain market power in the carpet market (and so have an incentive to raise costs in this way in the first place), would depend on the extent to which imported wool carpets and/or synthetic carpets (whether manufactured here or overseas) provide a sufficient competitive constraint on the domestic carpet manufacturing market.

Statutory framework

- 23. Any person who proposes to acquire assets of a business or shares and considers that the acquisition may breach section 47 of the Act can make an application for an authorisation under section 67 of the Act.
- 24. Section 67(3)(a) of the Act requires the Commission to give clearance for a proposed acquisition if it is satisfied that the proposed acquisition will not have, or would not be likely to have, the effect of substantially lessening competition in a market. If the Commission is not so satisfied, clearance must be declined, although it may still grant an authorisation under section 67(3)(b) of the Act if the Commission is satisfied that "the acquisition will result, or will be likely to result, in such a benefit to the public that it should be permitted."
- 25. If the Commission is not satisfied that the acquisition will result, or will be likely to result, in such a benefit to the public that it should be permitted, or the Commission is in doubt⁶ as to whether there is a real chance that the acquisition will create public benefit, it must decline an authorisation under s 67(3)(c).
- 26. The burden of proof lies with the Applicant to satisfy the Commission on the balance of probabilities that the acquisition is not likely to substantially lessen competition and if it is likely to do so, that the public benefit is such that the Commission should authorise it.⁷
- 27. Section 67(3) of the Act requires the Commission to issue a decision within 60 working days after the date of registration of the notice, or such other longer period agreed to by the Commission and the Applicant. The Applicant has agreed to an extension of time until 13 November 2015.

Analysing the competition effects of a merger

- 28. Our approach to analysing the competition effects of the proposed Acquisition is based on the principles set out in our Mergers and Acquisitions Guidelines.⁸
- 29. As required by the Act, we assess acquisitions using the substantial lessening of competition (SLC) test.

The Commission's approach to assessing whether a merger is likely to give rise to a substantial lessening of competition is set out at paragraphs 25 to 34 below.

Commerce Commission v Woolworths Limited (2008) 12 TCLR 194 (CA) at [98] and [107]. In Woolworths the Court said that the existence of a "doubt" corresponded to a failure to exclude a real chance of a substantial lessening of competition. It went on to note that the Commission and thus the Court should approach the giving of a clearance by direct reference to the statutory test, that is by granting a clearance only if satisfied that a substantial lessening of competition is not likely.

Commerce Commission v Southern Cross Medical Care Society (2001) 10 TCLR 269 (CA) at [7].

⁸ Commerce Commission, Mergers and Acquisitions Guidelines, July 2013.

- 30. We determine whether an acquisition is likely to substantially lessen competition in a market by comparing the likely state of competition if the acquisition proceeds (the scenario with the acquisition, often referred to as the factual), with the likely state of competition if the acquisition does not proceed (the scenario without the acquisition, often referred to as the counterfactual).⁹
- 31. We make a pragmatic and commercial assessment of what is likely to occur in the future with and without the acquisition based on the information we obtain through our investigation and taking into account factors including market growth and technological changes.
- 32. A lessening of competition is generally the same as an increase in market power. Market power is the ability to raise price above the price that would exist in a competitive market (the 'competitive price'), 10 or reduce non-price factors such as quality or service below competitive levels.
- 33. Determining the scope of the relevant market or markets can be an important tool in determining whether a SLC is likely.
- 34. We define markets in the way that we consider best isolates the key competition issues that arise from the acquisition. In many cases this may not require us to precisely define the boundaries of a market. A relevant market is ultimately determined, in the words of the Act, as a matter of fact and commercial common sense.¹¹

When a lessening of competition is substantial

- 35. Only a lessening of competition that is substantial is prohibited. A lessening of competition will be substantial if it is real, of substance, or more than nominal. Some courts have used the word 'material' to describe a lessening of competition that is substantial.
- 36. Consequently, there is no bright line that separates a lessening of competition that is substantial from one that is not. What is substantial is a matter of judgement and depends on the facts of each case. Ultimately, we assess whether competition will be substantially lessened by asking whether consumers in the relevant market(s) are likely to be adversely affected in a material way.

When a SLC is likely

37. A SLC is 'likely' if there is a real and substantial risk, or a real chance, that it will occur. This requires that a SLC is more than a possibility, but does not mean that the effect needs to be more likely than not to occur.¹⁴

⁹ Woolworths (CA) above n 6 at [63].

Or below competitive levels in a merger between buyers.

Section 3(1A). See also Brambles v Commerce Commission (2003) 10 TCLR 868 at [81].

Woolworths & Ors v Commerce Commission (2008) 8 NZBLC 102,128 (HC) at [127].

¹³ Ibid at [129].

¹⁴ Ibid at [111].

Analysing the benefits and detriments of a merger

38. The Commission's approach to assessing the benefits and detriments arising from a merger is set out in the benefits and detriments section.

Commission procedures

- 39. In reaching this second preliminary determination, the Commission has obtained information from a wide range of sources. In the course of this process, the Commission has, amongst other actions:
 - reviewed the information and analysis in the application, including the economic report submitted by the applicant's economic experts (NERA);
 - 39.2 posted a public version of the application on the Commission website;
 - 39.3 sought further information and clarification from Cavalier on a range of subjects;
 - 39.4 sought information from parties making submissions and from other sources in the wool industry;
 - 39.5 interviewed Cavalier and other interested parties;
 - 39.6 considered submissions, including economic evidence, from Cavalier, Godfrey Hirst, and other interested parties;
 - 39.7 made relevant documents and reports available to Cavalier and interested parties, where necessary under expert and counsel only confidentiality undertakings;
 - 39.8 published a Draft Determination on 26 March 2015 stating the Commission's preliminary view that it was not satisfied that the Acquisition would not have the effect of substantially lessening competition in the relevant markets but that it considered the Acquisition would have such a benefit to the public that it should be permitted;
 - 39.9 held a conference with interested parties on 10 June 2015;
 - 39.10 sought and received post conference submissions on matters raised at the conference; and
 - 39.11 held a confidential conference with interested parties in respect of land valuations on 1 September 2015.

Confidentiality

40. During the course of the Commission's investigation, confidential information was released to counsel and independent experts who signed confidentiality undertakings. Godfrey Hirst counsel has submitted that the process by which confidential information has been excluded

- from the public "imposes real restrictions on those interested parties wanting to make submissions." ¹⁵
- 41. In the Commission's view, it would be inappropriate and commercially prejudicial to Cavalier and Lempriere/NZWSI to disclose their commercially sensitive information to Godfrey Hirst or other interested parties.
- 42. Disclosure of such information could provide Cavalier's competitors and customers with an unfair advantage and the same principles apply to any confidential information provided by other parties. As part of the Commission's processes, it has attempted to balance, on the one hand, the interests of Cavalier and interested parties in safe guarding their confidential information in a competitive market with, on the other hand, the Commission's desire to test information in the interests of coming to an informed decision on the Application.
- 43. The Commission received a wide range of information and submissions from interested parties on the application and Draft Determination. The disclosure of information to counsel and independent experts enabled affected parties to assist the Commission in testing the evidence, while avoiding commercial prejudice to Cavalier and Lempriere/NZWSI.

Parties

The acquirer - Cavalier

- 44. Cavalier is 50%-owned by Cavalier Bremworth, which is itself a wholly-owned subsidiary of NZX-listed Cavalier Corporation Limited (together, the Cavalier Group). See the ownership diagram of Cavalier at **Attachment 2**. 16
- 45. The Cavalier Group is involved in the manufacture of woollen and wool blend carpets in New Zealand (through its subsidiaries Cavalier Bremworth and Norman Ellison Carpets Limited (Norman Ellison)).
- 46. The Cavalier Group also ultimately owns Elco Direct Limited (Elco Direct), a wool merchant, which is a service provider to both the wool industry and the Cavalier Group's carpet businesses. Elco Direct has wool buyers covering all major wool growing regions in the Central North Island.
- 47. The remaining 50% of Cavalier is owned in equal parts by the ACC and Direct Capital. The interests of both parties are represented by one director on the Cavalier Board.
- 48. Cavalier, through its wholly owned trading subsidiary Cavalier Woolscourers Limited (which trades as Hawke's Bay Woolscourers and Canterbury Woolscourers), owns and operates wool scours in Awatoto, Clive and Timaru. Utilising these scours, Cavalier cleans and processes greasy wool for domestic and export markets on behalf of New Zealand wool buyers and carpet manufacturers. Hawke's Bay Woolscourers also scours all of the Cavalier Group's carpet wool requirements.

_

¹⁵ Godfrey Hirst submission, 21 April 2015.

49. Cavalier also refines and supplies wool grease. Most of its wool grease is exported. While it has a few domestic customers, it only supplies one domestic customer on a regular basis.

The target – NZWSI (wool scouring businesses)

- 50. Lempriere, the owner of NZWSI, is an Australian based global business which is involved in the wool industry. In Australia it is a merchant supplier of mainly fine wools. It also has businesses in the United States of America, Argentina and South Africa, and is one of the world's major suppliers of fine wool to European, Japanese and American fashion houses.
- 51. In March 2013, Lempriere acquired NZWSI which, as discussed, operates scouring businesses at Whakatu in the North Island and Kaputone in the South Island. NZWSI is also the largest wool merchant in New Zealand, supplying wool primarily for export to a number of overseas countries, including India and China.
- 52. Lempriere recently acquired J S Brooksbank & Co (A'asia) Ltd (J S Brooksbank), a New Zealand wool merchant, and J S Brooksbank is now a wholly owned subsidiary of NZWSI. In addition, NZWSI has a 50% shareholding in Rural Wool-Link Limited (RWL) which buys wool from wool growers and supplies wool merchants. NZWSI's wool merchant businesses including J S Brooksbank and NZWSI's shareholding in RWL will remain with NZWSI post-acquisition.
- 53. NZWSI also refines and supplies wool grease. Currently NZWSI exports its wool grease, although it has received an order from a domestic customer. 18
- 54. The ownership and subsidiaries of NZWSI are set out in **Attachment 3**.

Other relevant parties

Godfrey Hirst

55. Godfrey Hirst is an Australian owned manufacturer of woollen and synthetic carpets in New Zealand and is a purchaser of scoured wool. The company previously owned and operated wool scouring plants at Clive and Clifton (near Invercargill), but these were purchased by interests associated with Cavalier in March 2009.

56.	Godfrey Hirst's purchases of scoured wool have [] since Decision	725. At that t	time in
	June 2011, Godfrey Hirst's demand for scoured wool was	around [] per annum.	In the
	2013/2014 year, Godfrey Hirst purchased around [] of scoured woo	ol, [$].^{19}$

Wool merchants

57. There are a number of merchants that are involved in the purchase of wool by auction, direct from growers, and/or in the case of slipe wool, ²⁰ from meat processors for sale to local and overseas customers. These merchants include Segard Masurel (NZ) Ltd (Segard Masurel), J S Brooksbank, H Dawson Sons & Co Wool NZ Ltd (H Dawson), Bloch & Behrens Wool (NZ) Limited (Bloch & Behrens), and Fuhrmann NZ (1983) Ltd (Fuhrmann). Wool merchants are the

Rural Wool-Link Limited is a wool buyer in the North Island that on-sells wool to NZWSI.

Lempriere email, 20 February 2015.

¹⁹ Interview with Godfrey Hirst, 3 December 2014.

The process of slaughtering sheep for their meat requires each carcass to have the skin removed. This skin offers two by-products – the pelt for leather and the residual wool, known as slipe wool.

- major customers of wool scourers, but also engage in the sale of greasy (ie, unscoured) wool, particularly to China.
- 58. As stated above, NZWSI owns J S Brooksbank, one of the larger wool merchants in New Zealand.

Beef + Lamb New Zealand

- 59. Beef + Lamb New Zealand Ltd (Beef + Lamb New Zealand) is a promoter of beef and lamb within New Zealand. It is jointly funded by farmers, New Zealand retailers, and New Zealand processors.
- 60. As part of its operations, Beef + Lamb New Zealand provide statistical data and reports via its Economic Services Branch.²¹

Industry background

- 61. Wool produced by farmers is sold mainly by auction, with the remainder sold directly to buyers by private treaty/contract. Wool merchants comprise the major purchasers of the wool produced by farmers. Additionally, wool merchants purchase slipe wool.
- 62. As outlined in Cavalier's application, wool produced in New Zealand is either:
 - 62.1 scoured and used in New Zealand for the manufacture of carpet, yarn or apparel (8% of the wool clip in 2014 was 17% in 2011);
 - 62.2 scoured and exported as clean wool (65% of the wool clip in 2014 was 61% in 2011); or
 - 62.3 exported as un-scoured greasy wool (27% of the wool clip in 2014 was 22% in 2011).
- 63. Attachment 4 shows the different functional levels in the movement of wool.
- 64. Wool scouring essentially involves the:
 - 64.1 blending of various types of wool to meet an end quality specification quality means fibre strength, length and diameter, colour, brightness and cleanliness;
 - opening of the fibres by a flail process to allow full contact between fibres and washing liquid;
 - 64.3 washing (and sometimes bleaching) the wool in hot water and detergent;
 - 64.4 drying;
 - 64.5 extraction of wool grease;
 - 64.6 testing for correct specification; and

Interview with Cros Spooner, COO of Beef + Lamb New Zealand, 24 November 2014.

- 64.7 high pressure packing into bales.
- 65. Wool scouring services are typically provided on a commission basis. Ownership of the wool is retained by the wool merchant, who pays a fee for the wool to be scoured and in some cases delivered to the next destination. In the case of NZWSI, which is a vertically integrated merchant scourer, the ownership of the wool is retained by its merchant division throughout the scouring process.
- 66. Wool pressing (into bales containing the clean wool end product of a wool scouring plant) is an integral and necessary part of wool scouring plants. Therefore, in these reasons (for brevity) the Commission has included wool pressing as part of its definition of wool scouring services.

Reduction in the total wool clip and volumes of scoured wool

- 67. The size of the wool scouring industry is closely aligned to sheep numbers and the available wool clip. For instance, when the New Zealand sheep flock reached its peak of 70 million in 1982-3, there were about 20 separate wool scouring operations. However, the decline in sheep numbers to around 29.8 million²² at present has been accompanied by a significant reduction in the wool clip. This, along with the development of higher capacity modern scouring plants and presses, has resulted in a reduction in the number and total capacity of wool scours in New Zealand and consequently volumes of wool scoured.
- 68. Attachment 5 outlines the 2014 estimated volumes of wool flows in New Zealand.

Decrease in the total wool clip since Decision 725

69. The Commission last considered wool scouring in Decision 725. Table 1 shows the decrease in the total wool clip since then.

Table 1: Total wool clip at the time of Decision 725 compared with 2014

	Total wool clip (tonnes)		Total woo	Percentage change	
	Year ended 30/6/10	Year ended 30/6/14	Year ended 30/6/10	Year ended 30/6/14	
North Island	91,300	78,580	49%	48%	-14%
South Island	94,500	85,522	51%	52%	-9.5%
Total New Zealand	185,800	164,102	100%	100%	-12%

Source: Beef + Lamb New Zealand

70. During our investigation, there was general consensus from industry parties that the decrease has been brought about by two major factors, the global decline in demand for wool and the conversion of sheep farms to dairy farms.

_

^{*}The indicative figures used in Decision 725

Beef + Lamb New Zealand, New Season Outlook 2014-15.

71. Beef + Lamb New Zealand said that it estimates that the total flock number will further drop to around 26-28 million sheep over a five year period (total decline of between 6% to 13% over the period).²³

Decrease in the volumes of wool scoured since Decision 725

72. As a consequence of the decreasing wool clip, volumes of wool scoured have also decreased. Table 2 shows the decrease in scoured wool volumes since Decision 725.

Table 2: Total volume of scoured wool at the time of Decision 725 compared with 2014

	Total volume scoured (tonnes)			Percentage change		
	Year ended 30/6/10		Year ended 30/6/14			
North Island	[]	[]	[]
South Island	[]	[]	[]
Total New Zealand	[]	[]	[]

Source: Customer volumes provided by Cavalier and NZWSI.

Previous Decisions, the High Court judgment, and NZWSI's subsequent sale

- 73. The Commission has previously considered wool scouring in the following decisions.
 - 73.1 Godfrey Hirst NZ Limited and Feltex Carpets Limited (Commerce Commission Decision 587, 31 August 2006). This acquisition gave rise to horizontal aggregation in the market for the supply of wool scouring services in the North Island.
 - 73.2 David Ferrier and/or New Zealand Woolscourers Limited and Cavalier Wool Holdings Ltd and Godfrey Hirst NZ Limited (Commerce Commission Decision 666, 6 March 2009). This acquisition resulted in the aggregation of market share in the market for the supply of wool scouring services in the North and South Islands.
 - 73.3 In Decision 725 the Commission granted Cavalier authorisation to acquire all of NZWSI's wool scouring assets (being the wool scouring assets and stock located at Whakatu and Kaputone and 50% of the shares in Lanolin Trading Company Limited)²⁴ and/or any interconnected body corporate of NZWSI that holds any of those wool scouring assets. The acquisition, which as noted at paragraph 2 did not proceed, would have resulted in the aggregation of market share in the markets for the supply of wool scouring services in the North and South Islands.
- 74. Decision 725 was appealed in the High Court by Godfrey Hirst. While the Court found that the margin between the benefits and detriments was much closer than the Commission

^{*}The indicative figures used in Decision 725

²³ Interview with Beef + Lamb New Zealand, 24 November 2014.

The Lanolin Trading Company joint venture was subsequently dissolved and CWH and NZWSI now supply wool grease independent of each other.

- determined, the likely detriments were still outweighed by the public benefits and consequently there was "such a benefit to the public" that the acquisition should be authorised. ²⁵ The appeal was dismissed by the High Court in November 2011.
- 75. Subsequent to those events, Cavalier and the NZWSI Board did not reach an agreement for the sale and acquisition of the scouring assets and in early 2013, Lempriere acquired 100% of the shares in NZWSI.

Does Cavalier Bremworth have a substantial degree of influence over Cavalier?

- 76. When the Commission considers whether an acquisition would have, or would be likely to have, the effect of substantially lessening competition in a market, it must consider the person making the acquisition as including any other person(s) that are interconnected or associated with the Applicant. Therefore, a preliminary question the Commission must determine is whether Cavalier is associated with any other parties in the relevant market(s) such that they are treated as one head in the market(s) for the purposes of the Commission's analysis.
- 77. Sections 47(3) and (4) of the Act set out when two or more persons are associated. Two corporate entities are associated if one, either directly or indirectly, is able to exert a "substantial degree of influence" over the activities of the other. The Commission is of the view that, in this context, a substantial degree of influence means being able to bring real pressure to bear on the decision making process of the other, even if that pressure falls short of control.²⁷
- 78. In determining whether parties are associated, each case must be considered in light of its particular facts. Typically, the Commission takes into account the:
 - 78.1 nature and extent of ownership links between the companies;
 - 78.2 presence of overlapping directorships;
 - 78.3 rights of one company to appoint directors of another; and
 - 78.4 nature of other shareholder agreements and links between the companies concerned.
- 79. Cavalier is 50% owned by Cavalier Bremworth, which in turn is a wholly-owned subsidiary of Cavalier Corporation Limited. The Shareholders' Agreement²⁸ in relation to Cavalier (the Cavalier Shareholders' Agreement) sets out

129

²⁹ Ibid at [5.2]

29

Godfrey Hirst NZ Ltd v Commerce Commission (2011) 9 NZBLC 103,396 at [327].

Section 47(1) of the Act refers to an acquisition by a person. Person is defined as including two or more persons that are interconnected or associated under s 47(2) of the Act.

²⁷ Air New Zealand and Ansett Holdings Ltd and Bodas Pty Ltd (Commerce Commission Decision 278), 3 April 1996.

²⁸ Shareholders' agreement in relation to Cavalier Wool Holdings Limited, dated 26 August 2009.

80. In addition, clause 4.2 of the Cavalier Shareholders' Agreement

81. In light of these facts, the Commission considers it likely that Cavalier Bremworth can exert a substantial degree of influence over the activities of Cavalier [Accordingly, for the purposes of the present analysis, the Commission will proceed on the basis that Cavalier Bremworth and Cavalier are associated and should be considered as one head in the relevant market(s).

Market definition

- 82. As previously discussed, the proposed Acquisition could give rise to competition concerns in respect of wool scouring services, the supply of wool grease and the supply of carpet.
- 83. Market definition is a tool that helps identify and assess the close competitive constraints the merged entity would face. Determining the relevant market requires us to judge whether, for example, two products are sufficiently close substitutes as a matter of fact and commercial common sense to fall within the same market.
- 84. We define markets in the way that best isolates the key competition issues that arise from a proposed acquisition.³¹ In many cases this may not require us to precisely define the boundaries of a market. What matters is that we consider all relevant competitive constraints, and the extent of those constraints. For that reason, we also consider products which fall outside the market but which still impose some degree of competitive constraint on the merged entity.
- 85. The standard means to define the market is to use the "hypothetical monopolist test" (HMT). 32 The HMT asks whether a hypothetical sole supplier of a group of products could profitably raise prices by a small, yet significant, non-transitory (SSNIP) amount. If it could impose the SSNIP, the HMT is satisfied and a market is defined. If it could not, then the market is widened to include the next best substitute and the process repeated. The process continues until a group of products that satisfies the HMT is found.
- 86. Whether a SSNIP could be profitably imposed depends on the degree of demand and supplyside substitution that would occur. Demand-side substitution is where customers switch to other products outside the candidate market in response to a price increase. Supply-side substitution is where rival firms offering products outside the candidate market could easily, profitably and quickly switch their production processes to supply those products in the candidate market. What matters is whether demand and supply-side substitution together is sufficient to defeat the SSNIP.
- 87. Where relevant, we also examine the ability of suppliers to discriminate between customers because their competitive alternatives vary.
- 88. In Decision 725, the Commission concluded that for the purposes of assessing the application, the relevant markets in respect of wool scouring services were:

Shareholders' agreement in relation to Cavalier Wool Holdings Limited, dated 26 August 2009 at [4.2].

³¹ Mergers and Acquisitions Guidelines, above n 8 at [3.10] - [3.12].

³² Ibid at [3.17] - [3.22].

- the North Island market for the supply of wool scouring services (the North Island scouring market);
- the South Island market for the supply of wool scouring services (the South Island scouring market);
- 88.3 the national market for the purchase and supply of wool grease (the national wool grease market); and
- the national market for the manufacture, import and wholesale supply of wool and synthetic carpets.
- 89. Cavalier submitted in its application that these market definitions remain relevant for the consideration of the current application.
- 90. To assess whether this is the case, the Commission has consulted the wool industry to see whether there have been any developments or changes in the industry since we last looked at it in 2011 that would impact market definition.
- 91. As outlined below, the Commission still considers that there are separate geographic scouring markets in the North and South Islands. However, given changes in scouring volumes, particularly in relation to domestic wool users, we now consider that there are also different scouring markets for wool destined for export as opposed to wool destined for domestic use.
- 92. Additionally, we consider that there are separate domestic customer markets for wool grease, these being a market for the single large domestic wool grease buyer and a market for the remaining small domestic wool grease buyers.
- 93. The Commission considers that there remains a single national market for the manufacture, import and wholesale supply of wool and synthetic carpets.

Wool scouring

- 94. We consider that since Decision 725, the main notable change in respect of the supply of wool scouring services has been a reduction in the volumes of wool scoured, particularly in relation to domestic users. As other market dynamics are largely the same, for the purposes of this analysis we intend to adopt the same separate geographic scouring markets that we used in Decision 725:
 - 94.1 the North Island market for the supply of wool scouring services (the North Island scouring market); and
 - 94.2 the South Island market for the supply of wool scouring services (the South Island scouring market).
- 95. As we did in Decision 725, given that the competition concerns are generic to both of the North and South Island wool scouring markets, for the purpose of our current competition analysis, we consider them together.

- 96. In addition to these geographic markets, the Commission has also considered whether there are separate markets for scouring services provided in relation to wool destined for export as distinct from wool to be used by domestic wool users.
- 97. Downstream wool buyers (typically manufacturers of wool products) can be placed into two distinct categories: the majority who are located offshore (international wool users); and the minority who are located within New Zealand (domestic wool users).
- 98. International buyers are able to source suitable quality clean wool or greasy wool from a number of different countries outside of New Zealand. Because of this, domestic wool merchants are constrained in their ability to raise prices to these buyers above an export parity price level. In simple terms the export parity price is equal to the world price of the commodity (clean or greasy wool) less any transport or other costs incurred by domestic wool merchants.
- 99. In contrast, domestic wool users would incur material additional costs if they were to import clean wool into New Zealand. This means that domestic users would not be able to constrain a price increase above the export parity price up to an import parity price level. In simple terms, the import parity price level equals the world price of wool plus any additional costs of importing wool to New Zealand borne by domestic wool users. As well as transport, these costs could also include costs associated with monitoring and quality control, and ensuring reliability of supply and timeliness of deliveries.
- 100. Therefore, to the extent that wool scouring costs are passed on by wool merchants to downstream wool users, a hypothetical monopolist domestic wool scour would likely be able to charge higher scouring prices for wool destined for domestic use than wool destined for export.
- 101. Based on the finding that there are separate markets for the supply of wool to international wool users, and the supply of wool to domestic users, the Commission considers that there are separate markets for wool scouring services for wool destined for export and for wool scouring services for wool destined for domestic use.

Wool grease

- 102. In Decision 725, we defined the relevant wool grease market as the national market for the purchase and supply of wool grease. At the time of that Decision, Cavalier and NZWSI were involved in a joint venture, The Lanolin Trading Company (LTC). LTC acquired lanolin from each of Cavalier and NZWSI and then supplied it to a few domestic customers and to international customers. So there was only one supplier of wool grease at that time.
- 103. In December 2013, the parties reverted to supplying wool grease independently of one another.
- 104. The majority of New Zealand wool grease is exported and there is only one domestic customer of any significant size, The Shamrock Group Limited (Shamrock).³³ Shamrock

2227082.1

Shamrock is a chemical manufacturing company specialising in specialty chemicals for textiles and leather industries. Wool grease is a component for a specific product that Shamrock exports. There are around three or

```
1.34
       typically purchases in the order of [
                                                  ] annually at a cost of around [
105.
      ſ
                         1.35
106.
                                        ]. John Quigley, Managing Director, Shamrock advised that
107.
       Mr Quigley said that if faced by a price increase post-acquisition, he would have some options
       for alternative supply. Mr Quigley advised that he could
                                                           ]
                                                                                   137
       ſ
108.
                                                     ] Prolan NZ (Prolan), a manufacturer of industrial
       lubricants that uses wool grease in its production. Murray Shaw of Prolan advised us that
                                  of wool grease a year from [
       Prolan buys around [
                                        1
109.
      ſ
                                                    1
110.
       There are small customers of wool grease that buy on more of an ad hoc basis and are
       therefore generally price takers.
                                                                                  1<sup>39</sup> Coating
       Technologies Ltd (Cotec), a paint and coatings manufacturer, is a small wool grease customer,
                         of wool grease a year. 40
111.
       At present, Cotec buys its wool grease from [
                                                                                          ]. Cotec
                                                               ]. Cotec told the Commission that it
       considers [
       thought that [
    four other small domestic buyers of wool grease who each purchase a limited amount, ie, two or three tonnes per
    year.
                                                                             ]
35
                     ]
    Interview with Shamrock, 5 February 2015.
37
    Interview with Murray Shaw, Director Prolan, 5 March 2015.
39
    Interview with Cavalier, 26 February 2015.
40
    Interview with Cotec, 18 February 2015.
    Interview with Cotec, 18 February 2015.
```

- 112. CRC NZ, also a manufacturer of industrial lubricants, also buys around [] of wool grease from Cavalier each year and pays a price around [] than [].
- 113. Because of [] and because of these customers' inability to provide any meaningful competitive constraint by importing their wool grease requirements, ⁴² for the purposes of this analysis we consider that small volume purchasers of wool grease are likely to be in a market discrete from Shamrock.
- 114. In Decision 725, we considered the wool grease market to be national in geographic scope. We consider that still to be the case.
- 115. Therefore, for the purposes of analysing the current application, in respect of wool grease we intend to adopt the following market definitions:
 - 115.1 the national market for the refinement and supply of wool grease to large customers; and
 - 115.2 the national market for the refinement and supply of wool grease to small customers.

Wool and synthetic carpets

- 116. Both Cavalier Bremworth and Godfrey Hirst manufacture and supply wool carpet.
- 117. New Zealand has historically had a strong affinity with wool carpets. At the time of the Norman Ellison Decision in 2007,43 the Commission was advised by carpet retailers that around 75% of carpets sold in New Zealand were woollen, with the balance being synthetic. Since then, we have been advised that there has been a trend towards synthetic carpets such that only about 20% to 25% of the carpet currently sold in New Zealand is woollen.⁴⁴
- 118. Carpet retailers⁴⁵ advised us that the switch away from wool carpets is due to technological advances which have led to improved synthetic fibres. The improved fibres are softer than previously and have characteristics superior to wool such as stain and crush resistance.
- 119. They further advised that it is commonplace for a customer to enter their store with a firm view to purchasing a pure wool carpet and leaving having acquired a synthetic carpet. 46 Steve Ferris, Head of Product at Flooring Brands Limited, advised us that synthetic and wool carpets are priced comparably at all price points. 47

^{42 [}

Cavalier Corporation Limited and Norman Ellison Holdings Limited (Commerce Commission Decision 628, 14 November 2007).

Interview with Flooring Brands, 11 February 2015.

Interview with Flooring Brands, 11 February 2015 and Interview with Carpet Mill, 12 February 2015.

⁴⁶ Ibid.

⁴⁷ Interview with Flooring Brands, 11 February 2015.

- 120. In the Norman Ellison Decision, the Commission acknowledged that while there was a degree of demand-side substitutability between non-carpet floor coverings and carpet, ultimately the imposition of a SSNIP meant that they fell outside the product market. We consider that this view still holds.
- 121. We consider that the market remains national in geographic scope.
- 122. To this extent, we consider that the relevant carpet market continues to be the national market for the manufacture, import and wholesale supply of wool and synthetic carpets.

The relevant markets

- 123. Therefore, for the purposes of analysing this application, we consider the relevant scouring markets are:
 - 123.1 the North Island market for the supply of wool scouring services for wool destined for export;
 - 123.2 the North Island market for the supply of wool scouring services for wool destined for domestic use;
 - 123.3 the South Island market for the supply of wool scouring services for wool destined for export; and
 - 123.4 the South Island market for the supply of wool scouring services for wool destined for domestic use.
- 124. We consider the relevant wool grease markets are:
 - 124.1 the national market for the refinement and supply of wool grease to large customers (the large customer wool grease market); and
 - 124.2 the national market for the refinement and supply of wool grease to small customers (the small customer wool grease market).
- 125. We also consider that there is a national market for the manufacture, import and wholesale supply of wool and synthetic carpets (the carpet market).

With the Acquisition

- 126. As noted above, CWH proposes to:
 - 126.1 close NZWSI's scours at Kaputone and Whakatu and sell the land and buildings at both sites:
 - 126.2 relocate NZWSI's scour lines at Kaputone and Whakatu to Cavalier's existing scouring sites at Timaru and Awatoto, respectively;
 - 126.3 decommission the scour line at Cavalier's Clive plant and sell the land and buildings.

Without the Acquisition

127. Cavalier has presented its competition analysis and net benefit analysis on the basis that in the absence of the Acquisition, each of Cavalier and Lempriere would run their wool scouring businesses independently of one another as a separate scouring entity. Their respective wool grease operations would also be independent of one another. We have confirmed this position with Cavalier and Lempriere.

Potential scouring plant closures

- 128. Godfrey Hirst submitted that in the scenario without the Acquisition, Cavalier would be likely to discontinue its scouring operations at the Clive site. 48 Godfrey Hirst's economic expert, Professor Graeme Guthrie, argued that the Clive site in isolation is not providing an economic return above that which could be obtained from sale of the site. 49 Professor Guthrie noted that, according to Godfrey Hirst's estimates, Clive is presently scouring around []% of wool currently processed in the North Island. As a result, he concluded that closing Clive would have a negligible effect on the total amount of wool scoured in the North Island by Cavalier. 50
- 129. Godfrey Hirst also submitted that it would be likely that Lempriere would discontinue its scouring operations at Kaputone. Similarly, some merchants have also suggested that they consider that it is possible that one of the scouring operations in the South Island could close within the next few years.

⁴⁸ Godfrey Hirst submission, 10 August 2015.

Professor Graeme Guthrie report, 9 August 2015

⁵⁰ Ibid

⁵¹ Ihid

Interview with Fuhrmann, 20 November 2014. Interview with H. Dawson, 19 November 2014.

⁵³ Cavalier submission, 9 September 2015.

⁵⁴ Ibid.

132.4 [.] 55

- 133. Based on figures provided by Cavalier, in 2013 Clive was used around [] days to scour [] tonnes of greasy wool. This amount equates to around [] that Cavalier scoured in the North Island in 2013. This is a [] days Clive was used for in 2010. The scoured in the North Island in 2013.
- 134. Financial records provided by Cavalier indicate that, on a standalone basis, the EBITD for Clive in 2013 was []. If Clive did not scour any wool during a one year period, forecasts provided by Cavalier indicate that its EBITD would be [] per year.
- 135. Notwithstanding the potential for Cavalier's North Island scouring volumes to fall (figures indicate that it scoured around [] tonnes in 2014),⁵⁸ Cavalier has said that the need for sufficient headroom in the peak periods remains with and without the transaction.⁵⁹ In Cavalier's view, all that changes under the proposed merger is that CWH would have access to additional capacity without needing to retain Clive, and hence the disposal. Absent the merger, Cavalier would not have access to that additional capacity and therefore the same considerations which have meant it maintains Clive would continue to apply.
- 136. Regarding Kaputone, Lempriere indicates that, should the [1.60

The Commission's view

- 137. Based on the information provided by Cavalier, we consider it likely that absent the merger Cavalier would retain its scouring plant in Clive and continue to run it in peak periods. Furthermore, even if Cavalier's North Island volumes were to fall to a point where Clive was not required for peak periods, retaining it would still provide an option of value to Cavalier. This is because of the potential for usage, either because of planned maintenance or emergency outages at Awatoto or if scouring volumes were to recover.
- 138. Likewise, based on the information provided by Lempriere, the Commission takes the view that it is unlikely that NZWSI would cease its South Island operations in the without Acquisition scenario. This is because, [], the likely returns would make this strategy profitable.

Competition analysis

- 139. In this section we assess whether the proposed Acquisition is likely to result in a substantial lessening of competition. The paragraphs that follow discuss:
 - 139.1 the degree of competitive constraint currently provided by NZWSI in respect of wool scouring;

⁵⁵ Cavalier submission, 9 September 2015.

⁵⁶ Application and supporting data provided by Cavalier.

At [5.49] of the Application.

Cavalier submission, 19 December 2014.

⁵⁹ Cavalier submissions 19 June 2015, 9 September 2015, 14 September 2015.

Interview with Lempriere, 4 June 2015.

- 139.2 the prospect of entry into wool scouring in New Zealand providing a constraint on CWH in its ability to increase wool scouring prices (or reduce quality of those services);
- the ability of wool merchants to constrain CWH by exporting, (or threatening to export), more greasy wool for scouring overseas, primarily in China; and
- 139.4 the likely impact of the Acquisition on the wool grease and carpet markets.

Wool scouring markets

- 140. Post-acquisition, NZWSI would be removed as an independent supplier of wool scouring services in all of the affected wool scouring markets. This would leave CWH as the only provider. If NZWSI would have otherwise provided a competitive constraint in these scouring markets, then the merger could provide CWH with enhanced market power.
- 141. As discussed above, depending on the level of competitive constraint provided by offshore scourers and/or the ability of wool merchants to export greasy wool, CWH could use any enhanced market power to raise scouring prices and/or lower its service quality including scouring standards or timeliness.
- 142. Any price rises or degradations in quality could be applied across all customers, or could potentially be targeted at those wool merchants who face fewer or more costly alternative sources for scouring services. For example, for those exporting wool to Europe or supplying it to domestic users, the scouring services in Asia may not be a suitable alternative.
- 143. This is because of the logistical problems and extra costs associated with re-exporting wool from Asia to Europe or back to New Zealand. The extra costs and difficulty associated with ensuring scouring services in Asia are of sufficient quality could also be a barrier to using wool scours in Asia as an alternative.

Existing competition – does NZWSI currently provide a competitive constraint?

144. To determine whether the transaction would increase market power and have the effect of substantially lessening competition in the scouring markets, we have considered whether NZWSI currently provides a competitive constraint in these scouring markets. We have considered the current competitive dynamics because we consider that these are likely to continue unchanged under the counterfactual. Our conclusion is that NZWSI provides a competitive constraint on Cavalier.

The parties' views

145. Regarding the domestic competitive constraint from NZWSI, Cavalier has pointed to the fact that there is little evidence of switching between Cavalier and NZWSI by customers, and that NZWSI's share of the commission scouring sector, (including greasy exports and excluding self-supply by NZWSI)⁶¹ is relatively low, at around [].⁶² Cavalier and NERA argue that these

NERA's view is that greasy exports should be included in an assessment of the market because overseas scours are a competitive constraint on domestic scours. NERA further argues that NZWSI's scouring volumes relating to its own merchant activity should be excluded because these volumes are effectively outside of the commission scouring market.

two facts when taken together imply that it is not NZWSI that is currently the main constraint on Cavalier's pricing. Instead, NERA's view is that greasy exports and the ability to increase those exports to scours offshore is the main constraint (discussed below).

146. NZWSI advised that its Whakatu wool scour []. 63
[] In the South Island,
[] 164

Others' views

147. When it sold its wool scours to interests associated with Cavalier in 2009,⁶⁵ Godfrey Hirst negotiated a scouring agreement with Cavalier which included
 []. This applies to wool owned by merchants that is scoured

by Cavalier on behalf of Godfrey Hirst (Godfrey Hirst does not itself purchase greasy wool for scouring). The agreement sets out that Godfrey Hirst

]

148. Godfrey Hirst advised us⁶⁷ that

1.

149. Godfrey Hirst said that

]. However, if the merger proceeds, this option will no longer be available to Godfrey Hirst. 68

- 150. Fuhrmann, a wool merchant, advised us that when negotiating with Cavalier the existence of NZWSI acts as a constraint. Fuhrmann noted that it has previously scoured with NZWSI and Cavalier knows that there is a possibility it could shift back.⁶⁹
- 151. Other merchants indicated that they do not currently consider scouring with NZWSI because it is a direct competitor. However, some suggested that they would do so if Cavalier were to raise its prices substantially. 1

]

NERA submission, 13 July 2015.

Interview with Lempriere and NZWSI, 19 November 2014.

Lempriere submission, 16 April 2015.

David Ferrier and/or New Zealand Woolscourers Limited and Cavalier Wool Holdings Ltd and Godfrey Hirst NZ Limited (Commerce Commission Decision 666, 6 March 2009).

^{°° [}

⁶⁷ Interview with Godfrey Hirst, 3 December 2014.

Interview with Godfrey Hirst, 3 December 2014.

⁶⁹ Interview with Fuhrmann, 20 November 2014.

⁷⁰ []

The Commissions' view

- 152. Our assessment included reviewing our findings in Decision 725. In that Decision, the Commission considered that despite NZWSI's limited commission scouring (the majority of its scouring being for its own wool merchant business), NZWSI placed an indirect but real constraint on Cavalier.
- 153. At the time of Decision 725, NZWSI's commission scouring work accounted for 13.3% of its North Island scouring and 25% of its South island scouring volumes. This amounted to approximately 6.3% and 12.8% shares of North and South Island commission scouring respectively.⁷²
- 154. In the year ending 30 June 2014 NZWSI's commission scouring work accounted for [] of its North Island scouring and [] of its South Island scouring. This amounts to approximately [] and [] shares of North and South Island commission scouring, respectively. This would suggest that since 2011, NZWSI has [].
- 155. The Commission remains of the view expressed in Decision 725 that NZWSI's commission scouring business places a real constraint on Cavalier in respect of wool scouring and that with the merger that constraint would be lost.

Potential post-merger competitive constraints on CWH

- 156. Having determined that the merger would eliminate an existing competitive constraint within the relevant scouring markets, the Commission then considered whether there would be other factors that would constrain CWH from acquiring market power. The two potential constraints are:
 - 156.1 potential entry by a new scouring operator/s; and
 - 156.2 switching by merchants away from domestic scouring and towards greater exports of greasy wool.

Would potential entry constrain CWH?

- 157. In the Commission's view, new entry into the various scouring markets would be possible after the merger. However, we consider that CWH would likely be able to increase prices by up to 20% before the threat of entry would be likely to provide a competitive constraint. That is to say, we consider it likely that a potential entrant would only enter the market if the merged entity raised the price of scouring by more than 20% over current levels.
- 158. In assessing whether a merger (whether between competitors or otherwise) would be likely to have the effect of substantially lessening competition, we assess whether, if prices increase, existing competitors would expand their sales, or new competitors would enter and effectively compete with the merged firm.
- 159. We assess whether entry by new competitors or expansion by existing competitors is likely to be sufficient in extent and occur in a timely fashion to constrain the merged firm and prevent a substantial lessening of competition. This is referred to as the 'LET test'.

-

At footnote 39 of Decision 725.

- 160. The LET test is satisfied when entry or expansion in response to a price increase or other exercise of market power is Likely, sufficient in Extent and Timely enough to constrain the merged firm.
- 161. The obstacles to entry and expansion that firms face (entry and expansion conditions) are relevant to the LET test.
- 162. As in Decision 725, the Commission considered a new entrant into a wool scouring market would need to secure:
 - 162.1 an appropriate site for a scouring plant proximate to a port;
 - 162.2 the relevant resource consents;
 - 162.3 a scouring plant; and
 - 162.4 access to sufficient quantities of wool.
 - 163. Below we outline the views and information on these matters put forward by the parties and others.

Production site with necessary consents

- 164. A key requirement for entry is an appropriate site for a new scouring plant. It would necessarily need to be located at the centre of wool production in each island and be proximate to an export port (most likely Hawke's Bay in the North Island and Canterbury in the South Island). An appropriate site requires the necessary resource consents, including water supply and effluent discharge.
- 165. CWH submits that the sites identified in Decision 725 remain available. Further, it says there are now additional sites available in Timaru due to the council rezoning some industrial land. It estimates that suitable land could be acquired for around [].73
- 166. We note that as part of the transaction restrictive covenants will be placed on the Whakatu, Kaputone and Clive sites which will prevent them from being used for wool scouring for 50 years.
- 167. When we asked Cavalier why it had included the restrictive covenants in the agreement for sale and purchase, Cavalier responded:⁷⁴

The placing of covenants on the CWH / NZWSI sites is not intended to prevent new entrants in the wool scouring market (nor will it have this effect), but rather reflects the parties' desire not to give such a new entrant an advantage.

The parties have each invested significant time, effort and money in each of the sites to set them up in a manner that reflects the party's belief is best for scouring. While the plant will be removed (and sold or used overseas), the parties do not want to give a new entrant the advantage of being able to start off with buildings that are the product of CWH and NZWSI's

⁷³ At [19.6] and [19.7] of the Application.

Cavalier submission, 19 December 2014.

efforts to optimise for wool scouring. As Godfrey Hirst have previously threatened to enter the wool scouring market it is not unnatural that CWH would not want to give it, or indeed any other new entrant, a step up.

- 168. We asked each of Hawke's Bay Regional Council (HBRC) and Environment Canterbury Regional Council (ECRC) whether in their view sites are available that would be consented for a greenfield wool scouring operation.
- 169. The HBRC advised that it has a Regional Resource Management Plan that sets out the activities that can be carried out on land in its catchment.⁷⁵
- 170. HBRC told us that in its view there is land available in HBRC's catchment that would likely gain the consents required for a wool scouring operation. These consents include water, waste discharge and air discharge consents.
- 171. In addition, Peter Whiteman of Segard Masurel advised us that he "didn't blame Cavalier for putting covenants on the sites" and that he did not think they would deter any entry that might occur. Mr Whiteman told us that he is aware of former meat processing plants (particularly in Napier) that would be suitable for a scouring operation.⁷⁶
- 172. Similarly, ECRC advised us that in its view, because they are proximate to ports, the best locations in the ECRC catchment for a greenfield wool scouring operation are Lyttelton and Timaru.⁷⁷
- 173. ECRC advised that in its view there are a number of suitable sites available, particularly in Timaru, that would likely gain the requisite resource consents.

Scouring equipment

- 174. Entry into the wool scouring industry would require amongst other things, the availability of specialised plant and equipment. This equipment can be purchased new from Timaru based engineering company, ANDAR Holdings Limited (Andar), and Chinese manufacturers, or potentially second-hand from overseas (the Clive plant will either be sold []).
- 175. In the present application, Cavalier submits that total plant costs could be around NZ\$[] using new equipment.
- 176. James Irvine, ⁷⁸ former owner and managing director of Andar, considers that he could commission a new wool scouring operation including land, buildings and plant in around six months at a cost of around NZ\$10 million. ⁷⁹

⁷⁵ Interview with Hawke's Bay Regional Council, 11 December 2014.

⁷⁶ Interview with Segard Masurel, 24 November 2014.

Interview with Environmental Canterbury Regional Council, 26 January 2015.

James Irvine is the former owner and managing director of ANDAR Limited (Andar), and was with Andar for over 20 years. Andar is an engineering company in the South Canterbury region. It is the primary supplier of wool scouring equipment in New Zealand. Since 2012 Mr Irvine has been designing, building, and installing wool scouring machinery in China and Malaysia under his own name.

Interview with James Irvine, 17 December 2014.

Access to sufficient quantities of wool

- 177. A potential obstacle for a new entrant would be securing sufficient quantities of wool to ensure the necessary capacity utilisation for an economic wool scouring operation.
- 178. We previously noted that the size of the wool clip in New Zealand is continuing to decline as sheep numbers reduce. However, it is conceivable that a new entrant could be a wool merchant, or group of merchants, perhaps combined with a downstream user such as Godfrey Hirst, such that the entrant could secure enough wool for an economic scouring operation through its own wool trading and/or wool purchasing arms.
- 179. As discussed below in the likelihood section, industry expert James Irvine, ⁸⁰ considers that to be profitable a new entrant would need to scour 15,000 to 16,000 tonnes of wool annually per scour (ie in each island). On a national basis, the total wool clip is around 164,000 tonnes and total domestic scouring is [] tonnes. Of this, Segard Masurel accounts for approximately [] tonnes (ie, [] of total scouring purchases). The next three [] independent merchants, Bloch & Behrens, H Dawson and Fuhrmann's, all scour approximately [] tonnes to [] tonnes each. ⁸¹ Given that these merchant scouring purchases are split between both islands, entry would require two or more merchants combining in each island.

Required rate of return and the profitability of entry

- 180. Modelling provided by NERA on behalf of Cavalier and adjusted by the Commission suggests that entry would be profitable with a price increase of 20% if initial capital expenditure costs (including plant, land, buildings and working capital) were [], the entrant received an after-tax rate of return of 15%, the average wool grease price did not exceed [] per kg, and the entrant's volumes decreased by 1% per annum. 82
- 181. Similarly, James Irvine advised us that in his view, entry is unlikely at price increases of less than \$0.05 per kg of greasy wool. This would constitute a 15% increase at current prices. However, "payback" models Mr Irvine has designed to aid with selling wool scours suggests that a price increase of around 20% above current prices would allow for profitable entry. 83
- As noted above, according to Mr Irvine, to enter on a commercially viable scale, a new entrant would need to scour around 15,000 16,000 tonnes of wool per annum to break even. His amount constitutes around []% of total scouring volumes in the North Island and []% in the South Island. He suggested that a 20% price increase would be sufficient to make entry profitable by a comfortable margin within a relatively short timeframe provided the entrant was guaranteed volumes of around 20,000 tonnes per annum. His scale is a new entrant was guaranteed volumes of around 20,000 tonnes per annum.

2227082.1

Interviews with James Irvine, 17 December 2014 and 11 March 2015.

NERA submission, 22 October 2014.

This modelling also assumed the plant would achieve a volume of 20,000 tonnes within two years. It also assumed an exchange rate of NZ\$1:US\$0.8, implying a wool grease price of [] per kg. Exchange rates lower than this level (such as the current rate around NZ\$1:US\$0.66) increase the profitability of entry, as returns from wool grease exports are increased. The 1% decline in the entrant's volumes is based on the recent trend in the total wool clip.

Interviews with James Irvine, 17 December 2014 and 11 March 2015.

⁸⁴ Ibid.

⁸⁵ Ibid.

- 183. NERA also point to the higher current wool grease prices relative to those used in their model and growing demand for products made from wool grease, which they believe Mr Irvine has not considered, as alternative revenue streams when considering the question of entry. 86 NERA and Cavalier consider [
 -] wool grease prices remain firm into the future.⁸⁷ This would make entry more likely relative to Mr Irvine's assessment outlined above.
- 184. Godfrey Hirst's economic expert, Professor Graeme Guthrie, argued that the post-tax 15% rate of return used in the NERA entry model is too low. He referred to theoretical, survey-based, and econometric evidence that suggests that a potential entrant would require a higher post-tax rate of return (ie, the hurdle rate). 88
- 185. Professor Guthrie argued that this is a declining industry as evidenced by the falling wool clip, and the risk that an entrant may not have access to a sufficient volume of wool makes it plausible that someone considering entering into this industry would require a higher rate of return. He concluded that a 20% rate of return is a plausible hurdle rate. As a result, he concludes that a price increase of at least 25% would be required to trigger entry.
- 186. In response NERA pointed out that one of the studies that Professor Guthrie referred to uses nominal rates of return while the entry model is based on real rates, which are lower. ⁸⁹ Once this adjustment is made, NERA considers that the real rates of return that the survey respondents reveal typically do not exceed 15%.
- 187. Direct Capital, one of the shareholders of Cavalier also responded to Professor Guthrie's views by saying that required rates of return could vary based on the type of investor. In the present context, the likely potential entrant would be a group of merchants. For merchants contemplating entry into the scouring market, the required rate of return could be significantly lower than for a financial investor. This is because they would be able to effectively guarantee sufficient volume of wool for scouring, thus reducing one of the major risks of establishing a scour, which would be not attracting a sufficient volume of wool. 91
- 188. Direct Capital provided data regarding the cost of capital from 2010, which was when it acquired shares in Cavalier. At the time, it applied a 13.84% post-tax cost of capital. This was inclusive of an investor specific risk-premium over and above commonly used risk-premia for listed equities. 92 As Direct Capital is a financial investor, a group of merchants may require a lower return as they would be able to control volumes.

⁸⁶ Cavalier submission, 21 April 2015.

⁸⁷ Ibid

Professor Graeme Guthrie reports, 21 April and 8 May 2015.

NERA submission, 9 June 2015.

The view that merchants would be the most likely entrants was put forward by several merchants, including

[]. Based on data the Commission obtained from the parties concerning the merchants shares of scouring volumes, the Commission considers that entry in the North Island would require [] and entry in the South Island []. NERA submission, 22 October 2014. NZWSI customer information, 3 November 2014.

Direct Capital submission, 19 June 2015.

⁹² Ibid.

The Commission's view on entry requirements

- 189. The Commission considers that there are sufficient alternative sites for entry to occur in either island based on evidence provided by the parties. We also place weight on the feedback obtained from the respective Regional Councils regarding the likely ability of a new entrant to obtain the necessary resource consents. Similarly, we consider that the acquisition of a suitable scouring plant would not be problematic based on evidence provided by industry experts.
- 190. To ensure there is sufficient wool for viable entry, it is the Commission's view that[]. This is based on the current shares of scouring purchases.
- 191. The Commission has considered all of the above evidence and responses from parties and is of the view that a 15% post tax required rate of return for a potential entrant is a reasonable assumption to make when modelling entry. Based on the evidence provided by merchants and the parties, we consider that any entrants would be likely to be a group of merchants rather than a separate entity not already involved in the wool sector. Because of the ability of merchants to acquire and commit volumes of wool for scouring, they would not face the same business risk that a separate, independent entity would face. We also consider that the evidence provided by NERA and Direct Capital regarding typical required rates of return not exceeding 15% is persuasive. Therefore, we consider that there is sufficient justification for using the 15% post-tax required rate of return.

The LET test

192. As set out above for market entry to be a sufficient constraint, entry of new participants in response to a price increase or other manifestation of market power must be likely, sufficient in extent and timely.

Likelihood

- 193. Entry or expansion must be likely. The mere possibility of entry or expansion is insufficient.
- 194. The likelihood of entry or expansion depends on whether firms can profitably enter or expand the market in light of any entry and expansion conditions.
- 195. There is now a long history of exit and rationalisation in the wool scouring industry. In addition, sheep numbers have declined substantially in recent years.
- 196. In Decision 725, we considered that Segard Masurel was a credible and likely entrant.
- 197. Segard Masurel advised us that if scouring prices were increased to sufficiently high levels, Segard Masurel would "have to" enter wool scouring "at some point". 93 Segard Masurel's parent company (which has global operations in the wool industry) operates a wool scour in South Africa and therefore has wool scouring expertise.
- 198. However, Mr Whiteman stated that Segard Masurel would not consider entry unless prices increased by []%, and []. He

⁹³ Interviews with Segard Masurel, 24 November 2014 [].

said that it would not be its wish to enter but would consider it out of necessity if need be. The operation it would commission would be a "boutique type scour" for its own volumes and perhaps for another merchant.⁹⁴

199.	We note that Segard Masurel is the [] wool merchant in New Zealand and is Cavalier's
	[]. In 2013 it sold around	I [] of scoured wool nationwide and also sold
	around [] tonnes of greasy wool. Its to	tal wool exports (including greasy wool) accounted
	for around [] of all New Zealand wool e	xports. 95 Mr Whiteman considered that it may be
	necessary to []. ⁹⁶ Given Segard Masurel's [
]	

- 201. Two parties told us that they thought that Segard Masurel and Godfrey Hirst would be the most likely to enter wool scouring in the event that CWH exercised any market power that it had gained.⁹⁹
- 202. In Decision 725, we considered Godfrey Hirst was a potential entrant. When we interviewed Godfrey Hirst in the course of this investigation, Godfrey Hirst advised us

 [
]. 100 As outlined in paragraph 56, Godfrey Hirst's own volumes of wool are [
] than in 2011. [
] It mentioned, however,

 [
]. 101

 203. However,
 [
- 204. The Commission has also reviewed the entry modelling provided by NERA on behalf of Cavalier. This modelling indicates that entry would be unlikely to be profitable with a price increase of 5% if initial capital expenditure costs (including plant, land, buildings and working

- capital) were as low as [], the entrant required after-tax rate of return of 15% and the average wool grease price did not exceed [] per kg. 103
- 205. In the Commission's view, entry would be more difficult than at the time Decision 725 was decided because any potential entrant would be seeking to acquire market share in smaller markets. The total wool clip has decreased by 12% since 2010 and the total volume of wool scoured in New Zealand has decreased by [] over the same period.
- 206. Furthermore, in recent years there has been a continued global shift of the manufacture of wool products to Asia, in particular China, while at the same time the quantity and quality of the available scouring capacity in that region has increased. Over time this could further reduce the demand for clean wool from New Zealand and could lead to increases in greasy exports. Similarly, the growing substitution of wool products for synthetics, particularly by domestic carpet manufacturers, would continue to reduce the demand for clean wool and therefore also reduce the attractiveness of future entry.
- 207. These factors, combined with conservative assumptions about the price of wool grease, the exchange rate, and a declining wool clip, imply that there is a real chance that entry may only be profitable if there were a 20% increase in prices post-merger. 107
- 208. Therefore, the Commission considers the merged entity would be unlikely to have an incentive to raise scouring prices by more than 20% based on the potential for such an increase to trigger entry.

Extent

- 209. Entry or expansion must also be of a sufficient extent to constrain the merged firm and prevent a substantial lessening of competition. Entry or expansion may be of sufficient extent even if that entrant or existing competitor remains smaller than either of the merging firms pre-merger.
- 210. In Decision 725 we considered that a likely minimum commercial scale of entry would be one 2.4 metre wide scour line. Illustrative of such a potential effect were Cavalier's two Hawke's Bay 2.4 metre wide scour lines each of which was processing at that time approximately [] tonnes of greasy wool per annum, or about [] of the North Island clip at that time.
- 211. James Irvine informed us during our current investigation, that a new entrant in New Zealand would be more likely to install a 3.0m line. 108 However, we consider that the size of the scour

¹⁰⁴ [

]

NERA Submission, 22 October 2014. This modelling also assumed the plant would achieve a volume of 20,000 tonnes within two years with no decrease in scouring volumes over a 20 year time period. It also assumes an exchange rate of NZ\$1:US\$0.73, implying a wool grease price of US[] per kg.

Interview with James Irvine 17 December 2014. At Executive Summary and [15.12 – 15.31] of the Application. Interview with Cavalier, 13 November 2014.

¹⁰⁶ Interviews with Carpet Mill 12, February 2015, and Flooring Brands, 11 February 2015.

These assumptions include an international wool grease price of US\$[] per kg, a relatively strong exchange rate of NZ\$1:US\$0.80 and a continued reduction in the wool clip of 1% per annum.

would be dependent on the volumes of wool available to a new entrant. Assuming a minimum volume of 15,000 tonnes per annum scoured using a 2.4 metre scour, entry using such scours in each island this would reduce CWH's market share in both islands by more than []%. The Commission considers that entry of this extent would be sufficient to discipline any substantial lessening of competition.

Timely

- 212. Entry or expansion must also be likely to occur within a reasonably short time period following a price increase or other exercise of market power in order for it to constrain the merged firm and prevent a substantial lessening of competition.
- 213. As discussed above, Mr Irvine advised the Commission that he considers he could have a new wool scour fully operational in around six months. This would be after the decision had been made to enter, financing arranged, consents obtained and so on. ¹⁰⁹ Godfrey Hirst submitted that 12 months would be a minimum timeframe for entry and 18 months would be more likely. ¹¹⁰
- 214. The Commission's view is that accounting for these factors, if entry were to occur, it would be likely to occur within one to two years.

Conclusion on the LFT Test

- 215. Despite the fact that entry could occur to a sufficient extent and in a timely manner, the Commission's view is that the LET test is not met. This is because we cannot be satisfied that entry would be likely to occur without a 20% increase in wool scouring prices. ¹¹¹ We note that in Decision 725, based on the evidence before us at that time, we considered a price increase of more than 5-10% would be required before entry occurred.
- 216. We consider that given the changes in the wool scouring market since the previous Decision, primarily the decline in the wool clip and associated decline in domestic scouring, entry is unlikely to occur unless scouring prices were to increase by around 20%.

Would the threat of increased exports of greasy wool constrain CWH?

- 217. Given that the Commission does not consider that entry would discipline a substantial lessening of competition post-merger, we have considered whether the threat of merchants switching to exporting a greater amount of wool sales to greasy exports.
- 218. Our view is that we cannot be satisfied that the threat of increased greasy exports would discipline a substantial lessening of competition. While we consider greasy exports would provide some constraint on prices, we consider that the maximum likely price increase postmerger could be as high as 15% for wool destined for export.
- 219. For wool destined for domestic use by Godfrey Hirst, we consider that the likely constraint on scouring prices post-merger would be []. We

¹⁰⁸ Interview with James Irvine, 17 December 2014.

¹⁰⁹ Interview with Environment Canterbury regional Council 26 January 2015.

Godfrey Hirst submission, 21 April 2015, see paragraph 150.

¹¹¹ Interview with Segard Masurel, 24 November 2014.

consider that this threat is only likely to constrain an increase in scouring prices of 25% or higher. For other domestic users, primarily Cavalier Bremworth, we consider that a likely price increase would be minimal.

- 220. In reaching these conclusions, we have considered four key factors:
 - 220.1 whether overseas scours have the ability and capacity to scour more of the wool produced in New Zealand;
 - 220.2 what price increase would cause merchants to switch to more greasy exports and whether that increase varies depending on the ultimate destination of the wool;
 - 220.3 whether CWH would have the ability to price discriminate on the basis of either the ultimate destination of the wool (eg, overseas or domestic use) or the type of merchant (eg, 'clean export only'); and
 - 220.4 whether merchants' incentives to increase greasy exports if scouring prices were to increase would be affected by merchants' ability to pass scouring cost increases through to either downstream customers (wool users) or upstream wool growers.
- 221. The various industry players' views on each of these matters are outlined below, along with our findings.
- 222. We also considered any impact from exchange rate fluctuations on constraint from greasy exports as well as overall industry trends that are relevant to the constraint provided by increased exports of greasy wool.

Industry trends

- 223. During our investigation, we heard from a number of industry participants that China's demand for wool is increasing. This is backed up by the data which shows that over one-third of clean wool exports were exported to China in 2014 (28,890 clean tonnes). This is a 58% increase in clean exports to China since 2010, when it accounted for one-fifth of total clean exports (18,288 clean tonnes). This is a sizeable proportion of total scoured volumes and an amount that could substantially affect the profitability of scours should it be lost to greasy exports.
- 224. By way of comparison, clean exports to China now exceed clean exports to the European Union (28,713 clean tonnes in 2014), which have fallen by around 17% since 2010 (34,704 clean tonnes). Greasy exports to China have also increased since 2010 by over 7%, ie, around 2,600 tonnes.¹¹⁵
- 225. Furthermore, the Commission understands that the additional transport costs of exporting greasy wool are relatively insignificant and would not present a substantial barrier to

For example: Interview with Fuhrmann, 20 November 2014. [].

Beef + Lamb New Zealand Economic Service, for year ended 30 June 2014. Note one clean tonne is approximately equal to 75% of a greasy tonne.

Beef + Lamb New Zealand Economic Service, for year ended 30 June 2010.

Beef + Lamb New Zealand Economic Service. 2010 total greasy exports 36,142 tonnes; 2014 total greasy exports 38,801 tonnes.

increased greasy exports.¹¹⁶ Greasy wool is pressed into bales in the same manner as clean wool; with the result being that a container of greasy wool bales will provide around 80% to 85% of the amount of wool as a container of clean wool bales. This results in an additional freight cost of greasy wool in the order of [].¹¹⁷

226. The Commission also recognises that the Chinese scouring industry poses a significant long term competitive threat to the domestic industry in New Zealand. We consider that the recent experience of the Australian scouring sector is informative in this regard.

The Australian experience

227. In assessing the ability of China to take on increased scouring of New Zealand wool, the Commission considers that the recent history of the Australian wool scouring industry is instructive. The size of the Australian wool scouring industry has been severely reduced by competition from Chinese wool scours: 118

It has become increasingly apparent that as China, Australia's biggest wool trading partner increases its market dominance, their continued reluctance to purchase processed wool has resulted in wool processing in Australia diminishing each year. The processing of scoured wool in Australia has declined every year for the last 8 years which has resulted in a significant over capacity of wool scouring equipment in Australia. This ... has made our scouring business in Western Australia unsustainable and as a result has forced us to take this unfortunate decision (to close Jandakot's wool scouring operations in Western Australia).

- 228. The suddenness of the decline in the Australian industry mentioned by Jandakot is illustrated below:
 - 228.1 In 1995 there were 25 wool scouring sites in Australia scouring about 600,000 greasy tonnes per annum. This constituted 82% of the total Australian wool production of 730,000 tonnes per annum.
 - 228.2 In 2009 there were only three remaining commercial wool scouring sites in Australia processing about 54,000 greasy tonnes per annum (14% of total Australian wool production of about 400,000 tonnes per annum). This constituted a 91% reduction in Australian scouring.
- 229. Cavalier considers that because the New Zealand scouring industry has rationalised itself by progressively removing overcapacity (unlike the situation that prevailed in Australia), it has so far survived the rise of the low cost Chinese wool scouring industry, but the threat of low cost Chinese scouring services remains.¹¹⁹
- 230. Although the Australian experience may be differentiated to some extent based on the higher proportion of fine wool in the wool clip compared to New Zealand, ¹²⁰ the Commission considers that the developments in Australia are illustrative of the competitive constraint provided by scouring in Asia in general, and China in particular.

2227082.1

¹¹⁶ Interview with Segard Masurel, 11 March 2015. Interview with Simon Curtis, 15 July 2015.

Ibid. This additional cost equates to around [] cents per kilogram. Segard Masurel informed us that transport costs for wool to China are around [].

Statement by Mr Lindsey Mitchell, Managing Director, Jandakot Wool Washing Pty Limited, January 2009.

¹¹⁹ At [5], [9], [15] of the Application. Cavalier submission, 21 April 2015.

This makes more of Australia's wool clip suitable for textiles, of which China is major manufacturer.

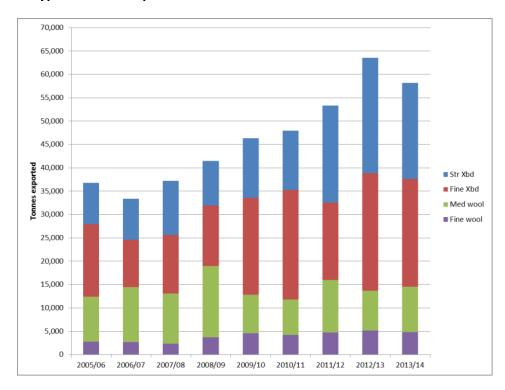
Is there sufficient capacity overseas to scour more New Zealand wool?

231. For greasy exports to provide a constraint on CWH's ability to increase prices it must first be the case that there is sufficient scouring capacity overseas to take more New Zealand wool. Where overseas scouring is available and is to be used by merchants as a substitute for domestic scouring, this overseas capacity must also have the ability to scour New Zealand wool, the majority of which is coarse wool, to be sufficiently substitutable for domestic scouring.

The parties' views

- 232. In its application, Cavalier asserts that there is more than sufficient capacity in China to process increased greasy wool imports. 121 It also points to a large new wool scour in Malaysia, Compass Wool Processors (CWP), that it considers could also be utilised for scouring New Zealand wool. Cavalier's view is that offshore scours are now willing and able to scour a wider range of wool types than previously, including New Zealand cross-bred wool. 122
- 233. Cavalier provided the following chart which shows that a significant amount of New Zealand wool exported to China is coarse (strong) wool, indicating that the Chinese wool industry uses all sorts of wool, not just fine wool.

Figure 1: Types of wool exported from New Zealand to China¹²³



At Executive Summary and [15.12 – 15.31] of the Application. 10 June 2015 Conference transcript.

Executive Summary of the Application and interview with James Irvine, 17 December 2014.

From Beef + Lamb New Zealand Economic Service statistics.

- 234. Cavalier also stated that there is substantial scouring capacity in other international markets, including the United Kingdom and elsewhere in Europe. 124
- 235. Additionally, NERA submitted that [] lis over a period of increased aggregation in the scouring sector, NERA's view is that this reflects an increased competitive constraint from overseas scours. NERA also provided a partial analysis of Cavalier's costs, suggesting that []. lie Cavalier has pointed out that the top five destinations for clean wool exports also receive greasy exports from New Zealand. lie Cavalier has pointed out that the top five destinations for clean wool exports also receive greasy exports from New Zealand. lie Cavalier has pointed out that the top five destinations for clean wool exports also receive greasy exports from New Zealand.
- 236. NZWSI submitted information indicating that in 2014, China imported around 280,000 tonnes of greasy wool and, combined with domestic wool production, scoured around 700,000 tonnes. ¹²⁸ NZWSI also estimated that New Zealand accounts for around 2% of the global production of fine wool, around 12% of global production of medium wool, and around 17% of the global production of coarse wool. ¹²⁹
- 237. NZWSI submitted that these figures indicate that a substantial increase in greasy exports from New Zealand would constitute a relatively minor change in global trading patterns. NZWSI also stated that, together with the information provided by Cavalier, there is substantial scouring capacity in Asia and elsewhere (as outlined above), and this illustrates how there are unlikely to be substantial constraints in terms of scouring capacity overseas should merchants wish to increase greasy exports.

Godfrey Hirst's views

- 238. Godfrey Hirst submitted that exports of greasy wool are unlikely to increase because there is insufficient scouring capacity in China. Godfrey Hirst stated that New Zealand scours offer pre-scour blending and machining of greasy wool, whereas overseas scours do not have such equipment and do not offer the same level of service. 131
- 239. In relation to scouring capacity in Malaysia, Godfrey Hirst told us that it considers that CWP scours fine wools only. However, in our interview with Mr Irvine, he advised us that he is presently working at CWP and that the CWP scour can switch from processing fine to coarse wool simply by changing a computer setting. In respect of the Chinese scours, he said that they too can process coarse wool by "changing a few speeds". 133

¹⁰ June 2015 Conference. Cavalier submission, 19 June 2015.

NERA submission, 21 April 2015.

¹²⁶ Ibid at [2.4.3].

¹²⁷ Cavalier submission, 19 June 2015.

NZWSI submission, 19 June 2015.

NZWSI submission, 19 June 2015. Source of data: International Wool Textile Organisation 'Market Information' 2014 Edition.

Godfrey Hirst submission, 21 April 2015.

Godfrey Hirst submission, 10 August 2015. Godfrey Hirst interview, 3 December 2014.

Godfrey Hirst submission, 21 April 2015.

¹³³ Interview with James Irvine, 17 December 2014.

Others' views

- 240. In contrast to Godfrey Hirst's view, no other party submitted that there is insufficient scouring capacity in China, but one merchant did consider that China scours largely fine wools and would not necessarily cope with New Zealand's coarse wools. 134
- 241. Scouring designer James Irvine told us that there is presently excess wool scouring capacity in China. 135 [] indicated that there are likely to be wool users located in China that possess scouring plants as 'add-ons' to their current manufacturing operations. 136 These wool users, which include yarn spinners or top makers, would typically import clean wool from sources such as New Zealand when wool grease prices are low, but switch to importing greasy wool when wool grease prices are high.
- 242. [] buyer of scouring services, considered that there was a substantial capacity for increasing greasy exports to China, particularly in the short term, if the return from greasy exports was sufficiently attractive. 137 While this capacity would exist in the short term, [] considered that a longer term increase in greasy exports in China would need to be coupled with increased investment in more environmentally friendly scouring operations given the prevailing political concerns with the sector in China.

The Commission's view

- 243. The Commission considers that there is sufficient capacity for overseas scours to scour a greater amount of New Zealand wool. We consider that excess capacity within China and the ease at which scouring services there could be provided suggests that there are unlikely to be significant capacity constraints to undertake additional scouring in China.
- 244. China is currently the largest export market for New Zealand wool. In the year ending June 2014, about half of New Zealand's wool clip was exported to China. About 48% of those exports were in greasy form, implying that around one quarter of New Zealand's total wool clip is scoured in China. China is the destination for over 80% of the greasy wool exported from New Zealand. Table 3 sets out the changes in these figures between 2010 and the present.

2227082.1

_

¹³⁴ Interview with John Marshall, 20 November 2014.

¹³⁵ Interview with James Irvine, 17 December 2014.

^{136 []} 137 []

Table 3: Greasy wool exports to all countries in 2010 and 2014 (includes slipe wool)

	Greasy wool exports		
	Year ended 30/6/10*	Year ended 30/6/14	
Tonnes			
North Island	16,500	16,500	
South Island	26,515	27,976	
Total New Zealand	43,015	44,476	
% of wool clip			
North Island	9%	10%	
South Island	14%	17%	
Total New Zealand	23%	27%	

Source: Beef + Lamb New Zealand

- 245. As can be seen in Table 3, while the volume of greasy wool exports has remained at around the same level as in 2010, given the decrease in the total wool clip, the overall proportion of wool exported greasy has increased slightly.
- 246. Further, even though we have heard mixed views on the ability for Chinese and/or Malaysian scours to scour New Zealand coarse wool, the parties we have spoken to that have direct experience with the Chinese and Malaysian scours generally believe the ability is present in both China and Malaysia. 138

What price increase would cause merchants to switch to more greasy exports?

247. Where there is sufficient scouring capacity available offshore to take increased greasy exports, a key consideration is how much domestic scouring prices would need to increase by before scouring overseas would become a suitable alternative to domestic scouring.

The parties' views

- 248. Cavalier submitted that should the merged entity increase its scouring price, merchants would export more greasy wool. Any such greasy exports would either be sold directly to customers that would be responsible for scouring or the merchants would oversee commission scouring themselves, for instance in China or Malaysia. Cavalier submitted that this would render a significant price increase unprofitable. 140
- 249. Cavalier argued that the risk of exporters diverting a proportion of their present scouring volumes to China as greasy wool would act as a constraint on Cavalier's pricing postmerger. Any such diversion of volumes would cost Cavalier's currently profitable scouring business. In support of this argument, Cavalier submitted that, []. 142

^{*} Indicative figures used in Decision 725

See paragraphs 238 to 242 above.

At [26.6] of the Application.

NERA submission, 22 October 2014.

At Executive Summary of the Application.

At [15.34] of the Application.

- 251. To estimate the level of constraint that overseas scours may provide, NERA provided a Cournot simulation model. 146 This modelling assumed that New Zealand scours are in direct competition with overseas scours. Overseas scours were included in the model as one competitor that scours all the wool that is exported greasy from New Zealand. This let NERA simulate the effects on scouring prices caused by a merger of the two New Zealand scours. The simulated price increases are []% for the North Island and []% for the South Island.

Godfrey Hirst's view

- 252. Godfrey Hirst considers that the constraint provided by the ability of merchants to switch to increased greasy exports may be relatively weak. They have suggested that scouring prices may need to rise by [] before merchants would consider abandoning scouring in New Zealand and instead export more greasy wool. This is because scouring overseas would provide merchants with less control over the scouring process and less ability to react to scouring issues, for instance by adjusting wool blends. 148
- 253. Godfrey Hirst also indicated that scouring overseas would be problematic in terms of ensuring that scouring services were of sufficient quality and scourers were able to provide timeliness of supply. 149
- 254. In relation its own requirement for clean wool for its domestic carpet manufacturing business, Godfrey Hirst has claimed that, given the substantial costs of offshore scouring and current market conditions (eg, wool prices and exchange rates), it could be subject to a large increase in scouring prices before it would be economic for it to respond. ¹⁵⁰ It has said that [

John Dawson, NZWSI, Conference 10 June 2015, transcript page 52. New Zealand dollar values based on an exchange rate of US\$1: NZ\$0.60.

¹⁴⁴ [

Interview with Lempriere and NZWSI, 19 November 2014...

NERA submission, 13 July 2015.

Godfrey Hirst submission, 10 August 2015.

¹⁴⁸ Ibio

lbid. Interview with Godfrey Hirst, 3 December 2014. Godfrey Hirst submission, 21 April 2015.

Godfrey Hirst submission, 23 June 2015.

1.151

Others' views

- 255. The Commission sought feedback from a range of merchants regarding the likelihood that they would switch to greasy exports if scouring prices were to increase, and what magnitude price increase would cause them to switch. Given the fact that a number of export markets for clean wool do not have or have limited scouring capacity (eg Japan), we also enquired about the possibility of exporting greasy wool to, for example, China and re-exporting to other, existing export markets.
- 256. Including the merchant arm of NZWSI, we spoke to 13 of the approximately 35 buyers of scouring services in New Zealand. Together, these 13 merchants account for []% of all scouring purchased in New Zealand.

Figure 2: [

1

Source: NZWSI and Cavalier

- 257. In respect of scouring wool in China or Malaysia for re-export, many industry participants we spoke with said the idea of commission scouring of New Zealand wool in these locations for re-export to other, non-Asian markets (including New Zealand) did not appeal. This is because of a loss of control over the wool and the wool scouring process, as well as the cost of freight and time delays that may arise. Segard Masurel, advised

 [
 1.153
- 258. Nevertheless, some of the merchants we spoke with indicated that if they were faced with sufficiently large price increases they would consider switching to overseeing commission scouring wool overseas, for example getting wool destined for end users based in China scoured in China. Other merchants indicated that they would instead seek out new opportunities with wool users that demand greasy wool. Because of these alternatives, some merchants considered a one-off price increase of a substantial magnitude would be unlikely. Instead, as outlined below, these merchants considered that any price increases would be relatively small and incremental.
- 259. []¹⁵⁴ considered that any post-merger price rise would be unlikely to be a substantial one-off increase. This is because of the threat of either increased greasy exports or new

For example:

154 [

¹⁵¹ Interview with Godfrey Hirst, 3 December 2014. Godfrey Hirst submission, 23 June 2015.

^{].}

¹⁵³ Interview with Segard Masurel, 24 November 2014.

entry. Although unable to speculate as to the likely magnitude of any increase in prices because of the inherent uncertainty, [] expected that any price rise would be more likely to be a gradual series of incremental adjustments over time.

260. In light of any such incremental increases, [] considered that the impact which would confront CWH in the first instance would be unlikely to be an immediate large scale move by merchants to increase scouring overseas. Rather [] considered that it would be more likely that incremental price increases could result in a growing loss of orders by merchants from their overseas downstream customers (end users) of clean New Zealand wool. This could occur as these end users either substituted away from New Zealand wool to similar wool from other countries, or substituted away from wool altogether to the greater use of synthetic fibres.

261. [] considered that this incremental (step-by-step) reduction in scouring demand could be the response CWH would be most likely to face if it were to increase prices in a manner [] suggested was most likely. 156 Given a scouring operation is a volume-based business in which operators typically seek to maximise throughput, [] considered that this would place some pricing pressure on CWH, although [] was unsure as to the degree of this constraint. [] was also of the view that if CWH were to increase scouring prices too high it would lose volumes because merchants would switch to greater greasy exports. 157

262. [158] considered that a price increase of 15% would be unlikely because merchants would likely switch to more greasy exports. [] believed that any increase in scouring charges would be []

263. []¹⁶⁰ considered that CWH would not be able to profitably increase prices by more than 15%. This is because of the ability that [], and other merchants, would have to export more wool in greasy form.

264. [] explained that [] would not necessarily sell more wool greasy for delivery directly to overseas customers, but would instead oversee scouring undertaken offshore and continue to sell clean wool. Although this approach would be awkward and increase costs, it is "definitely feasible" and would ultimately be preferable to incurring a 15% rise in scouring prices. 161 Unlike [], [] expected that other merchants would be more likely to switch to exporting more greasy wool directly to end users (who would be responsible for scouring

```
155 [ ].
156 [ ].
157 [ ].
158 [ ].
159 Graeme Wheeler, Governor, Reserve Bank of New Zealand, speech to Export NZ, 29 July 2015.
160 [ ].
161 Ibid
```

themselves) or to merchants overseas, as facing a price increase of 15% would be "unpalatable". 162 265. John Henderson and Peter Christensen of Fuhrmann, New Zealand's [] largest wool merchant, told the Commission that it previously exported [] of its wool in scoured form, and it is now exporting approximately [] in scoured form. ¹⁶³ []. Approximately [] of Fuhrmann's current business is with China. 266. considered that if CWH were to increase prices, [] would consider other scouring options, such as scouring more wool in China or Malaysia, although these options would not be ideal. 164 267.] believed that either the threat of greasy exports or entry would mean that, if scouring prices were to increase, any such increase would be limited to around 10% at the highest. 165 1.166 268. We also spoke with [purchases both greasy and scoured wool from New Zealand. [stated that if CWH were to impose a 10% price increase, [] would begin to consider whether to switch to exporting more greasy wool and have it scoured in []. [] further stated that if prices were to increase by 20% it would be viable for [] to export all of the wool [] purchases in New Zealand in greasy form, have it scoured [and re-export it to his downstream customers [1. 269. Other merchants, including [], considered that the ability of merchants to export more greasy wool would not necessarily constrain prices increases to less than 15%. 167 While these merchants do export some greasy wool, their business models are focused largely on clean exports, and they are unlikely to switch to increased greasy exports to any] considered that the issues around quality control and speed great extent. [would limit the constraint of scouring wool offshore, and that greasy exports to China were scoured and blended in China. In contrast, New Zealand scoured wool is sought after specifically. In his view, the result would be that if scouring prices were increased by 20% only a small proportion of scouring would be lost.

270. [] considered that it would probably deal with 25% increases before it would be start to reduce its reliance on domestic scouring.

1.

2227082.1

167

47

The Commission's view

- 271. Based on the feedback provided by merchants, the Commission considers that if CWH were to increase prices by 15% in relation to wool destined for export, larger merchants would respond by switching a significant proportion of clean wool exports to greasy exports. Although a real possibility, the Commission is less certain whether price increases lower than this level would cause sufficient switching so as to discipline CWH.
- 272. In particular, [merchants considered that, if prices were to rise, any price increases would be incremental. One merchant thought that over time such increases could cause New Zealand clean wool users to switch elsewhere and that this loss of volume could constrain price increases by CWH. However, we have taken a conservative approach and consider that an immediate price increase could be as large as 15%. 168
- 273. The Commission also accepts that there may be some merchants who would be vulnerable to scouring price increases greater than 15% because they are less able to switch to a business model based on greasy exports. 169 However, as outlined in the section on price discrimination below, we consider it unlikely that CWH could successfully identify and price discriminate against any such 'clean export only' merchants. Even if CWH could, such a price increase could not be sustained because these 'clean export only' merchants would face competition from larger merchants who would be able to undercut those merchants facing higher scouring prices.
- 274. In relation to wool destined for domestic use, the Commission considers that merchants or downstream domestic wool users would have less scope to switch to overseas scouring if prices were to increase. This is because the wool scoured offshore would need to be reimported back to New Zealand. This would present further potential logistic and quality control issues. Therefore, a price increase to domestic users may be higher than 15%. We consider this in the price discrimination section below.

Would CWH be able to price discriminate between merchants and/or downstream wool users?

Given the wide range of destinations and users of scoured and greasy wool, the Commission has considered whether any constraint provided by the threat of increased greasy export is likely to differ across either merchants or downstream end users. Demand could be more inelastic for domestic markets or in export markets that do not have sufficient scouring capacity, for example Japan or certain destinations in Europe. 170 If CWH were able to identify any such 'captive' demand, it may be able to implement a price increase greater than 15% for such scourments. 171

2227082.1

We have used this conservative approach of an immediate price increase of 15% in our estimation of allocative efficiency detriments (see the Benefits and Detriments section).

¹⁶⁹ Professor Guthrie submission 13 July 2015. Godfrey Hirst, submission 10 August 2015 (includes notes dated 8 July 2015), [].

In the year to June 2014, Japan received 3,200 tonnes of clean wool from New Zealand (approximately 4,300 greasy equivalent tonnes), but only 2 tonnes of greasy wool.

¹⁷¹ Such an increase could be in the form of targeted rebates that are not provided to scourments of wool destined for certain 'inelastic' export markets. The Commission notes that

276. This has required evaluating the likely ability CWH would have to price discriminate across different merchants and/or downstream wool users. Our view is that CWH would be able to price discriminate against wool scoured for domestic use. In contrast, we consider CWH would have limited, if any, ability to price discriminate either against wool destined for specific export locations, or against specific merchants that are heavily reliant on exporting clean wool and have little ability to switch to greasy exports.

Parties' views

- 277. In relation to price discrimination generally, Cavalier stated that scouring prices are typically established in advance of providing scouring services. These are mostly a result of negotiations between the scourers and merchants. Cavalier indicated that to date this has generally made it difficult for scourers to charge a price based on end user, since the scours do not usually know who that end user might be when contracts are negotiated. 173
- 278. Regarding wool destined for export, Cavalier submitted that its lack of knowledge and oversight of the ultimate destination of much of the wool it scours severely restricts its ability to price discriminate. They told us that often merchants do not reveal the details of a particular scouring shipment before the scouring has been done.¹⁷⁴
- 279. Regarding wool destined for domestic use, Cavalier acknowledged that it is able to identify wool that is scoured for Cavalier Bremworth and Godfrey Hirst. This is because of the specific scouring specification, including how the wool is to be scoured, the type of wool and the delivery instructions.¹⁷⁵

Godfrey Hirst's view

- 280. Godfrey Hirst stated that it believes that CWH would be able to discriminate against wool destined for domestic use, in particular wool used by Godfrey Hirst in its domestic carpet manufacturing business.¹⁷⁶
- 281. Godfrey Hirst considered that a domestic scourer would be able to identify Godfrey Hirst's scouring requirements based on peroxide use, wool length and the percentage of short fibre in the scoured product.¹⁷⁷

Others' views

282. Peter Whiteman of Segard Masurel stated that if it were to face substantially different pricing based on the ultimate destination of the wool, it would be able to take measures to hide this destination. These measures could include withholding shipping information and/or having

```
[ ].
Hawkes Bay Woolscourers site visit, 14 November 2014.

Hawkes Bay Woolscourers site visit, 14 November 2014.

Cavalier submission, 8 December 2014.

Interview with Hawkes Bay Woolscourer, Cavalier Group, and Direct Capital, 13 November 2014.

Interview with Godfrey Hirst, 3 December 2014.

Interview with Godfrey Hirst, 3 December 2014.

Interview with Peter Whiteman of Segard Masurel, 24 November 2014.
```

		onsidered that CWH wou	peing shipped. This view was supported by uld not be able to price discriminate on the	
283.	[1	
284.	options for the supply	of scoured wool outside	not consider that there are other viable of New Zealand. [] did not consider getting 1^{180} [] also claimed that if scouring prices we stay in business.	_

The Commission's views

- 285. The Commission considers that if CWH were able to identify scourments that were destined to end users for whom the demand for scoured New Zealand wool is inelastic, CWH could attempt to increase prices for these scourments.
- 286. As in Decision 725, the Commission considers that while there may be some scope for price discrimination against wool destined for certain export destinations, this scope would be limited.
- 287. The Commission has based this conclusion on the views of both the parties and merchants, in particular those merchants who stated that they would be able to hide the ultimate destination of wool destined for export if necessary to defeat attempts at price discrimination. 181
- 288. Further, the Commission considers that CWH would be unable to successfully sustain any significant price discrimination against 'clean export only' merchants. This is because, if faced with substantially higher targeted scouring prices, these smaller, 'clean export only' merchants would face competition from other, larger merchants with lower scouring costs. This would allow these larger merchants to undercut the 'clean export only' merchants and take their business. 182
- 289. Therefore, any price increase to 'clean export only' merchants would be unlikely to be sustainable because ultimately 'clean export only' merchants would exit the market and their business would go to the larger merchants. As set out above, CWH would not be able to increase the prices by more than 15% to these larger merchants.

2227082.1

17

<sup>180 []
181</sup> Interview with Segard Masurel, 24 November 2014. []

Given the relatively competitive nature of the merchant market (outlined in the next section), the Commission considers that it is unlikely that any 'clean export only' merchants, who are necessarily small in scale, would be earning sufficiently large margins to sustain targeted scouring price increases over an extended period.

290.	However, the Commission considers that CWH would have the ability to discriminate against
	domestic wool users. Indeed, Cavalier acknowledged that it is able to identify wool that is
	scoured for domestic wool users.

291. The extent to which CWH would in fact price discriminate against all domestically used wool is uncertain. We understand that Cavalier Bremworth [However, the Commission considers it unlikely that Cavalier would proceed with the merger if its related downstream carpet manufacturing business, Cavalier Bremworth, was at any risk of substantial increases in scouring prices that were in excess of any general price increase to merchants (ie, more than 15%). As a result, we expect Cavalier Bremworth would protect itself by entering a long term scouring agreement, or by some other mechanism, prior to the merger being consummated.

292. ſ

Therefore, it is unlikely CWH would have the incentive to increase prices to [1 more than wool destined for export because it may lose its volumes altogether.

- 293. Consequently, the Commission considers that any price discrimination against the wool for domestic use would only apply to the wool scoured on behalf of Godfrey Hirst. This constitutes around [] tonnes per year. 184
- 294. The Commission considers that the price charged for wool scoured for Godfrey Hirst could exceed that charged to wool destined for export. Based on discussions with Godfrey Hirst and merchants, the Commission considers that Godfrey Hirst could face a price increase of as much as 25% over current levels.

295. ſ 185

].

296.

]

183

185 1 186]

2227082.1

186

Wool exports constitute 92% of the total wool clip, implying the remaining 8% of the total would be used domestically, equating to around 13,000 (greasy) tonnes. Source: Beef + Lamb New Zealand, New Season Outlook 2014/15. Around [] of greasy wool is scoured for use by Godfrey Hirst, source: Interview with Godfrey Hirst, 3 December 2014.

297. [].

298. [

].187

299. [].

To what extent would merchants be able to pass-through scouring price increases?

- 300. A further factor that could affect the scope of CWH to increase scouring prices is whether merchants would have the ability to pass-through scouring price increases. Merchants could either:
 - 300.1 pass-through scouring price increases to their downstream customers (wool users);
 - 300.2 pass-through scouring price increases to upstream suppliers (growers);
 - 300.3 absorb price increases; or
 - 300.4 any combination of the above.
- 301. If merchants have the ability to pass-through scouring price increase without incurring significant negative impacts on their sales, this could reduce the incentive they would have to attempt to constrain CWH post-merger. A high degree of pass-through could mean that CWH would face demand for its scouring services that is relatively inelastic and could therefore institute larger price increases.

Parties' views

- 302. On behalf of Cavalier, NERA provided a view regarding the likely degree to which merchants could pass-through scouring price increases to other players in the supply chain, and therefore, lessen the incentive on merchants to switch to greasy exports. NERA stated that "in reality there would be some sharing of the incidence [of a price increase] between merchants, [downstream] buyers, and growers." 189
- 303. NERA further submitted that the level of pass-through is likely to increase over time. ¹⁹⁰ In relation to the rate of pass-through to growers of 90% previously estimated by the Commission, NERA stated:

¹⁸⁷ []

NERA submission, 22 December 2014.

NERA submission, 21 April 2015.

In the absence of any empirical evidence of previous pass-through, there is not really a rigorous way in which to make pass-through assumptions, but one approach would be to assume 50 percent pass-through in year 1, building linearly to 90 percent by year 5.

Godfrey Hirst's views

304. Godfrey Hirst has not provided any substantive view on the issue of pass-through.

Others' views

- 305. Several merchants advised the Commission that while some overseas wool users have a strong preference for scoured New Zealand wool if New Zealand prices became too high, these customers would switch away from New Zealand wool to some degree. This is consistent with information provided by merchants in 2011, including [] who advised the Commission that while some customers must have New Zealand wool as part of their wool blends, if New Zealand prices became too high, those customers could remove the product from their ranges, or adjust their blends to use less New Zealand wool and use more wool from elsewhere and/or equivalent synthetic-based products. 192
- 306. In relation to whether merchants would absorb price increases, [] stated that while growers "do take a share of the hit" from a price increase, some of it is definitely absorbed by the merchants themselves. [] considered that passing on price rises to end users would be difficult. [194]

The Commission's view

- 307. Notwithstanding NERA's views on the pass-through of scouring costs (see paragraph 302), it is the Commission's view that higher post-acquisition scouring prices would not, in general, be passed on to wool users in downstream export markets to any significant degree. ¹⁹⁵ This is because scoured New Zealand wool competes in international markets against wool from other countries and, in many cases, against other fibres, including synthetic fibres.
- 308. If scouring prices were to rise in New Zealand post-acquisition, evidence from merchants suggests it is unlikely merchants would be able to pass these price increases onto international customers to any significant degree because of the competitive nature of wool export markets. These sentiments were supported by a number of merchants who advised that wool is sold in a global market and that New Zealand cannot dictate the price. ¹⁹⁶
- 309. Therefore, the Commission considers that, over time, it is likely that a large proportion of any wool scouring price increase to wool merchants would be passed back upstream to wool

```
191 [ ]
192 [ ]
193 [ ]
194 [ ]
```

In contrast, price increases in relation to the 11% of total scouring that relates to wool destined for domestic use could be passed onto domestic downstream wool users, as discussed in the previous section.

196 [] This position was also supported previously in Decision 725 by Andrew Campbell of J S Brooksbank, 22 February 2011.

growers.¹⁹⁷ Such pass-through back to farmers would ultimately manifest itself as a decrease in the farm gate price for wool paid by merchants to growers. This is based on the Commission's view that, over the relevant range of prices, the supply of greasy wool at the farm gate would be relatively inelastic.¹⁹⁸

- 310. It is difficult to obtain any evidence concerning pass-through to growers and the level of pass-through, but such a view would imply that merchants may not face a strong incentive to 'push-back' against price increases.
- 311. However, although a substantial proportion of any scouring price increases could ultimately be passed-through to growers over the medium- to long-term, the Commission considers that, in the short-term at least, many merchants would be faced with absorbing significant proportions of any scouring price increase. That is, any pass-through is unlikely to be immediate and 'seamless' so merchants would necessarily have to absorb some proportion of any price increase in the first instance.
- 312. Further, the Commission considers that many merchants would have limited ability to absorb a substantial proportion of any significant increase in prices. In Decision 725 the Commission considered that merchants work in a highly competitive environment and operate within tight margins. Therefore, faced with such a scenario, the Commission expects merchants would seek to cost-minimise and attempt to discipline price increases wherever feasible by switching some scouring services to offshore scours and/or seek new opportunities to sell wool in greasy form directly to offshore buyers.
- 313. In addition, lower farm gate prices would provide greater scope for merchants seeking to expand exports of greasy wool as they would be able to outbid merchants seeking wool for scoured exports. This would thus place competitive pressure on those merchants seeking to continue to export clean wool. Again, this pressure would provide clean exporters with an incentive to cost minimise so as to be able to compete with merchants focused on exporting greasy, or, if they were faced with exiting the market, switch to exporting greasy themselves.
- 314. Therefore, the Commission considers that, despite pass-through, merchants would continue to have an incentive to switch a sizeable proportion of the wool currently scoured in New Zealand to be exported greasy and scoured in China in response to sufficiently large price increases.

Impact of exchange rate fluctuations

315. Another relevant factor in evaluating the constraint provided by greasy exports is potential exchange rate fluctuations. Therefore, we also asked merchants about the potential effects of a depreciation in the New Zealand dollar against relevant currencies, such as the Chinese Yuan.

NERA submission, 21 April 2015.

This is notwithstanding the exceptions of pass-through to the relatively small share of domestic downstream customers and the likelihood that some proportion of price increases would be absorbed by merchants, at least in the short-term.

See Attachment 6 for further discussion.

¹⁹⁹ [

- 316. A fall in the dollar would effectively make scouring offshore more expensive; therefore, reducing the price constraint this alternative would impose on CWH. Merchants we spoke to were of the view that, although a depreciation might have some (partial) effect, a fall in the New Zealand dollar would, in general, have an offsetting impact to some degree because it would increase the returns from wool grease. ²⁰¹
- 317. Increased returns from wool grease make scouring activity more valuable. In isolation, the more valuable wool grease is, the lower the incentive for CWH to increase prices because price increases would risk reducing scouring volumes. Of note is that, at current prices, around [] of Cavalier's revenue is derived from wool grease. Should wool grease prices continue to recover over time, a view which the parties and others have suggested is likely, this source of revenue will become more important.

The Commission's overall assessment on the constraint provided by greasy exports

- 318. In Decision 725, the Commission concluded that the ability of exporters to divert more greasy wool to China for scouring was unlikely in itself to sufficiently constrain the merged entity to avoid a substantial lessening of competition in the relevant wool scouring markets.
- 319. Our view then was that while exports to China would place constraint on prices to wool merchants who already export scoured wool to China, they would not provide a sufficient constraint on prices to most wool merchants exporting scoured wool to other countries or selling to domestic customers.
- 320. The Commission's view now is that, notwithstanding the fact that an increased amount of wool is exported to China in both greasy and scoured forms, we still cannot be satisfied that there is a sufficient competitive constraint to prevent a substantial lessening of competition post-merger.
- 321. Specifically, the Commission cannot rule out as unlikely a scouring price increase of up to 15% for wool destined for export. This is because, as discussed above, it is likely that an increase of this magnitude would cause merchants to switch away from scouring wool in New Zealand in favour of increased exports of greasy wool to such an extent that would make a price rise of this magnitude unprofitable.
- 322. Additionally, the Commission considers that the potential for CWH to price discriminate against wool destined for Godfrey Hirst's use means that CWH would be able to charge substantially higher prices for scouring this wool. We cannot rule out as unlikely an increase in scouring prices for this wool of up to 25%.

Conclusion on wool scouring markets

323. In summary:

323.1 the proposed Acquisition would remove Cavalier's nearest existing competitor – NZWSI;

²⁰¹ [].

²⁰² Canterbury Woolscourers site visit, 21 November 2014. Interview with Curtis Wool, 26 November 2014.

- 323.2 the potential for new entry into the scouring market would provide only a weak constraint on CWH;
- 323.3 the ability for exporters to switch to greasy exports to China would provide only a moderate constraint on CWH for scouring prices relating to wool destined for export; and
- 323.4 the ability of Godfrey Hirst to shift its wool manufacturing activities offshore would provide only a weak constraint on CWH for scouring prices for wool destined for Godfrey Hirst.
- 324. Therefore, the Commission is not satisfied that the Acquisition will not have, or would not be likely to have, the effect of substantially lessening competition in both the North and South Island markets for the supply of wool scouring services.

Effects of the Acquisition in the wool grease markets

325. As discussed in the section on market definition, the proposed Acquisition would involve a horizontal aggregation of the parties' wool grease interests as was the case with the LTC. We are of the view that there are two groups of customers on whom this would impact, large customers and small customers.

Large	wool grease customers	
326.	[203
].	
327.	Shamrock advised us [1
328.	While not currently supplying domestically, domestic customers acquotes from NZWSI from time to time.	dvised us that they do seek
329.	Shamrock previously purchased its domestically-sourced wool great the closure of the LTC, it now purchases predominantly from Caval []. In 2014, Shamrock accounted for around [] of its total wool grease purchases. In receivaried substantially in line with its overall purchases of wool grease in line with fluctuations in wool grease prices.	ier. [], which ent years [] has
]	
330.	The Commission understands that wool grease prices, both in New internationally, whilst being set directly between buyers and seller	

]

²⁰³ [

prices.

331. As discussed in the market definition section, [].

332. When negotiating a price for its supply contract with Cavalier, the Commission understands that

].205

- 333. As a result of the proposed Acquisition, Shamrock would no longer have a second potential source of domestic supply. Whilst Shamrock indicated that this would reduce its domestic purchasing options, they would continue to be able to import wool grease from elsewhere. Syd Mansfield, Shamrock, stated that there was little difference in quality between domestic and offshore sources of wool grease, although there would be additional logistical complexities if a greater percentage of its purchases were from offshore suppliers.
- 334. Though Shamrock prefers to use New Zealand certified wool grease, ²⁰⁷ it could potentially switch to non-New Zealand certified wool grease. This would only require additional scrutiny of the non-certified wool grease to ensure the specifications like water content were suitable.
- 335. John Quigley, Managing Director of Shamrock, stated that he did not think the Acquisition would affect the price of wool grease domestically as wool grease price is mostly affected by the world price. This view was supported by Cavalier.
- 336. Mr Quigley also did not believe that there would be any reason for the new monopoly supplier to increase the price or reduce the supply of wool grease to Shamrock as logistically it would be easier for CWH to sell domestically to Shamrock than to export.

 [

337. [

]. In fact data from 2011 and 2012 when the LTC was the sole source of domestic supply show that the cost (including freight) of domestic wool grease was closer to the cost of imported wool grease than in 2014 when both Cavalier and NZWSI were rival domestic suppliers. 208

Interview with Cavalier, 26 February 2015.

Interview with Cavalier, 26 February 2015.

Interview with John Quigley, Managing Director, the Shamrock Group Limited, 5 February 2015 and Syd Mansfield, Shamrock 18 February 2015.

New Zealand certified wool grease is wool grease extracted from New Zealand wool; this includes wool grease extracted from international scours.

In 2011 the average cost of imported wool grease was \$[] per kilogram compared to [] for domestic wool grease from the LTC. In 2012 the figures were []. In 2014 after the closure of the LTC the average cost of imported wool grease was [] whereas wool grease from Cavalier was []. Note some proportion of the difference between sources may arise because of different contract dates.

Conclusion on large customer wool grease market

338. The Commission considers that the Acquisition is likely to lead to a lessening of competition in the large customer wool grease market; however, this lessening is unlikely to be substantial. Shamrock's ability to increase its imports of wool grease (both New Zealand certified and non-certified) would likely provide a constraint on the merged entity's ability to raise prices.

Small customer wool grease market

- 339. As discussed in the market definition section, there are a small number of customers against whom Cavalier is likely able to price discriminate, in particular, Prolan, Cotec and CRC. In the event that CWH raised the price of wool grease to these customers, they would have no alternative supplier, given their inability to import wool grease because it would not be economic for them.
- 340. As wool grease is a by-product of wool scouring, unless there is entry into wool scouring, post-acquisition there would remain a single domestic supplier of wool grease. In our competition analysis of the wool scouring market, we could not be satisfied that entry would be likely unless there was a price increase greater than 20%. However, given that the constraint provided by the threat of increased greasy exports is likely to prevent a price increase of greater than 15%, at least for the majority of scouring services, entry is unlikely. Cournot modelling provided by NERA on behalf of Cavalier suggests that the likely price increase that small wool grease customers could be faced with in this market is []%. The Commission accepts this position based on the modelling provided by NERA.

Conclusion on small customer wool grease market

341. To the extent that entry into domestic scouring markets is unlikely, the Commission is not satisfied that the proposed Acquisition would not give rise to a substantial lessening of competition in this market. The detriments arising in this market will be assessed in the detriments section.

Effects of the Acquisition on the carpet market

- 342. Vertical acquisitions are those that involve the merger of businesses operating at different functional market levels in the production of a particular good or service. To the extent that Cavalier (operating in scouring markets) and Cavalier Bremworth (operating in downstream carpet markets) are associated parties (as discussed in paragraphs 76 to 81), the proposed scouring merger could raise the potential for adverse vertical effects in the downstream carpet markets.
- 343. In its application, Cavalier submitted that the proposed merger would not give rise to vertical effects in the carpet market because of the threat of new entry to wool scouring as well as the competition from imported carpets and synthetic carpets.

2227082.1

NERA submission, 9 March 2015. The Commission notes that this modelling generates an estimated allocative efficiency loss that is a similar proportion of total market revenue as the allocative efficiency loss in the wool scouring markets.

- 344. As discussed in paragraphs 290 to 294, the Commission considers it likely that the merged entity could have the ability to increase prices for scouring for wool destined for Godfrey Hirst's use by up to [].
- 345. Despite this, the Commission considers that a price increase of this magnitude would not necessarily foreclose Godfrey Hirst from the downstream carpet market. This is because the price of scouring is a relatively small component of the cost of producing carpet (around 0.2% of the final carpet price). Rather, non-price effects could be of greater competitive impact than those of any conceivable scouring price increases.

346. [

-]. However, CWH's other shareholders, ACC, Direct Capital and NZWSI, have no interest in the downstream carpet market. Therefore, these shareholders have no incentive to support Cavalier Bremworth in respect of any strategy to discriminate against Godfrey Hirst. This is because it would not be profit maximising for CWH if Godfrey Hirst reduced its demand for wool scouring services.
- 347. In addition, it is unlikely that Cavalier Bremworth could recoup those lost scouring profits by increasing prices in the downstream carpet market because that market is competitive and it could not guarantee it would capture any of Godfrey Hirst's lost sales.
- 348. In addition to Godfrey Hirst and Cavalier Bremworth, there are a number of other market participants and imports now make up a significant proportion of the carpet market. Further, in our interviews with Godfrey Hirst²¹¹ and Cavalier²¹² both parties advised us that the use of wool in carpets is declining because of the increasing use of synthetic fibres in carpets as well as the use of other flooring materials. Flooring retailers that we spoke to confirmed this to be the case.²¹³ This would suggest that Cavalier Bremworth faces increasing competition from imported carpets and other flooring materials.
- 349. Therefore, the Commission is satisfied that the Acquisition will not have, or would not be likely to have, the effect of substantially lessening competition in the downstream carpet market.

Submission from Cavalier, 8 December 2014. See paragraph 6.10. Cavalier suggest that a 15 % increase in scouring costs would [].

Interview with Godfrey Hirst, 3 December 2014.

Interview with Cavalier, 12 November 2014 at which a director of Cavalier Bremworth was present.

Interview with Flooring Brands, 11 February 2015. Interview with Carpet Mill, 12 February 2015.

Public benefits and detriments

- 350. As we have identified a substantial lessening of competition in wool scouring markets in terms of section 67(3)(a) of the Act, we must now consider whether we can be satisfied that the proposed Acquisition will result, or be likely to result, in such a benefit to the public that it should be authorised in terms of section 67(3)(b) of the Act.
- 351. The Commission is tasked with assessing whether the public benefits, which stem largely from rationalisation within a sector that is facing a declining demand, are sufficient to outweigh the competitive detriments arising from having only one domestic scourer.

The Commission's analytical method

- 352. To assist with determining whether the Commission can be satisfied that the test in section 67 is met, since the *Telecom AMPS-A* decision, 214 it has been clear that the Commission must so far as possible quantify benefits and detriments rather than rely on purely intuitive judgement. In *Ravensdown* the High Court confirmed that assessing benefits and detriments within an analytical framework helps the Commission to guard against missing elements that require consideration, or from double-counting elements. 215
- 353. Our view on the likely detriments and benefits that make up our overall assessment²¹⁶ may comprise a point estimate, or a range. As noted by the High Court in *Godfrey Hirst*, it would be wrong for the Commission to attribute greater certainty to estimates of detriments and benefits than is warranted on the facts.²¹⁷
- 354. It is therefore legitimate for the Commission to be left with a value range for a particular detriment or benefit where the level of uncertainty indicates that any further precision would be unwarranted. The Court went on to note, however, that this is not to say that the Commission cannot find that a single figure is the likely detriment or benefit. It may be legitimate for the Commission to consider that a value falls at a particular point within a range. 220
- 355. However, the High Court indicated that: ²²¹

...unless the Commission has good reasons for excluding other values within the (likely) range that it has determined, it is the range rather than any point within the range that should form the basis for the balancing exercise.

356. Where we accept a likely range for our estimated impacts, the highest end of the range for detriments and the lowest end of the range for benefits needs to be factored into our analysis to assess the bottom of the range for the estimated overall net impact.

Telecom Corporation of New Zealand Ltd v Commerce Commission [1992] 3 NZLR 429 (CA) at 447 per Richardson J.

Ravensdown Corporation Ltd v Commerce Commission HC Wellington, AP 168/96, 9 December 1996 at 47 and 48.

Godfrey Hirst NZ Ltd v Commerce Commission (2011) 9 NZBLC 103,396 at [105].

²¹⁷ Ibid at [104].

²¹⁸ Ibid.

²¹⁹ Ibid at [105].

²²⁰ Ibid at [102].

²²¹ Ibid at [105].

- 357. It is also not only those gains and losses that can be measured in dollar terms that are included in the assessment. Impacts of an intangible nature, which are not readily measured in monetary terms, must also be assessed.
- 358. In *Ravensdown* the court also noted that quantification was not the end of the analysis: ²²²

Where evidence was available to arrive at a quantitative assessment, that was done, but equally in the absence of sufficient evidence no evidence to quantify in dollar terms was attempted. It is also significant that the analysis included both a separate examination of the benefit and detriment elements, followed by a more holistic exercise. In other words, the Commission stood back and looked at benefits and detriments in the round. We are not persuaded that the methods employed were inadequate or wrong.

359. This view was approved by the same court in *Godfrey Hirst*. Justice Mallon stated:²²³

....a purely quantitative assessment is not sufficient. A judgment (also referred to as a qualitative assessment) is required as to whether the Commission is satisfied on the evidence before it that the public benefits do outweigh the detriments such that an authorisation should be granted. That judgment will include an assessment of the quality of the information on which the quantitative analysis was carried out. If the quantitative analysis, allowing for uncertainties, shows that efficiency gains outweigh efficiency losses and if unquantifiable factors are not sufficient to "tip the balance", we consider it would be wrong then to stand back and ask what is so "good" about this merger that it should be permitted.

360. Further, as part of its assessment, the Commission has regard to the quality of the evidence before it. It may be that in making its assessment, the Commission gives more weight to one piece of evidence over another.²²⁴

Initial considerations

- 361. On a qualitative level, any merger that leaves only a single firm operating in the domestic market is a potential cause for concern. However, a high (or even total) market share is not, in and of itself, sufficient to establish that the detriments of a transaction exceed the benefits.
- 362. In this proposed Acquisition, the detriments from a reduction in competition may flow from a number of sources:
 - 362.1 higher scouring prices and/or lower quality scouring services as well as higher wool grease prices to small domestic customers (ie, allocative efficiency losses);
 - 362.2 increased costs of production because of a lower level of competitive pressure on CWH (ie, productive efficiency losses); and
 - 362.3 lower levels of innovation and/or sub-optimal investment patterns over the longer term (ie, dynamic efficiency losses).

Ravensdown Corporation Ltd v Commerce Commission HC Wellington, AP 168/96, 9 December 1996 at 48.

Godfrey Hirst NZ Ltd v Commerce Commission (2011) 9 NZBLC 103,396 at [115].

As set out in Attachment B of the Commerce Commission *Authorisation Guidelines*, July 2013 at [B2]: "We give less weight to a statement or submission that a party cannot support with corroborating evidence, than a statement or submission that a party can support with corroborating evidence.

There are a range of possible benefits that could potentially offset the detrimental impacts of 363. a merger. In this instance, the claimed benefits are reductions in the costs of production (ie, productive efficiency gains) brought about by rationalisation. This reduction in costs would increase the returns to CWH (ie, producer surplus) and this gain constitutes a public benefit.²²⁵

Lempriere's acquisition of NZWSI and its effect on our analysis

- 364. In Decision 725 the Commission granted Cavalier authorisation to acquire all of NZWSI's wool scouring assets. That decision was appealed to the High Court but the appeal was dismissed by the High Court in November 2011. As noted above in paragraph 75, subsequent to those events, Cavalier and the NZWSI Board did not reach an agreement for the sale and acquisition of the scouring assets, and in early 2013, Lempriere, a foreign-owned company, acquired 100% of the shares in NZWSI.
- 365. Although changes in the distribution of income are not generally incorporated into the Commission's assessments, an exception can arise if one of the groups affected is comprised of non-New Zealanders.²²⁶
- With Lempriere's purchase of NZWSI, a proportion of the transfers (ie, benefits and 366. detriments) arising from the transaction would accrue to non-New Zealanders. This leads to a significant difference in the quantification of benefits and detriments to Decision 725. This issue is discussed further in the Wealth Transfers section of this determination.

Estimating the net present value of detriments and benefits

- 367. In its application for authorisation, Cavalier used a five year time period and a 10% discount rate to estimate the net present value (NPV) of detriments and benefits. This approach is broadly consistent with approaches previously taken by the Commission, including in Decision 725.
- 368. The use of the five year time period and the 10% discount rate recognises the fact that most detriments and benefits become increasingly less certain over time. Beyond five years it is difficult to forecast the effects of the proposed Acquisition. While the Commission considers this framework to be pragmatic and appropriate in this case, there are two specific issues in respect of quantification that this approach may not address:
 - 368.1 Detriments and benefits beyond five years: As noted, the Commission considers that prediction of merger effects beyond five years is particularly troublesome.²²⁷ However, the uncertainty is unlikely to be so stark that detriments and benefits reduce to zero after five years. Therefore, the five year timeframe would only provide

2227082.1

The Commission acknowledges that efficiency considerations are not the only relevant public benefits. See Godfrey Hirst NZ Ltd v Commerce Commission (2011) 9 NZBLC 103,396 at [51]. While potential non-market impacts, such as social or environmental effects, may be relevant to some assessments, they are unlikely to be material concerns here.

When one group gains from higher prices and another group loses, the resulting wealth transfers do not typically result in a net change to the overall well-being of the wider public (which includes both the buyers and the sellers). Consequently, wealth transfers are not generally relevant to the Commission's assessment of benefits and detriments.

At [218] of Decision 725.

a snapshot and not reflect true the lifespan of effects from the merger. To address this, we have undertaken sensitivity analysis and estimated the net public benefit over a longer ten year period as well as the standard five year period.

- 368.2 Whether the proportion of benefits to detriments stay roughly the same over that period of analysis: They may not if:
 - some impacts take place only within a five year period for example the immediate sales of surplus assets; and
 - some impacts take place after five years and thus get insufficient weighting in a five year period for example the detrimental impacts of ongoing higher prices.

In this transaction, this issue is particularly relevant because many of the benefits are one-off, upfront impacts whereas many of the detriments are ongoing. Therefore, as outlined above, we have undertaken sensitivity testing by also using a 10 year timeframe.

- 368.3 <u>Realisation of benefits</u>: In our analysis we have used the estimated market value of assets post-merger as an estimate of these benefits. This is because Cavalier would gain the economic value from these assets becoming available for sale even if these assets are not sold. These assets may not be sold if CWH would expect to obtain a greater return from an alternative use. For example, surplus scouring plant may provide a greater return if it is used to derive scouring income from [].²²⁸
- 369. These assets would only be put to these alternative uses if CWH would expect to earn a return than is greater than from sale. Because of this, it is the Commission's view that using estimated sale values is a conservative approach to estimating the likely benefits from these assets no longer being required post-merger.

228

1

Benefits

Production efficiencies

- 370. The primary benefits of the proposed transaction arise from the consolidation of Cavalier's and NZWSI's scouring operations from five sites to two sites. This would generate cost savings and improved economies of scale and enable the Whakatu, Kaputone and Clive sites to be released for other uses.
- 371. In our initial analysis,²²⁹ we estimated these public benefits without regard to the residency of the individuals who would ultimately obtain these benefits. In response to this, the Commission received divergent submissions from Godfrey Hirst's expert, Professor Guthrie, and Cavalier's expert, NERA, on whether the portion of these benefits that would flow to the foreign shareholders of CWH should constitute public benefits to New Zealand.

Submissions from interested parties

- 372. In summary, Professor Guthrie's view is that any increased returns to foreign shareholders of the merged entity are not gains to New Zealanders. Therefore, these gains should not be included in assessing the net public benefit to New Zealand. This approach does not imply that these gains would constitute a detriment to New Zealand, but instead should merely be excluded from the assessment. That is, these impacts would be neither benefits nor detriments, but would be neutral.²³⁰
- 373. In contrast, NERA's view is that by 'releasing' resources for alternative uses, the proposed transaction would provide a gain to New Zealand regardless of whether the financial benefit of these productivity gains flow to foreigners. A key factor in this approach is assessing whether the freed-up resources would be available within New Zealand for another use. Therefore, if a resource becomes redundant as a result of a merger, say plant and machinery that is sold and shipped overseas to a foreign buyer, this resource is not available for use in New Zealand and there is no public benefit.²³¹

The Commission's view of these approaches

- 374. The Commission considers that a 'resource-based' approach as suggested by NERA is inappropriate. This position can be explained by reference to a hypothetical situation in which a merger authorisation is sought by two New Zealand-owned firms who, once merged, will sell off an item of plant to a foreign buyer. In this case the redundant plant would depart New Zealand and would not be available for use within the domestic economy. This approach would exclude the value of this plant from the benefit calculations because the resource has been freed up for the benefit of another jurisdiction. However, this ignores the net gain to New Zealand in the form of the funds received by the New Zealand shareholders from the foreign buyer.
- 375. A similar hypothetical example which illustrates the shortcoming of a 'resource-based' approach is where a merger leads to a resource that is unable to be used in any other market becoming redundant. This could arise if a specific asset is used in production, but that asset

The Commission's first Draft Determination, 26 March 2015.

Godfrey Hirst submission, 21 April 2015. 10 June 2015 Conference transcript pages 102 – 108.

²³¹ 10 June 2015 Conference transcript pages 109-110.

has no resale or scrap value. The use of this asset may impose costs, such as ongoing repair and maintenance expenses. However, these costs could be avoided if the asset is no longer required because of a merger. In this case there is, likewise, no gain to New Zealand from a resource being freed up, because the resource has no alternative use. Nevertheless, there is a gain to the shareholders because their costs have been reduced.

- 376. In contrast to a 'resource-based' approach, Professor Guthrie's approach focuses on the residency of the shareholders of the merged entity. This is because, he argues, it is these shareholders who will ultimately obtain any net benefit of merger-related asset rationalisations and cost reductions.
- 377. To illustrate, consider a hypothetical example in which two foreign-owned firms merge and obtain productivity efficiency improvements. The merged entity hires less labour and also sells off several redundant assets, including both land and plant. The foreign shareholders obtain a benefit in terms of some associated increased producer surplus (profits) from the labour cost reductions and the proceeds from the asset sales.
- 378. Those who hire the newly available labour and buy these assets will benefit from the use of these resources. However, assuming there is a competitive process for acquiring these newly available resources, these new employers and new owners will first pay an amount which is (almost) equal to the value they will subsequently obtain from these resources. Therefore, these new owners and employers will not derive a (substantial) net benefit from buying or hiring these resources. ²³²
- 379. Consequently, as the benefits from these productive efficiency gains will flow to foreign shareholders, these are not direct public benefits to New Zealand.
- 380. However, while focusing on shareholder residency may provide an accurate estimate of the immediate, direct benefits that arise within the market of interest, it is the Commission's view that this approach may ignore any other longer-term or wider public benefits.²³³
- 381. In particular, in regard to the benefit of increased competitive effectiveness, merger-related efficiency gains might ultimately enable a merged firm to better compete against international rivals. Within the context of the proposed Acquisition, a merged entity may be more successful against scours in other countries over time. This may improve the likelihood that the domestic scouring sector would continue to operate profitably over the longer term and so produce greater public benefits to New Zealand than may otherwise be the case if denying the merger would prevent the sector from undertaking necessary cost rationalisation.²³⁴

Regardless of the residency of the owner, variable cost savings should always be counted to the extent that they have a price decreasing effect on the post-merger price. The portion of variable cost savings that are retained by the shareholders are otherwise subject to the arguments in regard to potential longer term effects.

At the Cavalier conference Professor Guthrie suggested that any such gain should not be counted until such benefits are actually realised. The Commission disagrees with this view and considers that the current value of an asset will reflect any potential future gains, even if those gains are yet to be realised. 10 June 2015 Conference transcript.

For instance, if foreign scours are close substitutes to domestic scours for at least some scouring, blocking the merger may prevent the domestic scouring sector from reducing costs so as to be more competitive with foreign scours. Although any ultimate rationalisation of the domestic scouring sector as a result of competition may allow

- 382. Additionally, the Commissions considers that it is useful to recognise that the increased returns to shareholders from a productivity-enhancing merger (that is that the same amount of inputs can now produce more output) can be a consequence of owner or managerial insight and expertise, effort, and/or risk. As such, these returns are not "functionless" economic rents but are required to incentivise efficient investment, including foreign inbound investment. Therefore, accounting for productivity gains regardless of the residency of shareholders ensures that a merger will be appropriately evaluated when we assess net public benefits. This approach recognises that making existing resources more productive can improve domestic economic performance.
- 383. The specific benefit from continued foreign investment in domestic scouring is an example of the benefits of inbound foreign investment more generally. As New Zealand is a net importer of capital, reducing the incentive for foreign investors to invest here could lead to lower levels of inbound investment. This reduces the stock of capital available within New Zealand and drives up the cost of capital, to the detriment of the domestic economy.
- 384. Furthermore, competitive pressure generated by offshore scours could lead to some proportion of these cost reductions being passed onto merchants in the form of lower prices, if not immediately then possibly in the future. Given the structure of the wool sector, much of any such price decrease may ultimately be passed onto farmers in the form of higher farm gate wool prices.

What is the case law on the treatment of foreign wealth transfers?

- 385. Incorporating efficiency enhancing gains captured by foreign shareholders into net public benefits has previously been supported by the courts, primarily in the AMPS-A case. In this case, the Commission sought to exclude these gains captured by foreign shareholders from an assessment of the public benefits. However, the court disagreed with the Commission and ruled that these impacts should be included as public benefits.
- 386. In its reasoning, the court stated: 236

... what redounds to the benefit of NZ society will not always be immediately obvious. We reject any view that profits earned by overseas investment in this country are necessarily to be regarded as a drain on New Zealand. New Zealand seeks to be a member of a liberal multilateral trading and investment community. Consistent with this stance, we observe that improvements in international efficiency create gains from trade and investment which, from a long-run perspective, benefit the NZ public.

While this approach to benefit to foreign investors can, we think, be justified on quite general and fundamental grounds, its appropriateness is reinforced by the insertion of s 3A into the Commerce Act.

cost reductions to be realised (ie, a "fight to the death" between the two remaining scours), by this time such rationalisation occurs it may be more difficult to win back scouring services lost in the meantime. This is particularly the case if foreign customers have already adjusted their requirements based on increased greasy exports and merchants have changed their business models accordingly.

²³⁶ Ibid.

²³⁵ Telecom Corporation of New Zealand Ltd v Commerce Commission [1992] 3 NZLR 429 (CA) (AMPS-A).

The Commission's approach to treating productivity gains to foreign shareholders

- 387. The Commission considers that the productivity enhancements that would be obtained by CWH in terms of asset realisations and cost reductions should be included in the assessment of public benefits. This is despite the fact that some proportion of these gains would flow directly to foreign shareholders in the first instance. This approach, consistent with case law, ²³⁷ recognises that enabling foreign shareholders to undertake such cost minimisation can provide significant flow-on benefits to New Zealand.
- 388. There are a number of potential flow-on (feedback) benefits that are relevant in this case. One category of benefits is real cost savings, relating to both variable and fixed costs. Because of the nature of the scouring market in New Zealand, there is a possibility that, particularly over the longer term, these cost reductions could ultimately be passed on in the form of lower scouring prices. This could occur because of the competitive pressure that would be faced by CWH from overseas scours over time.
- 389. This pressure stems largely from an ongoing global trend of wool manufacturing shifting from regions such as Europe to Asia, and China in particular. As a result the demand for clean wool in Asia has increased over time. Correspondingly, scouring services in Asia have also increased in both quality and quantity. There is no indication that this trend has ceased and could continue in the foreseeable future.
- 390. As a consequence, this could significantly increase the degree of international competition faced by CWH. Given the high degree of pass-through of scouring prices from merchants to farmers, at least over time, ²³⁸ the benefits of lower scouring prices could in large part be passed through to farmers, the overwhelming majority of which are New Zealanders.
- 391. Real cost savings would also render the domestic scouring sector more viable in general. This would increase the likelihood that this value-added business would continue to take place in New Zealand. That is, the likelihood would be reduced that scouring activity would cease to be carried out in New Zealand, as has largely already occurred in Australia. This is particularly relevant given the long term trend of a decreasing wool clip and reduced domestic scouring activity.
- 392. As mentioned above in paragraph 383, enabling foreign owners in the wool scouring sector to undertake productive efficiency enhancing mergers could also help ensure that there is continued efficient inbound foreign investment, which can benefit New Zealand more generally.
- 393. There may also be some incremental gain (ie, additional surplus) that is generated from any freed up resources associated with real cost savings, to the extent that these resources remain in New Zealand, become owned by New Zealanders, and generate returns over and above the cost of these resources. For instance, any land sold off to a New Zealand buyer as a result of this transaction may generate an additional (net) surplus for the new owner from being put to an alternative use.

2.

²³⁷ Ibid

See our discussion of pass-through by merchants in the Competition Analysis section.

- 394. A further aspect of this transaction that is relevant to the assessment of wealth transfers is that some element of the potential cost savings may have been capitalised into the purchase price that Lempriere paid the previous New Zealand owners of NZWSI. As NZWSI was purchased by Lempriere subsequent to Decision 725, both Lempriere and the previous owners would have been aware that these cost savings would have been possible from a merger and that the Commission had authorised a merger between Cavalier and NZWSI in 2011. Therefore, it is possible that some proportion of these costs savings would have already been capitalised into the sale price and captured by the previous New Zealand shareholders.
- 395. As a result of these considerations and the resulting potential for the gains to foreign shareholders to be passed onto New Zealanders, we do not consider that in this case there is a sufficiently strong rationale to depart from the approach that has been endorsed by the courts to date. ²³⁹ For this reason, the following benefits have been estimated and these estimates included in their entirety. ²⁴⁰

Non-capital costs savings

Rationalisation of plant

- 396. Rationalising the five plants currently operated by Cavalier and NZWSI to two would enable CWH to reduce both the operating and overhead costs associated with operating the remaining scours.
- 397. Following the Acquisition, Cavalier would:
 - 397.1 relocate the NZWSI 3.0 metre scour line currently located at Whakatu to its Awatoto plant;
 - 397.2 relocate the NZWSI 3.0 metre scour line at Kaputone to its Timaru plant;
 - 397.3 close Cavalier's scour line at Clive in the Hawke's Bay this is currently used to cover emergencies and peaks in demand and would no longer be needed post-acquisition (and as discussed above would either be sold []; and
 - 397.4 close and sell Cavalier's 2.4 metre scour line at Timaru. CWH would also move the boiler from Kaputone to Timaru.

Total non-capital savings attributable to the transaction

398. CWH would obtain cost savings as a result of the transaction because of a reduction in non-capital costs, such as salaried and wage staff costs, administration expenses, repairs and maintenance costs, reductions in variable electricity, electricity lines charges and coal and gas

The Commission considers that departing from the approach outlined by the Court in AMPS-A may be justified if it there would be little, or no, feedback effects from improving returns to foreigners owners of New Zealand businesses.

The Commission has not reduced potential productive efficiency losses or dynamic efficiency losses to account for what would be the proportion of foreign ownership of CWH. This is consistent with our approach regarding other transfers to or from foreigners; that these efficiency losses reduce socially valuable returns to capital that incentivise efficient inbound foreign investment. Consequently, the Commission's view is that these impacts should be treated as detriments to New Zealand despite their effect on non-New Zealanders.

costs, and a reduction	on in effluent system	costs. Key areas	of cost savings a	are described in
further detail helow				

399.	Cavalier has	estimated the cost savings that arise as being [] per year or [] over
	five years. As	s outlined below, the Commission has made some adj	justments to these	figures
	and our estimate is that non-capital cost savings would be worth between			
	[] over five years, depending on the post-merge	er volumes. As a	
	comparison, these savings were previously considered by the Commission to be [] p			
	year or [] over five years in Decision 725.		

- 400. As with the estimates accepted by the Commission in Decision 725, Cavalier's estimates are based on the level of production remaining largely unchanged as between the factual and the counterfactual. However, because of the potential post-merger scouring price increases, there could be a reduction in scouring volumes post-merger. Consequently, we have adjusted the estimates of variable cost savings to account for potential lower post-merger volumes.
- 401. In the scenario of a 15% price increase and with demand elasticity of -1, we estimate that the post-merger volume of scouring would reduce by around 17 million tonnes per year. 241
- 402. The categories of individual cost savings claimed are those accepted by the Commission in Decision 725 and are updated to accord with present circumstances.
- 403. The cost savings accepted by the Commission were upheld by the High Court as public benefits as they are reduced inputs to achieve the same outputs, regardless of whether CWH passes on the cost savings in the factual. Further, the High Court noted the Commission was cautious in analysing the level of savings and considered no further downward adjustment was required.²⁴² The main areas where savings are expected are as follows.

Reduction in salaried and wage staff costs

404. Rationalisation of scour lines post-transaction would allow cost savings from the avoided salaries and wages of workers that would no longer be required.

405.

1.243

At [25.20] of the Application.

To adjust for a potential reduction in scouring volume we have considered cost figures provided by the parties which show actual and forecast costs for different categories under the without acquisition scenario for different scouring volumes. The result is that we have reduced the variable cost estimates provided by Cavalier by around [] based on an estimated relationship between these costs and volume.

Godfrey Hirst NZ Ltd v Commerce Commission (2011) 9 NZBLC 103,396 at [260].

406. [].²⁴⁴ ²⁴⁵ 407. [].²⁴⁶

408. The Commission previously accepted the reduction in staff costs of \$[] as a public benefit likely to occur and this was upheld by the High Court which noted:²⁴⁷

...the same amount of wool can be scoured in the factual as in the counterfactual, but with fewer employees. Those employees no longer required will be available to produce other goods and services for New Zealand consumers. It follows that New Zealand's labour use is more efficient in the factual. In the absence of any evidence or submission otherwise, the Commission was not wrong to value that available resource at the price an employer is willing to pay for it (here, as evidenced by Cavalier's saved salaries and wages), allowing for the social cost of redundancy.

409. Given a [] staff cost saving was accepted by the Commission and the High Court in Decision 725, the Commission's position is to accept the estimate provided by Cavalier in its application. The Commission considers there is no reason to suggest that this benefit would be [] per year estimated for this transaction because [

]. The social cost of redundancy is included in the one-off rationalisation costs calculation below.

Reduction in administration expenses

- 410. Cavalier expects a reduction in administration expenses as a result of the transaction, including cost savings from: ACC levies; fire protection; information systems; insurance; general office expenses; repairs and maintenance of buildings and grounds; and security. The Commission previously accepted these as "claims of the kind that would result from a reduction in staff numbers and a reduction in the number of operating sites."
- 411. Cavalier has updated this figure, and expects cost savings of [] per year. This is in comparison to the administrative cost savings in Decision 725 which were expected to be []. The Commission's view is to accept Cavalier's estimate for the same reason as Decision 725, with the overall increase arising from increased costs since 2011, in particular higher insurance costs.

Reduction in repairs and maintenance costs

412. The reduction of scour lines in the factual compared to the counterfactual would result in savings in repair and maintenance costs. In addition to the reduction in scour lines, the 3.0

²⁴⁴ [].

²⁴⁵ At [25.21] of the Application.

²⁴⁶ At [25.22] of the Application.

²⁴⁷ Godfrey Hirst NZ Ltd v Commerce Commission (2011) 9 NZBLC 103,396 at [264].

²⁴⁸ At [25.24] of the Application.

²⁴⁹ At [363] of Decision 725.

scour line metre currently at Whakatu would be run for fewer hours and savings would be made from roller lap and separator service reductions. In addition,

[1.250

413. Cavalier has submitted that it expects []²⁵¹ savings in repair and maintenance costs. The Commission previously considered the reduction in scour lines to result in a savings in repair and maintenance costs of [] in Decision 725.²⁵²

414.

254 255

Reduction in variable electricity costs and electricity lines charges

- 415. Electricity savings are expected to arise as a result of the transaction because of the rationalisation of lines and savings arising from the modification of the 3.0 metre Kaputone line. With the closure of Kaputone, Whakatu and Clive, the electricity lines, transformers and switchgear resources used at these sites would be able to be used elsewhere. Against this, additional charges would apply to Cavalier's existing plants in the factual as a result of the increased production (and hence increased kilowatt requirement) from Awatoto and Timaru.
- 416. Savings in variable electricity costs and lines charges were considered separately by the Commission in Decision 725. Efficiency gains were expected to result in variable electricity cost savings of \$[]. 256 The Commission also previously accepted a reduction in lines charges as a result of ceasing wool scouring at Whakatu and Kaputone of \$[] 257 giving an overall electricity cost saving of \$[].
- 417. In this merger, Cavalier has allowed for efficiency savings of []%, resulting in a cost saving for lines and variable electricity costs of []. 258 The Commission expects efficiency gains from electricity savings, but, as outlined above, we adjusted this figure for a potential lower

At [25.25] of the Application. 251 At [25.26] of the Application. 252 At [364] of Decision 725. 253] 254] 255] 256 At [370] of Decision 725. 257 At [371] of Decision 725. 258 At [25.27] of the Application.

post-merger volume.²⁵⁹ Consequently, we estimate a lower bound for this cost saving for electricity of [] per year.

Reduction in coal and gas costs

- 418. The Commission previously considered energy savings as a result of decreased gas consumption of $[3]^{260}$ in Decision 725.
- 419. Cavalier expects gas cost savings as a result of the transaction because of a decrease in consumption from the closure of Clive and modifications made. The Commission's position is to accept Cavalier's estimate of energy savings of [] 262 with the Acquisition compared to without the Acquisition. As outlined above, we also made an adjustment for potentially lower post-merger volumes and estimate a lower bound of [] per year.

Reduction in effluent system costs

420. [263]. 264

421. Cavalier has estimated a benefit of [] from the sale of the system based on the value of the system as parts. 265
[]. 266 267 The
Commission's position is to accept these estimates because we consider that avoided expenditure on []

Total non-capital cost savings

422. Total non-capital cost synergies range from [] in years one and two, and [] per year for subsequent years.

Sale of surplus land

423. Following the restructuring described above, the NZWSI sites at Whakatu and Kaputone, and Cavalier's Clive site would be surplus to scouring requirements and would be available for other uses. At the time of the previous application Cavalier had not determined whether it

²⁶⁷ [

]

To estimate the adjustment factor, the Commission used the difference between Cavalier's estimated post-merger costs using the volumes from 2013 with Cavalier's estimated costs using forecast volumes for 2016. The difference in volumes between these two scenarios was approximately equal to the forecast reduction in volumes from our estimated maximum likely price increase. The Commission then applied the proportional reduction in variable costs to Cavalier's estimated avoided costs to account for this volume reduction.

At [25.30] of the Application.

At [25.29] of the Application.

At [25.29] of the Application.

At [25.29] of the Application.

At [25.31] of the Application.

lbic

At [25.32] of the Application.

Lempriere/NZWSI submission, 28 October 2014.

would sell the Clive site, but, as discussed above, Cavalier now considers this site to also be surplus to requirements given CWH would have access to additional capacity without needing to retain Clive (see paragraphs 130 to 135 above).

- 424. Freeing up surplus land and buildings is a public benefit, as these resources can be redeployed to other productive uses. This was accepted in the Commission's consideration of the application resulting in Decision 725 and agreed by the High Court. 268
- 425. The Commission previously considered a total benefit from sales ranging from \$6 million to \$10 million for both the Whakatu and Kaputone sites in Decision 725. This was based on likely sales prices of \$2.5 million for Whakatu and \$5.5 million for Kaputone. Cavalier submits that Kaputone is likely to have risen in value due to the area being marked for rebuild and the land being re-zoned residential.²⁶⁹
- 426. During this investigation, Cavalier submitted that Whakatu, Clive and Kaputone would each contribute a benefit of:

```
426.1 $[ ]<sup>270</sup> for Clive (valued by Telfer Young in March 2014);
```

426.2 \$[]²⁷¹ for Whakatu (valued by Logan Stone in August 2014); and

426.3 \$[] for Kaputone (valued by Telfer Young in July 2014).

- 427. The Commission engaged Knight Frank and Turley & Co to independently value these properties on its behalf in May and June 2015. We also received submissions on the valuations from Darroch Limited (representing Godfrey Hirst) and heard from all parties expert valuers at the property valuations conference on 1 September 2015.
- 428. The market valuations provided to us by our independent valuers are:²⁷²

```
428.1 $[ ] for Clive (valued by Turley & Co in June 2015);
```

428.2 \$[] for Whakatu (valued by Turley & Co in June 2015); and

428.3 \$[] for Kaputone (valued by Knight Frank in May 2015).

429. We appreciate that different valuers can reach different valuations based on the same evidence. ²⁷³ This can be due to the individual valuer's subjective judgement, based on their interpretation of the evidence, or their past experience in the industry for example. A degree

(of difference in valuations is therefore not unexpected and the valuers figures of around +/-
] is a reasonable expected variation. 274

The Commission's view on the benefits to be attributed to each site taking

- 430. Based on the submissions we received during our investigation and at the 1 September property valuations conference, the Commission has now reached a preliminary view on the values to adopt as the benefits that would arise from the sale of these properties.
- 431. Since detailed [] reports have not been produced at the time of these valuations, we have taken a conservative approach when coming to our view on the valuations.
- 432. We have proceeded on the basis that the benefits are likely to accrue once the sales are actually complete. Based on the evidence we have obtained, ²⁷⁵ we consider that this may take approximately a year. We have therefore discounted the benefits arising from these sales by one year.
- 433. Also, given the uncertainty regarding the likely values of these sites, we have considered ranges for the likely values. Adopting a conservative approach, we have used the lower end of these ranges as the value for each property.²⁷⁶

```
Clive – value adopted $[ ]

434. The difference in the valuations for [ ].

434.1 [ ].

434.2 [ ].

434.3 [ ]

[ ]

435. [
```

²⁷⁴ All valuations used the same methodology - the income capitalisation approach.

¹⁰ June 2015 Conference, see transcript pages 123 to 126, and 134 to 137.

All values within the range are likely, but we are taking a conservative approach by adopting the lower end of the range as the value which we will use to quantify the benefits.

]. [] 437. [
437. [1	
437. [1	
438. [
438. [] 439. [
] 439. [
] 439. [
439. [
1	
[]	
440. [
] ²⁷⁸	
Whakatu – value adopted \$[]	
441. The difference in the valuations from Turley & Co and Logan Stone for Whakatu appea arise because of two main points:	r to
441.1 []; and	
-1/ · · ·	
 ²⁷⁷ []	
²⁷⁸ [

```
442. [
               ].
443. [
                                                                          ].
444. [
                                        ].279
Kaputone – value adopted $[
445. [
                       ].
[
                           ]
446.
                                          ]:
     [
      446.1 [
                                                 ]; and
      446.2 [
                                  ].
                                                                         ].280
447. [
448. [
                                                                                   281
                                                 282
                                              ].
449. [
                                                                                             ].
279
                                 ]
280
                            ].
281
```

450. [₂₈₃

].

451. [

284

452.

Table 4: Commission views on the public benefits from the sale of land and buildings

].

Property	Benefits
Clive	\$[]
Whakatu	\$[]
Kaputone	\$[]

Sale of surplus plant

453. Cavalier also anticipates sales of plant and equipment worth []. This consists of the Clive 2.0 metre scour line, the Timaru 2.4 metre scour line,[], a blending system with decotters and short wool processors, a choice of either coal or gas boilers, an extensive wool grease recovery system with multiple tanks and a high density wool press.²⁸⁵

454. Godfrey Hirst submitted that there is a cost of dismantling, removing, cleaning and packing of scour lines and that this cost would be up to \$100,000 for each scour. Godfrey Hirst says that their view comes from their own experience of selling a scour overseas. Godfrey Hirst believes the net sales value for two scours would be no more than []. Cavalier responded

²⁸³ []

Cavalier submission, 21 April 2015.

by stating that this cost would be paid for by the purchaser and would be reflected in the purchase price.

- 455. This benefit was not included in the Decision 725. This is because these scour lines were not intended to be sold at the time of the previous application, but were to be mothballed. Therefore, the Commission has sought an alternative view on the potential re-sale value of this plant. According to James Irvine, the re-sale value of the scours alone would be between \$500,000 to \$650,000 each. Added to this would be the value of the additional plant, so that the total value would be greater, perhaps up to [].
- 456. The Commission has considered the views of the parties and is comfortable with using Cavalier's initial value of []. This is based on the fact that Cavalier's suggested value is supported by independent industry expert James Irvine.

Capital costs of rationalisation and ongoing capex savings

Capital expenditure on buildings

457. To accommodate NZWSI's scours from Whakatu and Kaputone, CWH would undertake capital works on the Awatoto and Timaru sites. It would also expand the capacity for wool storage at Awatoto given the closure of the Clive site. Cavalier estimates that the total capital outlay on these alterations would be approximately []. This compares to the [] estimated in the Decision 725 when more extensive works were required. As in Decision 725, the Commission has netted this amount off the benefits arising from the rationalisation, outlined below.

Capital expenditure on plant

458. As part of the proposed transaction, the parties expect to incur a significant upfront capital cost associated with relocating and modifying scouring lines. Against this, they expect to save substantial amounts by avoiding capital expenditure they would otherwise incur related to:

458.1 ongoing regular capital expenditure;

458.2	[]; and
458.3	[].

459. Cavalier estimates that the additional (non-building) expenditure required to relocate the NZWSI scour lines at Whakatu and Kaputone to Awatoto and Timaru, relocate the Kaputone boiler to Timaru, reinstate the buildings at Whakatu, Kaputone and Clive so that they can be sold and to carry out necessary modifications to the remaining scour lines is []. In contrast the estimate in Decision 725 was [].

460. Cavalier spends approximately [] annually on capital projects for enhancements and improvements in productivity. NZWSI has also submitted that they historically invest an additional [] in capital expenditure at their Kaputone and Whakatu sites and there is

James Irvine email correspondence, 2 and 4 February 2015. These values rely on the age of the scours, the prevalence of potential purchasers and the expense of installing and obtaining permits for old scours, and the cost of new scours.

no reason to believe that this would change going forward.²⁸⁷ We are also not aware of any reason why this would change in the counterfactual.

- 461. This capital expenditure would be avoided in the first year after the transaction (year one) as it is encompassed in the expenditure on rationalisation described in the preceding paragraph. Cavalier also claims that there would also be on-going savings from this expenditure on rationalisation.
- 462. Cavalier considers that the maintenance programme it currently employs at its existing plants has sufficient capacity to encompass maintenance for the NZWSI scour lines, particularly given the same number of lines would be located at Timaru. Accordingly, it believes its maintenance costs would not increase post-acquisition and, additionally, it would avoid expenditure currently incurred by NZWSI on winter maintenance and improvements in productivity. Further, Cavalier considers economies of scale in capital expenditure would result in savings as the duplication of some expenditure would be avoided. As a result, Cavalier claims this would result in a cost saving of [____] per year.

463. [

289

464.

465.

291

466.

467.

294

468.

469. 295 296

470. ²⁹⁷

471. 298 300

472.

292] 293] 294] 295 296] 297] 298] 299]] 473. ³⁰¹

474.

474.1

474.2

475. 302

476.

477.

478. To determine the net capital expenditure savings, the savings outlined above are offset against the initial [] rationalisation cost. These savings are:

].

303

478.1 avoided ongoing regular capital expenditure;

478.2 []; and

478.3 [].

479. The net impact is total avoided capital expenditure on plant over five years of []. This compares with the Commission's estimate of [] for total avoided capital expenditure in Decision 725.

301 [] 302 [] 303 []

^	rr				
One-of	rt i	ratior	าตแรเ	ารเกท	COSTS
One of	, ,	utioi	iuiis	acioni	COSES

480. In its application, Cavalier estimated that the proposed rationalisation would result in redundancy costs of []. This contrasts with [] in Decision 725. On 15 June, Cavalier submitted a letter to the Commission along with

]

481. Cavalier recently reviewed the maximum redundancy exposure and now expects the actual redundancy costs to be lower than those calculated and submitted as part of its application. Cavalier attributes this to the opportunity that [] has now had to look at the employment contracts at both sites.

305

482.

483.

307

484.

485. ³⁰⁸

486.

].

304 []
305 []
306 []
307 []
308 []

487.	The revised figures for the costs of redundancy therefore are the f	ollowing:
	For Whakatu: []	
	For Kaputone: []	
488.	Cavalier also incorporated contingency rationalisation costs of [factual as in Decision 725. In addition, Cavalier has allowed for [the rationalisation period.] in the first year of the] in cartage costs during
]. We have
	taken this into account in our benefit calculation.	
489.	Having reviewed the submissions and after analysing the claims, we benefit is a one-off rationalisation cost of the transaction of [re consider the aggregate].

Detriments

- 490. As in the previous authorisation, Cavalier has stated that, given the constraints imposed by the continued growth of the Chinese wool scouring industry, it considers that the proposed Acquisition would result in little if any detriment. However, the Commission has assessed that the level of detriment that could arise from the loss of NZWSI as a competitive constraint would likely be significant.
- 491. In undertaking the assessment of detriment, the Commission has used the following categories – loss of allocative efficiency, loss of productive efficiency, and loss of dynamic efficiency.

Loss of productive efficiencies

- One outcome that can be associated with a loss of competition is that a firm gaining market power has less incentive to minimise costs and to avoid waste. Organisational slack may creep into its operations, and costs may increase, because a satisfactory level of profit is assured even when the firm is less than fully efficient.
- 493. However, determining whether a firm may be susceptible to losses of productive efficiency is difficult. A firm seeking to maximise its profits will have an incentive to minimise its costs, irrespective of the level of competition in the market. For this reason the Commission does not assume that reductions in competition will necessarily lead to productive inefficiency. 310
- 494. In this case the Commission has allowed for a relatively modest loss of productive efficiency of between zero and 1% of pre-merger variable costs, which has a maximum value of over a five year period.

³⁰⁹ At [26.1] of the Application.

Authorisation Guidelines, above n 224 at [68] to [71].

The parties' views

- 495. Cavalier has submitted that this transaction is unlikely to produce productive efficiency losses.³¹¹
- 496. Cavalier has pointed out that a substantial proportion of its staff have incentive-based remuneration schemes.³¹² Cavalier has stated that, post-merger, similar remuneration schemes would be extended to many of the additional staff that CWH would employ and that this would reduce the likelihood that the transaction would result in a loss of productive efficiency.³¹³
- 497. Cavalier has provided details about how these schemes work both for staff and for management.³¹⁴

[315

316

]

498. [

499. Cavalier also submitted that, over the last four years, its monitoring of productivity has improved.³¹⁸

]

500. [

 1^{319}

315 [

316 []

Cavalier submission, 19 June 2015.

318 Ibid.

³¹⁹ Ibid.

At [26.17] of the Application.

Interview with Cavalier, 13 November 2014. Cavalier submission, 11 March 2015 and 19 June 2015. 10 June 2015 Conference transcript.

Cavalier submission, 11 March letter 2015 10 June Conference transcript at pages [27 to 28]. Cavalier submission, 19 June 2015.

Cavalier submission, 19 June 2015.

Others' views

- 501. Professor Guthrie, on behalf of Godfrey Hirst, submitted that the incentive-based remuneration schemes outlined by Cavalier above cannot necessarily be relied upon to achieve productive efficiency gains. 320
- 502. For instance, Professor Guthrie has pointed to the 'ratchet effect' which can apply to incentive schemes. This suggests that a worker does not perform to his or her capacity because management, in response to high performance, will further revise targets upwards, making it harder for workers to earn bonuses in the future.

The Commission's view

- 503. While the Commission considers competition to be an important driver of productive efficiency, we also consider that the weight which should be given to competition as a factor is difficult to quantify. We note the efforts made by the domestic scouring sector to operate efficiently in recent years (including the incentive-based staff remuneration schemes detailed below) and consider that important drivers of this have not only been the competition between the two firms, but also the external pressures placed on both Cavalier and NZWSI by the declining wool clip and the possibility of increased greasy export to China. Irrespective of whether these two firms merge, we expect that these external pressures, and the consequent internal efficiency efforts, are likely to continue, and in fact intensify, over time. 321
- 504. CWH would only have four shareholders. These are Cavalier Bremworth, a subsidiary and major customer of Cavalier, Lempriere, ACC and Direct Capital. The latter two are experienced investors without significant interests elsewhere in the wool sector who wish to maximise their investment income and capital growth. This small number of overall shareholders is likely to have the ability and incentive to continue to drive productive efficiencies in CWH. The Commission considers any future shareholders would similarly have the incentive to continue to drive productive efficiencies.
- 505. During the course of this investigation, the Commission has obtained extensive information from Cavalier regarding the comprehensive coverage of incentive schemes, and detailed performance and environmental monitoring, as outlined above. We consider that this illustrates that productivity performance within this sector is rewarded to a relatively detailed level. However, the Commission acknowledges that, as pointed out by Professor Guthrie, these productivity monitoring and improvement mechanisms do not necessarily result in optimal productivity enhancements. However, the Commission considers that there would be little difference in the outcomes from such schemes with or without the merger.

Professor Graeme Guthrie report, 21 April 2015.

The Commission points to the experience of the scouring sector in Australia as evidence in this context, see the Competition Analysis section.

Cavalier submissions, 11 March 2015 and 19 June 2015.

Regarding the ratchet effect issues raised by Professor Guthrie, the Commission does not consider that any such impact would likely differ with and without the merger since the effect is not merger dependent.

- 506. The combination of these three factors leads the Commission to view that any losses in productive efficiency as a result of the merger would be likely to be relatively small and may, in fact, be negligible.
- 507. Nevertheless, there is the possibility that a firm's management, without the day-to-day pressures from a close competitor and the competitive benchmark against which the firm's management can be measured, may become less productively efficient. In its submission on behalf of Cavalier's application, NERA included an estimate of the potential productive efficiency detriments based on the approach used by the Commission in Decision 725. This approach involved applying a percentage factor of between 1% and 5% to the dollar value of pre-merger variable costs. The potential productivity loss using this approach was estimated by NERA to range from between a total of [] to [] over a five year period.
- 508. However, because of the continued and likely intensifying external pressures (reducing wool clip and greasy exports), and because of the ability for shareholders to monitor and reward productivity performance in this sector, we consider that any loss of productive efficiency is likely to be minimal. Therefore, for this transaction the Commission has used a lower range than we used in Decision 725. For this analysis we have used a range of between 0% and 1% of pre-merger variable costs.

Quantification of loss of productive efficiency

509. Based on the range which the Commission considers is appropriate, ie that the likely productivity efficiency losses would be between 0% and 1% of pre-merger variable costs, we have estimated that productive efficiency losses are likely to have a value of between zero to [] over a five year period.

Increased supply risk

- 510. The rationalisation of scouring services would decrease the number of plants to one in both geographic markets and therefore increase the risk of a plant outage causing significant losses.
- 511. This risk may be mitigated by two factors:
 - 511.1 post-acquisition, CWH's scouring plants would not be operating at full capacity and CWH would have comprehensive insurance to cover freight between islands in the case of a plant shutdown. Based on production forecasts, even with the rationalisation of scours, Cavalier has estimated that CWH would retain around [] spare capacity in the North Island and [] spare capacity in the South Island; and
 - 511.2 comprehensive risk management infrastructure and processes are in place at both plants.
- 512. Nevertheless, the Commission considered the extent to which plant closure post-acquisition should be taken into account in the detriment analysis. In assessing the likely magnitude of these risks and costs, the Commission considered the historical incidents of plant outages.
- 513. The Commission has found only one example of a scouring plant emergency during 1999, one scour line at Cavalier's Awatoto plant was shut down for a short period due to a small fire

- in a control cubicle. Cavalier previously submitted that any electrical failure at a time of high demand on one of their scouring plants would be repaired within 48 hours.
- 514. A further concern raised by Godfrey Hirst regarding supply risks related to the potential capacity constraints at peak times, typically during January and February. ³²⁴ Cavalier provided information which indicated that CWH would have sufficient capacity to deal with peak scouring demand. ³²⁵

The Commission's view

- 515. Based on historic industry experience there appears to be a relatively low level of supply risk. The ability to store greasy wool until the plant problem is resolved also limits the potential cost to the industry of an outage. The Commission considers that these factors mean that there would be only a small increase in risk arising from the consolidation of scouring activities into a single location per island. Because of the limited nature of the risk and the precautions already taken by Cavalier, the Commission view is that any likely detriment is likely to be de minimis.
- 516. Regarding supply risks at peak times, in light of the data provided by Cavalier, the Commission does not consider that any shortage of capacity during peak times would be materially different to that which would occur without the merger.

Loss of dynamic efficiency

- 517. Dynamic efficiency typically refers to improvements made by firms over the long term concerning product quality, product variety, and cost efficiency through innovations in processes, equipment or managerial practices. A loss of a competitor might cause a firm to invest fewer resources in such improvements. In the present context, a merger would create a monopoly scourer and might raise concerns that there might be a significant loss of dynamic efficiency.
- As is the case with the loss of productive efficiency, it is difficult to measure with any precision the cost to society of a lessening in dynamic efficiency attributed to a substantial lessening of competition in a market. Even if firms possess market power, they still have an incentive to innovate and achieve dynamic efficiency as doing so would lead to increased demand for their products and maximise profits. Consequently, a qualitative element is always a significant part of this assessment.
- 519. The Commission's view is that the long-term competitive threat of the scouring industry in Asia, particularly China, is likely to reduce the risks of substantial dynamic efficiency losses. CWH would be acutely aware of the experience of the scouring sector in Australia, which has all but disappeared because of greasy exports to China. Furthermore, while there is a risk that poor decision-making from CWH could lead the company to fail, this does not preclude other owners from taking over the assets and altering key business strategies if this provides an opportunity for profitable activity.

Godfrey Hirst submission, 21 April 2015.

Cavalier submission, 29 April 2015.

520. The Commission stated in the reasons for its decision on the Air NZ/Qantas matter: 326

Dynamic inefficiency arises when a business or industry is less innovative than it might be. Innovations bring benefits to consumers either through the introduction of improved new products that buyers value more highly ("product innovations"), or through the use of new, lower cost ways of producing existing products ("process innovations").

and

Monopolists in general have a reputation for being poor innovators. Although they have the resources to undertake innovative activity, and are well-placed to appropriate the gains from the introduction of a significant innovation (because of the absence of imitating rivals), the lack of any competitive spur to take risks and embrace new ideas has the opposite effect. The removal of competitive pressure lessens the incentive for companies to innovate in order to match or keep ahead of rivals.

and

A reduction in innovation may cause social welfare to suffer in two ways: buyers may be deprived of the benefit of product innovations; and the public as a whole would lose the benefit from the introduction of process innovations that save on inputs, measured by the additional outputs that could be produced by the saved inputs being used in alternative employments.

521. NERA has provided an estimate of potential dynamic efficiency losses based on the approach used in Decision 725 by the Commission. This approach assesses a loss of innovation by multiplying total sales by factors of 0.5% to 1.5% (this contrasts with the 0.5% to 1% range used by the Commission in the *Air NZ/Qantas* case). 327 It has assessed the NPV sum of the detriments from a loss of product innovation and process innovation for five years as falling within the range of [] to [].

Others' views

- 522. Godfrey Hirst suggested that the approach undertaken by NERA to estimate dynamic efficiency losses has too narrow a focus. 328 Godfrey Hirst and their expert Professor Neil Quigley submitted that the method of estimating such losses does not take sufficient account of the effect of close competition on more general decisions regarding investment and divestment decisions, such as plant location and scale, and that these decisions may be more important sources of dynamic efficiency. They further argued that having two players that operate with different business models, ie, in terms of different degrees of vertical integration, reduces the risks of any one business model being less efficient over time.
- 523. As a result, Professor Neil Quigley, on behalf of Godfrey Hirst, considers the dynamic efficiency loss estimates appear implausibly low and suggests that, in the extreme, poor decision-making from CWH could lead to the failure of the domestic wool scouring industry. He also states that it is inappropriate to assume that the interests of the shareholders in CWH to minimise costs would be sufficient to eliminate this risk. 329

³²⁹ Ibid.

Air New Zealand Limited and Qantas Airways Limited (Commerce Commission Decision 511, 23 October 2003).

Air New Zealand Limited and Qantas Airways Limited (Commerce Commission Decision 511, 23 October 2003).

Professor Quigley's submission, 3 December 2014.

- 524. In addition to Professor Quigley's views, Professor Guthrie has further reservations because of the existence of an option for Lempriere to increase their shareholding at a future date. 330 He argues that the presence of this option introduces asymmetries in shareholder objectives. In Professor Guthrie's view, this option provides Lempriere with an incentive to pursue high risk strategies to try and maximise the value of the firm. High risk strategies could include delaying routine maintenance or selling off assets that are not essential to day-to-day operations but may be of occasional use in certain circumstances. 331
- 525. This approach would enable them to gain from exercising this option if the strategies succeed. This is because they could use the option to acquire the additional shares at a price lower than true market value. Conversely, if the strategies fail, Lempriere's losses would be limited by the level of their initial shareholding in CWH as they would choose not to exercise the option.

The Commission's view

- 526. The Commission considers that there are a number of reasons why dynamic efficiency losses are likely to be limited. First, the shareholders of CWH would have a strong profit maximising incentive to maximise dynamic efficiencies.
- 527. Second, many innovations are the result of work by equipment manufacturers both in New Zealand and abroad. While the Commission accepts that the industry innovates in respect of process and product, these innovations are typically of the kind whereby the equipment provided by the manufacturer is improved by the scourer to suit local conditions and requirements. Moreover, most of the innovation tends to relate to improvements of existing processes, rather than radically new products and processes. Given the relatively mature state of the technologies involved in wool scouring, any such innovations are likely to be incremental in nature.
- 528. The Commission considers that while some innovation in the scouring industry has occurred as a result of competitive pressures within the domestic scouring market, major innovations have occurred outside this particular environment. This is as a result of improvements by equipment manufacturers, who no doubt wish to remain competitive in their manufacturing markets.³³²
- 529. As noted above, post-acquisition, CWH would have a strong incentive to utilise new ideas where it contributes to profit and helps ensure competitiveness with overseas scouring plants. This would mean in the best case scenario no loss of dynamic efficiency post-merger. However, accounting for the fact that there will be one less competitor in the scouring industry, we consider it appropriate to make allowance for a small degree of dynamic inefficiency.
- 530. Third, in relation to the potential for the Lempriere option to encourage Lempriere towards undertaking high risk strategies, it is the Commission's view that this would not have a

The CWH Shareholders' Agreement contains an option clause in favour of Lempriere . Under the option clause, ACC and Direct Capital grant to Lempriere the right to acquire all the shares they hold (27.5% in total) at any time by Lempriere giving written notice within certain timeframe/s and if certain share values are reached.

³³¹ Professor Graeme Guthrie report 21 April 2015.

At [288] of Decision 725.

material impact in practice. While there could theoretically be an effect, the strike price of this option is not fixed and depends on the performance of the firm in terms of its actual and expected earnings and profitability. In NERA's view this effectively eliminates any incentive for Lempriere to undertake such high risk strategies. The Commission agrees with NERA's viewpoint and considers that, although there may be some lag between the effect of these strategies and the revised strike price, in practice this would not have a material effect on any incentive Lempriere faces to engage in high risk strategies.

- 531. The Commission acknowledges the point raised by Professor Quigley that, in extreme cases, poor decision-making by CWH could lead to failure in the scouring sector and wool industry more widely.³³⁵ We accept that the risk of this would increase as a result of the merger because there would only be one business model instead of two rival models. However, the Commission considers that the risk of such decisions would still be sufficiently low so as to make this outcome unlikely.
- 532. Therefore, the Commission's view is that any dynamic efficiency losses the Acquisition is likely to give rise to would be relatively minor and in the range of 0% to 0.5% of sales.

Quantification of loss of dynamic efficiency

533. Using the range of 0% to 0.5% of total sales revenue as the likely loss in dynamic efficiency, the estimated potential detriment is between zero to [] over five years.

Loss of allocative efficiency

- 534. In general, when the price of a product increases because of a loss of competition (for example, as a result of a merger), demand for that product will fall as some consumers switch to alternative products. These alternatives may meet consumers' requirements in a less satisfactory way and/or are more costly to produce than the product they replace. Alternatively, consumers may simply make fewer purchases, losing the benefit that they otherwise would have obtained from a product. In effect the net result is that the country's resources are allocated less efficiently.
- 535. The size of the allocative efficiency loss depends to a large extent on the degree of price increase post-merger. ³³⁶ The higher the price increase, the larger the loss of allocative efficiency.
- 536. If cleared, the proposed transaction would create a single wool scouring company in New Zealand. This could give the merged firm power to sustain a significant non-temporary increase in the price of scouring wool.
- 537. However, the degree to which a single domestic scouring company can increase price might be constrained by potential entry or, more likely, by the competitive threat posed by merchants switching to increased exports of greasy wool.

Shareholders agreement, clauses 9.1 to 9.5 inclusive.

Statements from James Mellsop of NERA at 10 June 2015 Conference [pages 17-18, 23-24]. NERA submission, 29 April 2015.

Professor Quigley's submission, 3 December 2014.

³³⁶ It also depends on the elasticity of demand; that is, the sensitivity of buyers to changes in price.

538. Another consideration is the ability of a monopolist to price discriminate. If CWH was able to price discriminate on the basis of the end-user of scoured wool, this could make some buyers of scoured wool, or at least some scourments of wool, more vulnerable to price increases.

The parties' views

539. Cavalier has submitted that it considers that there are unlikely to be any significant allocative efficiency detriments³³⁷ Cavalier has expressed this view because the threat of greasy exports means that there are unlikely to be significant increases in scouring prices.³³⁸ These submissions are outlined above in the Competition Analysis section.

Other's views

540. Godfrey Hirst has submitted that allocative efficiency losses are likely to be substantial because CWH would be likely to raise prices substantially post-merger. Chapman Tripp and Professor Guthrie, both on behalf of Godfrey Hirst, have submitted that CWH would be able to increase prices by more than 15%, up to at least 20%. Their submissions state this is because the costs of entry are higher than were initially estimated by Cavalier and the Commission, and because the threat of increased greasy exports is not strong as has been claimed by Cavalier. These submissions are outlined above in the Competition Analysis section. Godfrey Hirst has also suggested that it could face price increases that are even higher in relation to wool that is scoured on its behalf. This is because it does not have the option of exporting greasy wool offshore for scouring and re-import back to New Zealand.

The Commission's view

- 541. As detailed in the Competition Analysis section, the Commission considers that the merger could substantially lessen competition in domestic scouring markets. As a consequence of the market power that CWH could obtain, we consider that there is a real chance that it could raise scouring prices post-merger by as much as 15% in relation to wool destined for export, by as much as 25% for wool to be used for Godfrey Hirst, and by as much as 10% for wool grease sold to domestic customers. With price increases of these levels, we consider that there is likely to be a negative demand response, leading to a loss of allocative efficiency.
- 542. We note that estimates relate to the upper end of ranges for maximum likely price increases. It is also possible that the constraints provided by greasy exports and the threat of Godfrey Hirst shifting its wool manufacturing business offshore, combined with cost reductions from the merger could alternatively lead to scouring prices remaining stable or even reducing postmerger.

Estimating allocative efficiency loss

543. To estimate the potential loss of allocative efficiency in the with acquisition scenario, the Commission must consider the likely price increase and determine the likely impact this

At [26.4] of the Application.

At [26.6] of the Application.

Godfrey Hirst submission, 23 June 2015.

³⁴⁰ Ibid. Professor Graeme Guthrie report 23 June 2015.

¹⁰ June 2015 Conference transcript.

- would have on the quantity of scouring services purchased in the various markets postmerger.
- 544. Based on the available evidence and our analysis of the competitive constraints that CWH would face post-merger (see Competition Analysis section), the Commission considers that the likely maximum price increases that CWH would be able to apply to scouring services post-merger would be up to 15% for wool destined for export. We consider CWH would be able to increase prices by 25% for purchases of wool relating to Godfrey Hirst.
- 545. To estimate the allocative efficiency loss that would arise from these potential price increases, we must assess the likely elasticity of demand for wool scouring in the various markets. There appear to be no studies to inform us as to the extent to which the quantity of scouring services demanded in New Zealand would change as scouring prices change.
- As in Decision 725, the Commission posits that in practice CWH would face stepped demand curves in the various markets which would affect the composition of allocative efficiency losses. For example, some exports of scoured wool to China could undoubtedly switch to greasy exports in the face of a relatively small price increase because this wool could easily be scoured in China. However, it may be that scouring prices for wool required by certain end users in other export markets who have a strong preference for clean New Zealand wool could increase significantly without greatly affecting the volumes sold. This could be more likely in export markets where there is no local scouring industry and re-exporting wool from China or other locations is more costly and problematic. 343
- 547. However, further precise specific detail regarding these aspects of the demand for scouring services in the relevant markets is not available. Therefore, the Commission has taken a more simplified approach and assumed a linear demand curve in the relevant markets.
- 548. In Decision 725 the Commission applied a range of potential elasticities of -0.05 to -1 to the estimated likely price increase. In this analysis the Commission proposes to use a narrower range of elasticities to estimate the potential allocative efficiency loss; that is, -0.5 to -1. In relation to wool destined for export, this narrower range of elasticities reflects that an increased proportion (over a third) of the wool currently scoured in New Zealand is destined for China, 344 and more generally that greasy wool exports are more of an option than they were in 2011.
- 549. In relation to wool scoured on behalf of Godfrey Hirst, the Commission proposes using the same, wider, range of elasticities used in Decision 725, ie, -0.05 to -1. This reflects the greater uncertainty regarding the likely demand response by Godfrey Hirst. For instance, scouring costs constitute a relatively small percentage of total wool input costs (around 8%). Therefore, a 25% increase in scouring costs may have only a small impact on Godfrey Hirst's use of wool, implying a relatively low elasticity, ie, -0.05.

Based on views put forward by merchants and the parties, the Commission considers that an immediate price increase of 15% is unlikely, and any actual price increases are likely to be smaller and incremental over time. However, we have used as immediate price increase of 15% as a conservative estimate.

Decision 725 at [224].

Beef + Lamb New Zealand, Wool export data July 2013 to June 2014.

See Attachment 6.

- 550. Conversely, Godfrey Hirst's use of wool has [] in recent years as the use of synthetic fibres in carpet manufacturing has increased. This suggests that the relevant elasticity of demand may be higher, ie, -1.
- 551. In modelling provided by NERA (on behalf of Cavalier) and amended by the Commission, this range of potential average elasticities has been applied to the range of likely maximum price increases to estimate likely allocative efficiency losses. These estimates also incorporate price-cost margins at current prices to account for the exploitation of any existing market power.³⁴⁷
- 552. In addition to allocative efficiency losses for scouring price increases, NERA provided an estimate of the potential allocative efficiency losses for small wool grease customers should they face a price increase post-acquisition price increase of 10% and have an elasticity of demand of -0.5.³⁴⁸ The Commission accepts this estimate, which is [] per year which corresponds to a net present value over five years of [].³⁴⁹
- 553. The overall range of total potential allocative efficiency losses over a five year period is between \$2.19 million to \$15.03 million depending on the size of the price increase and the elasticity of demand. For the purposes of this analysis, the relevant figure is the estimate at the upper end of the range of likely estimates, ie \$15.03 million.
- 554. The total maximum allocative efficiency loss is broken into the following components in the Table below.

Table 5: Estimated allocative efficiency losses by category (NPV over 5 years)

Allocative efficient detriment	NPV, S	5 years
15% price increase for scouring of wool for export	[]
25% price increase for scouring of wool for Godfrey Hirst	[]
10% price increase for wool grease to small customers	[]
Total	\$15.03 million	

See paragraph 56.

Estimated pre-merger price-cost margins are approximately [] in the North Island and approximately [] in the South Island, based on estimated variable costs as a proxy for marginal costs. High margins are typically a sign of relatively inelastic demand and can indicate the exploitation of existing market power. However, to the extent that market power has already been exploited it may be that any further price increases may face relatively elastic demand. Consequently, these estimates use a range of elasticities.

NERA submission, 9 March 2015.

³⁴⁹ Ibid.

Wealth transfers to and from non-New Zealanders from price increases

- 555. If the proposed transaction allows CWH to exercise market power by raising prices in the factual it would, in addition to the associated allocative efficiency loss, result in a transfer of wealth from its customers to CWH. Where one group gains at the expense of another in this manner, the transfer of wealth is not generally included in the Commission's analysis of benefits and detriments. This is because there is typically no net impact to New Zealand from such a transfer.³⁵⁰
- 556. This applies even if such transfers comprise of "functionless monopoly rents". Functionless monopoly rents are those returns which are over and above those needed to incentivise efficient investment. They may arise from the exploitation of market power. These can be distinguished from "functional" returns to capital that are necessary to incentivise efficient investment.
- 557. However, an exception to the approach of ignoring such transfers is if one or more groups are non-New Zealanders. The Authorisation Guidelines state: 352

Wealth transfers may become relevant where the transfer is between New Zealanders and non-New Zealanders. This is because the public benefit test focuses on benefits to New Zealanders. As a result, transfers of wealth from non-New Zealanders to New Zealanders may be a public benefit. Similarly, transfers of wealth in the opposite direction may be a public detriment.

However, in addition to considering the direct effects of wealth transfers, we also consider any effects on non-New Zealanders that may ultimately feedback to impact New Zealanders. For example, if a transaction would lead to a New Zealand firm charging higher prices to tourists, that would result in a transfer of wealth from those tourists to the New Zealand firm resulting in a public benefit. However, equally, those higher prices could lead to fewer tourists coming to New Zealand, which in the longer term could negatively affect New Zealanders.

- 558. As made clear by the *Air New Zealand/Qantas*³⁵³ decision, not only does the nationality of those who receive the wealth transfer as a result of their exercise of market power matter but so might the nationality of those who incur the price increase (in the case of *Air New Zealand/Qantas*, the foreign tourists). The implications of this in the case of wool scouring is that the nationality of both of the owners of CWH and of those purchasing wool scouring services (wool merchants) and/or those in related upstream or downstream markets (carpet manufacturers and wool growers) may be considered when determining how the wealth transfer is to be treated in the benefits and detriments analysis.
- This is not to say that all returns that non-New Zealanders receive from investments in New Zealand should not necessarily be considered detrimental transfers of wealth to foreigners. New Zealand benefits to a large degree from the inflow of foreign capital.
- 560. However, the Commission's view is that any exploitation of market power by CWH to increase scouring prices above current levels, arising from a lessening of competition because of the transaction, would be likely to generate functionless monopoly rents. This is because,

This is distinct from allocative efficiency impacts described above, which relate to the lost consumer and producer surpluses arising from lower quantities of output bought and sold in the market.

This is outlined in *Telecom Corp. of New Zealand Ltd v Commerce Commission* (1991) 4 TCLR 473, 531; 3 NZBLC 102,340, 102,386.

Authorisation Guidelines above n 224 at [54] and [55].

Air New Zealand and Qantas Airways Limited v Commerce Commission (2004) 11 TCLR 347.

absent any evidence that the owners of the current scouring firms are likely to exit, current prices appear sufficient to incentivise investment into the market. Therefore, any increase in prices, particularly when coupled with a reduction in costs, would suggest that shareholders would be deriving economic rents. These functionless monopoly rents would consist only of that portion of CWH's returns that flow from an increase in prices above competitive levels.

- 561. This means that the Commission considers that any incremental transfer of wealth from New Zealanders (eg, New Zealand wool merchants, carpet manufacturers and wool growers) to the non-New Zealand shareholders of CWH that arises from an increase in scouring prices would constitute a detriment of the transaction.
- 562. In contrast, whether an incremental transfer to the New Zealand shareholders of CWH from non-New Zealanders (that is, foreign-owned wool merchants, overseas wool users and wool growers) constitutes a benefit to New Zealand depends on whether such a transfer would generate negative feedback effects. If there were no negative feedback effects, such a transfer would be a public benefit to New Zealand. However, it may be appropriate to treat such an impact as neutral if it were likely to generate negative feedback effects. This is because these feedback effects would offset the gain to New Zealand shareholders of CWH.
- 563. To determine the nature (benefit or detriment) of any wealth transfers, it is first necessary to determine the residency status of those who would receive the transfers, ie, CWH shareholders, as well as those who may incur the burden of any price increase. Possible feedback effects are next considered.
- 564. Should that step suggest that non-New Zealanders should be treated differently from New Zealanders in the consideration of wealth transfers, then a next step is to assess the economic incidence of a price increase, ie, determine who bears the ultimate financial burden of a price increase. A key element of this assessment is determining whether the immediate buyers of scouring services (merchants) would incur the full cost of a price increase, or whether, and to what extent, these merchants are able to pass this cost on to other parties. If such pass-through is possible, the residency of those parties must then be considered (in this case, the residency of the owners of sheep farms).
- 565. A further step is to consider the likely magnitude of any wealth transfers to or from non-New Zealanders as a result of a price rise.

Residency status of relevant groups

- In determining benefits and detriments to the public of New Zealand, New Zealanders are 566. considered to be those who are domiciled in New Zealand. 354
- On this basis, post-acquisition 55% of the shareholding of CWH would be held by Cavalier 567. Bremworth, ACC and Direct Capital. The Commission understands that these are New Zealand resident companies with New Zealand resident shareholders and therefore has treated any increase in returns to these parties as a transfer to New Zealanders. And as discussed above, as a consequence of the Acquisition, 45% of CWH would be transferred to Lempriere.

Authorisation Guidelines, above n 224 at footnote 44 of those Guidelines.

- Lempriere is an Australian company which itself has some degree of ultimate ownership located in China.
- 568. The Commission understands that around 80% of scouring purchases are made by merchants who themselves are foreign-owned. As well as NZWSI, which is owned by Lempriere, these merchants include Segard Masurel, Bloch & Behrens, J S Brooksbank, H Dawson, Fuhrmann, Curtis Wool Direct, Standard Wool, and others.
- 569. Although the Commission has not obtained detailed ownership statistics for sheep farms, it understands that around 1% to 2% of farms in New Zealand are foreign owned. 356
- 570. The Commission has assumed that all offshore buyers of New Zealand's wool exports are non-New Zealanders. In addition, there are three main domestic buyers of clean wool, consisting of carpet manufacturers Cavalier Bremworth and Godfrey Hirst, and yarn spinner, New Zealand Yarns. The Commission understands that both Cavalier Bremworth and New Zealand yarns are New Zealand-owned while Godfrey Hirst is Australian-owned.

Economic incidence of price increases

- 571. Any price increase by CWH would in the first instance be incurred by the buyers of scouring services, ie, merchants. However, the Commission considers that, over time, a substantial proportion of a price increase is likely to effectively be passed back upstream to wool growers in the form of lower farm-gate prices. The rationale for this position is outlined in the Competition Analysis section.³⁵⁷
- 572. In practice it is likely that at least some portion of scouring price increases would either be borne by (at least some) merchants in the form of lower profits or possibly passed onto some downstream wool users, particularly domestic wool users (see Competition Analysis section).
- 573. Although it is our view that, at least over time, the majority of any scouring price increases would be passed back upstream to growers, the Commission has not been able to estimate with precision the likely rate of this pass-through. However, it is our view that the rate of pass-through does not have a material impact on overall wealth transfers. This is because the Commission considers transfers from merchants and farmers as detrimental, regardless of whether these businesses are domestically-owned or foreign-owned.
- 574. While increased prices to either foreign-owned merchants or foreign-owned farmers would transfer wealth from foreigners to the New Zealand shareholders of CWH, this transfer could generate negative feedback effects. In particular, reducing the return to these foreign owners of New Zealand-located businesses reduces the incentive for these owners to maintain their investment in New Zealand. This could ultimately lead to reduced inbound investment and a loss of the benefits that flow from such investment, including knowledge and technology

Cavalier submission, 22 December 2014.

Telephone call with Overseas Investment Office (OIO), 24 March 2015. The OIO notes that because of various factors it is difficult to determine exact figures for foreign land ownership.

The Commission also came to this position in Decision 725 at [233].

The Commission's best estimate regarding the likely rate of average pass-through over time across all merchants that export wool is around 90%.

- transfers, improved links and potentially access to overseas markets, and a higher cost (and/or lower quantity) of capital.
- 575. Therefore, to allow for these potential negative feedback effects, the Commission's position is:
 - 575.1 to treat all transfers from merchants and farmers that flow to the New Zealand shareholders of CWH as neutral. This is because the negative impacts to New Zealand arising from reduced returns for merchants and farmers, irrespective of ownership, are offset by the gains to the New Zealand shareholders of CWH; and
 - 575.2 to treat all transfers from merchants and farmers that flow to the foreign shareholders of CWH as detriments. This is because the negative impacts to New Zealand arising from reduced returns for merchants and farmers, irrespective of ownership, are not offset by the gains to the foreign shareholders of CWH.
- 576. Essentially, our approach in this case is to treat all domestically-resident parties affected by scouring price increases the same, regardless of the residency of these parties' ultimate ownership.

Magnitude of wealth transfers

- 577. The potential size of the total transfer to CWH has been estimated for different price increases (5% to 15% for wool destined for export and 5% to 25% for wool destined for Godfrey Hirst) and for different price elasticities (-0.5 to -1 for wool destined for export and -0.05 to -1 for wool destined for Godfrey Hirst). The estimated total transfer ranges from \$1.8 million to \$5.6 million per year. The present value of these transfers over a five year period ranges from \$7.7 million to \$23.5 million.
- 578. Because these transfer estimates are gross pre-tax figures, the Commission has scaled down these figures by an assumed effective marginal tax rate on foreign shareholders of 28%. This accounts for the fact that it is only the after-tax portion of these amounts that may be transferred to or from non-New Zealanders.

Components of transfers

- 579. This net wealth transfer received by CWH can be divided up into eight components, as indicated in Figures 3 and 4 below. Segment A represents the transfer that arises from the approximately 20% of purchases that are made by New Zealand-owned merchants to the New Zealand shareholders of CWH (Cavalier Bremworth, ACC and Direct Capital). This does not have impact on the net public benefit to New Zealand because it is a 'neutral' transfer between New Zealanders. Segment B reflects the transfer from these same New Zealand merchants to the foreign shareholders of CWH, ie, Lempriere. This is a detrimental wealth transfer from New Zealanders to foreigners.
- 580. Segment C represents a transfer to New Zealand shareholders of CWH from foreign-owned merchants. The Commission considers that this transfer should be treated as neutral. As

These estimates are based on a given level of pre-existing market power.

This is based on the corporate tax rate.

- outlined above, this is because increased prices incurred by domestic firms that are foreign owned, whilst consisting of a transfer of wealth from foreigners to New Zealand, could generate negative feedback effects that are detrimental to New Zealand. 361
- 581. Segment D represents a transfer from foreign-owned merchants to foreign shareholders of CWH. The Commission's view is that this should be treated as a detriment. As outlined above, the Commission's view is that the reduction in returns to local merchants that are foreign-owned could have negative feedback effects. This detrimental impact to New Zealand is not offset by the gain to foreign shareholders of CWH.
- 582. Segment E represent the transfer from the approximately 2% of farms that are foreign owned to the New Zealand shareholders of CWH. The Commission considers that these transfers should be treated as neutral. The Commission's view is that the reduction in returns to farms that are foreign-owned could have negative feedback effects. However, this detrimental impact to New Zealand is offset by the gain to New Zealand shareholders of CWH.
- 583. Segment F represents a transfer from foreign-owned farms to the foreign shareholders of CWH. The Commission considers that these transfers should be treated as a detriment. The Commission's view is that the reduction in returns to farms that are foreign-owned could have negative feedback effects. This detrimental impact to New Zealand is not offset by the gain to foreign shareholders of CWH.
- Segment G represents transfers from New Zealand farmers to the New Zealand shareholders. This does not impact on the net public benefit because it is a neutral transfer from one group of New Zealanders to another. Segment H is a transfer from New Zealand farmers to the foreign shareholders of CWH, and therefore constitutes a detriment.
- 585. Together, segments A, B, C and D represent the total transfer from merchants to CWH. Segments E, F, G and H represent the total transfer from growers to CWH. Total wealth transfer detriments are represented by segments B, D, F and H, which are returns to the foreign shareholders of CWH. Total neutral transfers are represented by segments A, C, E and G, which are returns to the New Zealand shareholders of CWH.

_

An example of this is given in the *Authorisation Guidelines*, above n 224 at [55]. A transaction that led to higher prices to tourists may generate beneficial wealth transfers to New Zealanders. However, higher prices may also lead to fewer tourists visiting New Zealand, which could be detrimental.

Figure 3

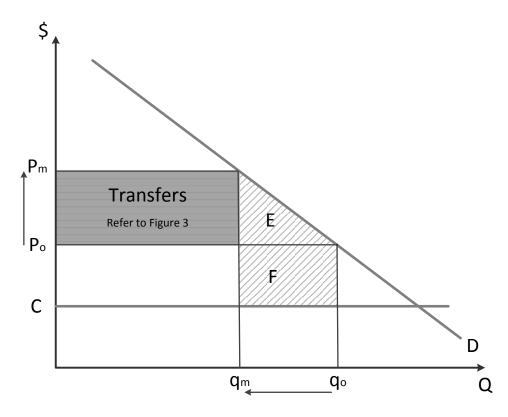
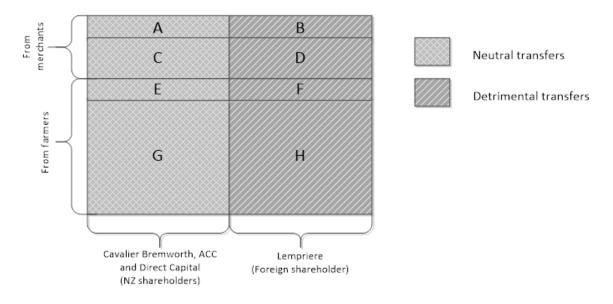


Figure 4



586. In summary, all transfers from merchants and farmers (whether domestically- or foreignowned) to the New Zealand shareholders of CWH are treated as neutral; all transfers from merchants or farmers (whether domestically- or foreign-owned) to the foreign shareholders of CWH are treated as detriments.

587. Based on these ownership splits, and the range of elasticities considered likely, the Commission calculates that the maximum net wealth transfer to non-New Zealanders ranges from \$0.60 million to \$1.80 million per year. The corresponding present value of the estimated detriment over a five year period ranges from \$2.49 million to \$7.52 million.

Balancing of benefits and detriments

- 588. This application involves a balancing of the public benefits and detriments which will, or will be likely to result, from the Acquisition. Only when there is such a benefit can the Commission be satisfied that the Acquisition should be permitted and that it should grant an authorisation for the Acquisition.
- 589. Tables 6 and 7 summarise the Commission's preliminary quantitative assessment of the detriments and benefits arising from the Acquisition.

Table 6: Summary of detriments

Category	Evaluation		5-year NPV	
Allocative efficiency	\$0.53 million to \$3.60 million per year		\$2.19 - \$15	5.03 million
Productive efficiency	[]	[]
Dynamic efficiency	[]	[]
Net wealth transfers	\$0.60 million to \$1.80 million per year		\$2.49 - \$7	.52 million
Total of quantified detriments			\$6.84 – 23.	98 million*

^{*} The maximum estimated allocative efficiency detriment arises from an elasticity of -1.0 whereas the maximum wealth transfer detriment arises from an elasticity of -0.5. The opposite is true for minimum estimates. Therefore maximum and minimum total quantified detriments sums to different values than the maximum and minimum of individual detriment ranges.

Table 7: Summary of benefits

Category	Evaluation		5-yea	ar NPV
Reduction in Production and	On-going benefits		[]
Administration Costs				
Sale of land and plant	One-off benefit		[]
Capital expenditure buildings	One-off cost		[]
Capital expenditure on plant	[]	[]
One-off Rationalisation Costs	One-o	ff cost	[]
Cartage to North Island	[]	[]
Total of quantified benefits			\$28.49 - \$30	0.68 million*

^{*} Figures have been rounded to one decimal place after the calculations have been made and therefore all columns may not sum.

590. The Commission has also considered the likely magnitude of the benefits and detriments over a longer timeframe to gauge the sensitivity of the findings to the period considered. The results of this are included in Table 8 below.

Table 8: Estimated net impact (5-year NPV)

	Overall net impact		
Time frame	High detriments / low benefits	Low detriments / high benefits	
5 years	\$4.51 million	\$23.85 million	
10 years	\$2.56 million	\$31.89 million	

591. Under the various scenarios, including the 'worst case' scenario based on the most conservative likely assumptions (ie, taking into account the greatest efficiency detriments), the estimated net impact of the transaction is positive (see Table 8).

Qualitative assessment

592. As the Courts have advised, a purely quantitative assessment is not sufficient. The Commission acknowledges that quantification is only one tool to be used in its judgements in such a case. A judgement (also referred to as a qualitative assessment) is required as to whether the Commission is satisfied on the evidence before it that the public benefits outweigh the detriments such that an authorisation should be granted. 363

³⁶² Godfrey Hirst NZ Ltd v Commerce Commission (2011) 9 NZBLC 103,396 at [115].

Godfrey Hirst NZ Ltd v Commerce Commission (2011) 9 NZBLC 103,396 at [115] and Ravensdown Corporation Ltd v Commerce Commission HC Wellington, AP 168/96, 9 December 1996 at 61 where the Court noted that "...it was

- 593. As set out above, we are satisfied that the proposed Acquisition is likely to have the effect of substantially lessening competition. This is on the basis that we consider that:
 - 593.1 NZWSI's commission scouring business currently constrains Cavalier in respect of wool scouring;
 - 593.2 post-merger, CWH would be able to increase prices by up to 20% before the threat of entry would be likely to provide a competitive constraint;
 - 593.3 while greasy exports would provide some constraint post-merger on prices, we consider that the maximum likely price increase could increase by up to 15% for wool destined for export or 25% for wool destined for Godfrey Hirst.
- 594. Quantifying whether the benefits of the proposed Acquisition outweigh the detriments is not intuitively an easy task. In this case we have not identified any inherently unquantifiable benefits or detriments that must be considered as part of the analysis. However, the necessary balancing of benefits and detriments has also informed by the Commission's qualitative judgements. In this case our qualitative assessment accords with our quantitative analysis (which has been discussed fully above), for the following reasons.
 - 594.1 The wool scouring industry is not particularly dynamic in New Zealand. The wool scouring industry has for some time been characterised by rationalisation in the face of a declining wool clip and increasing greasy wool exports to China. Many merchants expressed a view that continued rationalisation in the sector is inevitable.
 - 594.2 The merged entity would increase its prices significantly above competitive levels, causing allocative efficiency losses. However, the declining wool clip will cause the merged entity to lose scale, and there is potential for merchants to increase their greasy wool exports. These will place some limit on the ability of the merged firm to increase prices in the long term, and therefore will limit the maximum potential allocative efficiency losses.
 - 594.3 While the merged entity will face less pressure to maintain its productive efficiency, the external pressures of the declining wool clip and greasy wool exports will also place pressure on the merged entity to maintain its internal efficiency efforts. CWH's shareholders will also have the incentive to continue to drive productive efficiencies.
 - 594.4 The declining wool clip and potential for further increases in greasy wool exports will ensure there remain some incentives on the merged entity to innovate and maintain its dynamic efficiency.
 - 594.5 Against this, there are efficiency benefits arising from the proposed industry rationalisation. These include:
 - 594.5.1 the benefits in the costs of production brought about by rationalisation; and

legitimate for the Commissioners to stand back and notice that Ravensdown would be largely free from competitive restraint in the South Island markets and bring that consideration to account as part of the balancing exercise".

- 594.5.2 the NZWSI sites at Whakatu and Kaputone, and Cavalier's Clive site would be surplus to scouring requirements and would be sold to provide additional returns.
- 595. The result of this qualitative assessment of the likely benefits and detriments leads the Commission to the preliminary view that the estimated quantitative impacts are consistent with a qualitative assessment. Therefore, we consider that it is reasonable to conclude that the Acquisition would generate an overall benefit of the magnitude estimated by our quantitative assessment.

The Commission must be satisfied

- As set out above, the Commission may authorise the application under section 67(3)(b) of the Act if the Commission is satisfied that the Acquisition will result, or will be likely to result, in such a benefit to the public that it should be permitted.
- 597. In this case, as can be seen from Table 8 above, the benefits outweigh the detriments in the five year timeframe by between \$4.51 million (using high detriment assumptions) and \$23.85 million (using low detriment assumptions) in an industry with annual turnover in the vicinity of \$60 million to \$80 million.
- 598. In weighing the benefits and detriments, we have considered the quality of the evidence and tested the assumptions that underpin the quantitative analysis.
- 599. We have allowed for uncertainties in the quantification exercise, such as by including the upper points in the likely ranges for allocative inefficiencies and net wealth transfers. We have also allowed for concerns over the quality of the evidence before the Commission. 364
- 600. As Justice Mallon noted in *Godfrey Hirst* the size of the margin between the net public benefits and the detriments may not matter, providing allowance has been made for uncertainties in the analysis:³⁶⁵

The size of the margin between the net public benefits and the detriments may not matter, providing allowance has been made for uncertainties in the analysis. For example, the uncertainties may have led the Commission to take an upper point in a range for an efficiency loss and to have carried that point through to the balancing of benefits and detriments. If so, it would be wrong to then effectively double count this uncertainty in the balancing exercise. Or, as a further example, the quality of the information relied on may be such that the Commission is satisfied with the robustness of the analysis. Where, however, the net public benefits and detriments are finely balanced it will be particularly important for the Commission to set out its reasons for being satisfied that these are "such" benefits to the public that the proposed acquisition should be permitted.

³⁶⁵ Ibid at [116].

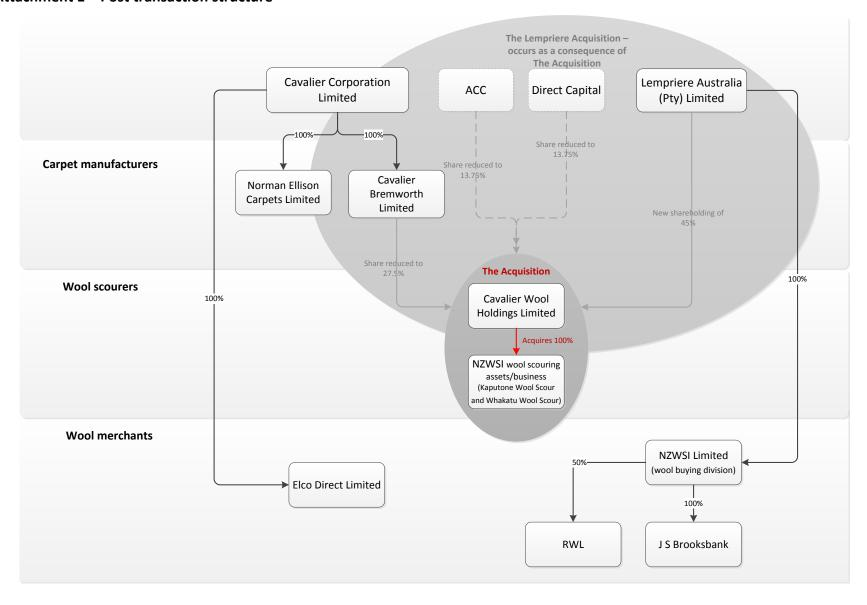
³⁶⁴ Godfrey Hirst NZ Ltd v Commerce Commission (2011) 9 NZBLC 103,396 at [327].

- 601. In *Godfrey Hirst* the court was satisfied that "such a benefit" was present where the benefits outweighed the detriments by \$3.6 million in net present value terms over five years.
- 602. We consider that using high detriment assumptions the public benefits are likely to outweigh the detriments and we are therefore satisfied that our analysis establishes that there is such a benefit to the public that the proposed Acquisition should be authorised.

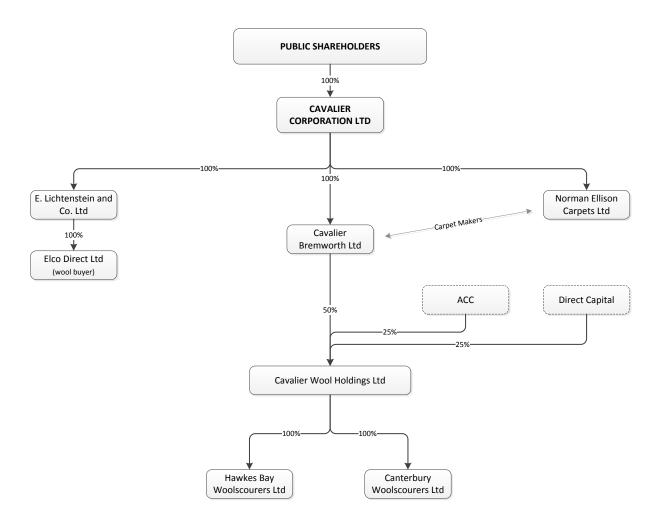
Second Draft Determination

- 604. The Commission's preliminary view is that it is not satisfied that the Acquisition will not have, or would not be likely to have the effect of substantially lessening competition in markets for the supply of wool scouring services, or the small domestic customer wool grease market.
- 605. The Commission's preliminary view is that it is satisfied that the Acquisition will result, or will be likely to result, in such a benefit to the public that it should be permitted.
- 606. Following the Commission's consideration of submissions on this Second Draft Determination, if its preliminary views are confirmed, the Commission would grant an authorisation of the Acquisition under section 67(3)(b) of the Commerce Act.

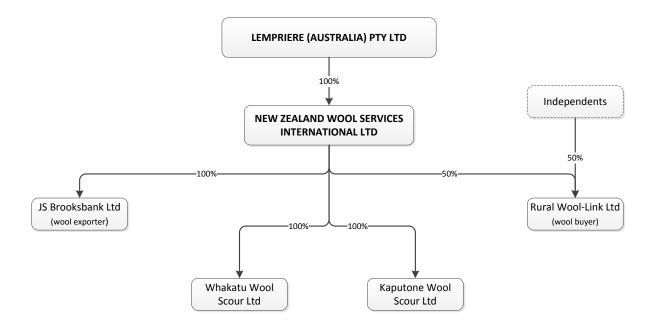
Attachment 1 - Post transaction structure



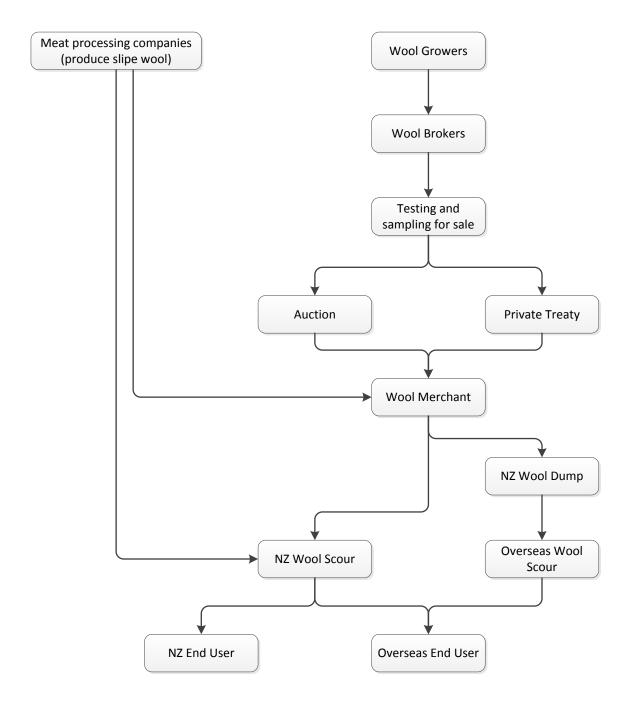
Attachment 2 – Ownership and subsidiaries of Cavalier



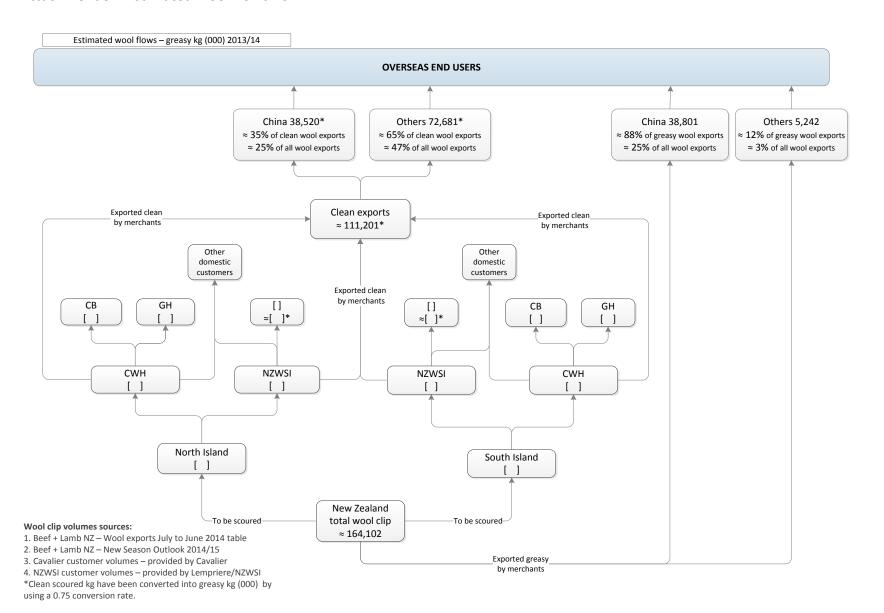
Attachment 3 – Ownership and subsidiaries of NZWSI



Attachment 4 – Functional levels in the movement of wool



Attachment 5 - Estimated wool flows 2014



Attachment 6 – Supply of greasy wool by growers

- 1. Wool supply is a function of the size of New Zealand's sheep flock. In turn, flock size is influenced not only by wool prices but also by sheep meat prices and the prices of production obtainable from alternative use of farm land such as beef, dairying or forestry.
 - 2. In Decision 725 the Commission noted that wool provides about 18% of farmers' sheep alone revenue. This remains consistent with Beef + Lamb New Zealand's Sheep and Beef Farm Revenue and Expenditure calculations. This suggests that farmers make their sheep stocking decisions on parameters other than just their returns from wool sales.
 - 3. Further, it is unlikely that farmers' sheep stocking decisions would be materially affected by an increase in wool scouring prices of up to 15%. Wool scouring services account for only about 8% of the current value of wool. It is, therefore, unlikely that a 15% change in the price of wool scouring services by itself would have a significant influence on the total amount of wool available for sale at the farm gate, even if depressed farm gate prices.
 - 4. A 15% increase in scouring prices would be relatively small in comparison to farm-gate prices for greasy wool. 368 Such an increase, if passed-through, would represent a \$0.05 per kilogram reduction in farm-gate prices. In comparison farm-gate prices for greasy wool typically range from around \$3 per kilogram for strong wool and up to \$10 per kilogram for fine wool. 369 Therefore, a \$0.05 change in scouring prices could affect prices for strong wool at the farm-gate by less than 2% and is unlikely to elicit a substantial supply response.
 - 5. To put this in perspective, farm-gate prices are largely determined under an auction system and are often prone to relatively large fluctuations, whether because of changes in global demand and supply conditions or changes in exchange rates. For example, average annual auction prices for strong wool fell by almost 25% from \$4.21/kg at June 2012 to \$3.17/kg at June 2013. These prices are estimated to then have increased by over 20% to \$3.84/kg over the following 12 months to June 2014.
 - 6. There is little evidence that there is likely to be a substantial supply response from growers in relation to a \$0.05/kg price reduction. Some growers may reduce the level of shearing they undertake if farm-gate prices fall too low to compensate them for shearing costs, but at prices above this level, shearing activity is likely to be unaffected. A change of this magnitude therefore is unlikely to be the determining factor in whether a significant proportion of growers reduce their shearing activity.

Ministry of Agriculture and Forestry, Farm Monitoring Report 2010.

Beef + Lamb New Zealand, New Season Outlook 2014/15.

The Commission has not considered the impact of price increases larger than 15% because at this level the threat of greater greasy exports is likely to limit pricing.

Beef + Lamb New Zealand Economic Service, Mid-Season Update 2013-14.

Beef + Lamb New Zealand Economic Service, Mid-Season Update 2013-14.

- 7. Additionally, while some sheep farms are able to convert to other forms of farming such as dairy, many are not suitable for conversion because of the hilly terrain upon which many sheep farms are located. More sheep farms may be able to be converted to forestry, but given the long-term pay-off periods required for forestry investments, the Commission considers that a change in farm-gate prices of \$0.05 per kilogram is unlikely to be a deciding factor in such decisions.
- 8. The Commission also understands that, as is common across many agricultural commodity markets, farm-gate wool prices closely follow clean wool prices in downstream export markets.³⁷¹ This means that changes in prices in export market markets are typically passed back up the supply chain by merchants to wool growers.
- 9. The result of the relatively inelastic supply of greasy wool at the farm gate over the likely range of price increases combined with the reduction in the amount merchants would be willing to bid for a large share of greasy wool at the farm-gate means that the Commission considers that the majority of a scouring price increase would ultimately be passed through to growers. The Commission also considers that farmers are unlikely to further pass on any losses they make to other parties, eg, suppliers of farming inputs, to any significant extent.

371 []